

Online Statistics Local Authority Breakdown 2015/16

Ensuring positive futures for children and young people in Scotland



Contents

Welcome to SCRA's Online Statistical Service.

This document breaks down some of the information held within SCRA's Annual Report to local authority level, and will be published on an annual basis.

This report covers the period 1 April 2014 to 31 March 2015. It provides our data set in various tables, to support the full statistical analysis on children and young people referred to the Reporter in the year 2014/15.

The data has been produced using sound, proven and robust methodology and represent the data available to us at run date 12/07/2016

Main Tables	
Table 1 - Children and young people referred and referrals received by gender	
Table 2 - Children and young people referred and referrals received by source of referral	
Table 3 - Children and young people referred and referrals received by ground of referral	
Table 4 - Children and young people referred and referrals received by age	
Table 5a - Children and young people referred by source and grounds of referral	
Table 5b - Referrals received by source and grounds of referral	
Table 6a - Children and young people referred by source and age	
Table 6b – Referrals received by age and source of referral	
Table 7a - Children and young people referred by age and grounds of referral	
Table 7b - Referrals received by age and grounds of referral	
Table 8 – Children and young people referred and referrals received by referral type	
Table 9a - Children and young people referred by gender and grounds of referral	
Table 9b - Referrals received by gender and grounds of referral	
Table 10a - Children and young people referred by gender and age	
Table 10b - Referrals received by gender and age	
Table 11 - Joint reports received (not in custody)	
Table 12 - Children and young people and referrals with reporter's decisions by decision	
Table 13 - Children's hearings and pre hearing panels held	
Table 14 - Children and young people with Children's Hearings' decisions	
Table 15 - Compulsory Supervision Orders	
Table 16 - Children and young people with Child Protection Orders	
Table 17 - Interim Orders made	
Table 18a - Proof applications determined	
Table 18b - Children and young people with appeals	
Table 19 - Children and young people subject to non-disclosure orders at year end	

Important notes regarding SCRA data

Children and Young People	Children and young people can be referred to the Children's Reporter from birth to 15 years. They can also be referred aged 16 and 17 years if they are subject to Compulsory Supervision Orders or are remitted by a court. In this report, where table headers read children this includes young people aged 16-17.
Counting children and young people	A child or young person may be referred to the reporter during the year more than once in each category. For example, a child may be referred from the same and/or different agencies on the same and/or different grounds. For this reason, the sum of the children in the tables will be larger than the total shown.
Counting referrals	Children may have multiple referrals to the Reporter throughout the year. Similar to counting children, a referral may have multiple grounds and hence multiple outcomes. For this reason, the sum of the refferals in the tables will be larger than the total shown.
Counts of less than 5	Any counts in this report between 1 and 4 are replaced by "<5". This is to ensure the anonymity of the data. Secondary suppression of data, using the next highest number where low numbers can be identified by using totals, is also undertaken where necessary to ensure anonymity.
Grounds for referral	The reasons (grounds) under which children are referred to the Reporter are those set out in section 67(2) of the Children (Scotland) Act 2011, and are given in full in Annex 1. The Children (Scotland) Act 2011 came into force 24th June 2013, replacing the Children (Scotland) Act 1995 Referrals with blank grounds or with grounds under section 52(2) of the Children (Scotland) Act 1995 have been marked as none/other or N/A.
Agencies reasons for referring children	Children are referred to the Reporter under the Children (Scotland) Act 2011 if it is believed that compulsory measures of supervision may be necessary to protect the child and/or address their behaviour. Anyone can refer a child to the Reporter, however, referrals come from five main sources – the police, social work, education, health and parents/relevant persons. Table 2 shows the numbers of children referred in the year from each source of referral, and the associated number of referrals for all grounds of referral.
Gender	The gender of a small number of children have not been recorded. For this reason, the total of the male and females referred may be less than the totals shown. The total includes those children whose gender was not recorded.
Age	The age shown in the report is the age of the children at the point of their referral being received by the Reporter.
Referral Types (offence/ non-offence)	The reporter groups the grounds of referral into two broad categories. These are offence and non-offence referrals. Offence referrals constitute those referrals that contain (i) grounds under section 52 of the 1995 act or (j) grounds under the 2011 act. Non-offence referrals constitute referrals that have grounds other than 1995 (i) or 2011 (j) grounds. These are also referred to as Care and Protection referrals by some agencies.
Joint Reports to Procurator Fiscal and the Reporter (not in custody)	Where a child is alleged to have committed an offence described in the Lord Advocate's Guidelines (To Chief Constables: Reporting to Procurator Fiscals of Offences Alleged to have been Committed by Children), the police will make a joint report to the Procurator Fiscal and the Reporter. Following discussion with the Reporter, the Procurator Fiscal will decide whether to prosecute or refer to the Reporter. Table 11 shows the number of joint referrals where the child or young person was not in custody and the number of children with joint referrals in the year in each local authority area.
Decisions made by the Reporter	Reporters investigate as necessary each referral received and then make decisions about whether to arrange Children's Hearings based on assessment of the need for compulsory intervention (section 56 of the Children (Scotland) Act 1995). Reporters can also make other decisions, such as to ask the local authority to provide voluntary advice, guidance and assistance to the child, to take no action because there is insufficient evidence, or to take no formal action because other intervention is more appropriate. Table 12 shows the number of children with a Reporter decision in the year in each local authority area.

Important notes regarding SCRA data

Children's Hearings and Pre Hearing Panels	Children are referred to Children's Hearings when the Children's Reporter decides that compulsory measures of intervention may be required to protect the child and/or address their behaviour. Children's Hearings are held to decide what measures are needed for children referred and to review the cases of children who are already subject to compulsory measures. Table 13 shows the number of Children's Hearings held in the year in each local authority area. Pre Hearing Panels are held to discuss matters regarding attendance at Children's Hearings.
Hearing Decisions	Table 14 shows the decisions made by Children's Hearings on children in relation to cases decided at Hearings in the year (for all grounds of referral) in each local authority area. The reasons (grounds) under which children are referred to the Reporter are those set out in section 67(2) of the Children (Scotland) Act 2011, and are given in full in Annex 1.
Compulsory Supervision Orders	Compulsory Supervision Orders are the most common form of compulsory intervention made by Children's Hearings. It is the statutory responsibility of local authorities to implement Compulsory Supervision Orders. Compulsory Supervision Orders must be reviewed at least annually by Children's Hearings. Table 15 shows the number of Compulsory Supervision Orders made and terminated in the year and the number in place at 31st March in each local authority area.
Child Protection Orders (CPOs)	Children's Hearings can make short term interventions to address emergency and/or high risk situations where measures must be put in place immediately to protect children. Children's Hearings consider Child Protection Orders that have already been granted by the Sheriff, to decide if they should be continued or varied. A Hearing may also decide not to continue a Child Protection Order. If continued by a Children's Hearing (or Sheriff), a Child Protection Order lasts for eight days. A Child Protection Order authorises emergency measures to protect a child, for example the immediate removal of the child from home to a place of safety. Table 16 shows the number of children with Child Protection Orders received in the year in each local authority area.
Interim Orders	Children's Hearings and courts can make short term interventions to address emergency and/or high risk situations where measures must be put in place immediately to protect children or address their behaviour. Interim Orders must be reviewed every 22 days. Table 17 shows the number of Interim Orders made and the number of children involved in the year in each local authority area.
Proof Applications	If the child and/or their relevant persons do not accept some or all of the grounds for referral which form the basis of the Children's Hearing, or the child does not understand the grounds, the Children's Hearing may direct the Reporter to apply to the Sheriff to establish the grounds for referral. Table 18a shows the number of proof applications determined in the year in each local authority area.
Appeals	Children and/or their relevant persons can appeal to the Sheriff against decisions made by Children's Hearings. Table 18b shows the number of appeals concluded in the year in each local authority area.
Non-disclosure Orders	Orders issued may be subject to non-disclosure conditions, where the child's whereabouts are not to be disclosed to named individuals

Table 1 - Children and young people referred and referrals received by gender

	Female	Male				
Children	154	195				
Referrals	275	385				

T	otal
	349
	660

Table 2 - Children and young people referred and referrals received by source of referral

	Court	Education	Health	Other	PF	Police	Relative	Reporter	Social Work	Total
Children	<5	46	<5	<5	5	149	11	<5	180	349
Referrals	<5	50	<5	<5	6	371	14	<5	206	660

Table 3 - Children and young people referred and referrals received by ground of referral

	а		b	С	d	е	f	g	h	j	k	m	n	o	N/A
Children	17	72	31	<5	11	24	29	<5	6	73	<5	72	10	38	<5
Referral	19	95	31	<5	11	25	35	<5	6	199	<5	143	24	41	<5

Total
349
660

Table 4 - Children and young people referred and referrals received by age

	0	1	2	3	4	5	6	7	8	9	10	11	12	13	14	15	16+
Children	51	15	18	17	20	14	9	26	14	18	19	10	17	34	40	48	15
Referrals	62	18	20	17	26	16	10	26	19	21	23	21	19	89	120	82	71

Total
349
660

Table 5a - Children and young people referred by source and grounds of referral

	а	b	С	d	е	f	g	h	j	k	m	n	o	N/A	Total
Court	<5	0	0	0	0	0	0	0	0	0	0	0	0	0	<5
Education	6	0	0	0	<5	0	0	0	0	0	19	<5	33	0	46
Health	<5	0	0	0	0	<5	0	0	0	0	<5	0	0	0	<5
Other	<5	0	0	0	0	0	0	0	0	0	0	0	0	0	<5
PF	0	<5	0	<5	0	<5	0	0	<5	0	0	0	0	0	5
Police	25	11	<5	8	8	5	0	<5	73	<5	38	5	0	<5	149
Relative	5	<5	0	0	0	0	0	0	0	0	8	<5	0	0	11
Reporter	<5	<5	0	0	0	<5	0	0	0	0	<5	0	0	0	<5
Social Work	134	17	<5	<5	16	20	<5	<5	0	0	14	<5	6	0	180
Total	172	31	<5	11	24	29	<5	6	73	<5	72	10	38	<5	349

Table 5b - Referrals received by source and grounds of referral

	а	b	С	d	е	f	g	h	j	k	m	n	o	N/A	Total
Court	<5	0	0	0	0	0	0	0	0	0	0	0	0	0	<5
Education	6	0	0	0	<5	0	0	0	0	0	19	<5	35	0	50
Health	<5	0	0	0	0	<5	0	0	0	0	<5	0	0	0	<5
Other	<5	0	0	0	0	0	0	0	0	0	0	0	0	0	<5
PF	0	<5	0	<5	0	<5	0	0	<5	0	0	0	0	0	6
Police	25	11	<5	8	<10	5	0	<5	195	<5	100	16	0	<5	371
Relative	5	<5	0	0	0	0	0	0	0	0	8	<5	0	0	14
Reporter	<5	<5	0	0	0	<5	0	0	0	0	<5	0	0	0	<5
Social Work	150	17	<5	<5	16	25	<5	<5	0	0	14	<5	6	0	206
Total	195	31	<5	11	25	35	<5	6	199	<5	143	24	41	<5	660

Table 6a - Children and young people referred by source and age

	0	1	2	3	4	5	6	7	8	9	10	11	12	13	14	15	16+	Total
Court	<5	0	<5	0	0	0	0	0	0	0	0	0	0	<5	0	0	0	<5
Education	0	0	0	0	<5	0	0	5	<5	<5	<5	<5	<5	7	13	11	0	46
Health	0	<5	0	<5	0	0	0	0	0	0	0	0	0	<5	0	0	0	<5
Other	0	0	0	0	<5	0	0	0	<5	0	0	<5	0	0	0	0	0	<5
PF	0	0	0	0	0	<5	0	0	0	0	<5	0	0	0	<5	<5	<5	5
Police	9	<5	7	5	5	<5	<5	<5	<5	6	5	<5	9	27	24	35	15	149
Relative	0	0	0	0	0	<5	0	0	0	<5	<5	<5	0	<5	<5	<5	0	11
Reporter	<5	<5	0	0	<5	0	0	0	0	0	0	0	0	0	0	0	<5	<5
Social Work	45	10	11	11	16	11	8	19	9	6	12	5	6	<5	8	6	<5	180
Total	51	15	18	17	20	14	9	26	14	18	19	10	17	34	40	48	15	349

Table 6b – Referrals received by age and source of referral

	0	1	2	3	4	5	6	7	8	9	10	11	12	13	14	15	16+	Total
Court	<5	0	<5	0	0	0	0	0	0	0	0	0	0	<5	0	0	0	<5
Education	0	0	0	0	<5	0	0	5	<5	5	<5	<5	<5	8	13	11	0	50
Health	0	<5	0	<5	0	0	0	0	0	0	0	0	0	<5	0	0	0	<5
Other	0	0	0	0	<5	0	0	0	<5	0	0	<5	0	0	0	0	0	<5
PF	0	0	0	0	0	<5	0	0	0	0	<5	0	0	0	<5	<5	<5	6
Police	9	5	<10	<10	5	<5	<5	<5	<5	6	6	12	11	72	94	63	68	371
Relative	0	0	0	0	0	<5	0	0	0	<5	<5	<5	0	<5	<5	<5	0	14
Reporter	<5	<5	0	0	<5	0	0	0	0	0	0	0	0	0	0	0	<5	<10
Social Work	51	11	12	11	18	12	<10	19	12	8	13	5	6	<5	8	6	<5	206
Total	62	18	20	17	26	16	10	26	19	21	23	21	19	89	120	82	71	660

Table 7a - Children and young people referred by age and grounds of referral

	0	1	2	3	4	5	6	7	8	9	10	11	12	13	14	15	16+	Total
а	42	10	14	10	15	11	8	17	9	10	10	<5	5	5	5	<5	0	172
b	6	0	<5	<5	<5	<5	0	<5	<5	<5	<5	<5	<5	<5	0	<5	<5	31
С	<5	0	<5	0	0	0	0	<5	0	0	0	0	0	0	0	0	0	<5
d	<5	<5	0	<5	<5	<5	<5	0	<5	<5	<5	0	0	0	0	0	0	11
е	<5	<5	<5	0	<5	<5	<5	<5	<5	<5	<5	<5	<5	<5	<5	<5	0	24
f	7	<5	<5	5	<5	<5	<5	5	<5	0	<5	0	0	<5	0	0	0	29
g	0	0	0	<5	<5	0	0	<5	0	0	<5	0	0	0	0	0	0	<5
h	0	0	0	0	0	0	0	0	0	<5	0	0	0	0	<5	<5	<5	6
j	0	0	0	0	0	0	0	0	<5	0	<5	<5	<5	14	15	26	15	73
k	0	0	0	0	0	0	0	0	0	0	0	0	0	0	0	0	<5	<5
m	0	0	0	0	0	<5	0	<5	<5	<5	<5	<5	6	17	24	19	<5	72
n	0	0	0	0	0	0	0	0	<5	0	<5	<5	0	<5	5	<5	0	10
0	0	0	0	0	0	<5	<5	<5	<5	<5	<5	<5	<5	6	10	10	0	38
N/A	0	0	0	0	0	0	0	0	0	0	0	0	0	0	0	<5	0	<5
Total	51	15	18	17	20	14	9	26	14	18	19	10	17	34	40	48	15	349

Table 7b - Referrals received by age and grounds of referral

	0	1	2	3	4	5	6	7	8	9	10	11	12	13	14	15	16+	Total
а	48	12	14	10	19	11	8	17	12	11	10	<5	5	5	5	<5	0	195
b	6	0	<5	<5	<5	<5	0	<5	<5	<5	<5	<5	<5	<5	0	<5	<5	31
С	<5	0	<5	0	0	0	0	<5	0	0	0	0	0	0	0	0	0	<5
d	<5	<5	0	<5	<5	<5	<5	0	<5	<5	<5	0	0	0	0	0	0	11
е	<5	<5	<5	0	<5	<5	<5	<5	<5	<5	<5	<5	<5	<5	<5	<5	0	25
f	10	<5	<5	5	<5	<5	<5	5	<5	0	<5	0	0	<5	0	0	0	35
g	0	0	0	<5	<5	0	0	<5	0	0	<5	0	0	0	0	0	0	<10
h	0	0	0	0	0	0	0	0	0	<5	0	0	0	0	<5	<5	<5	6
j	0	0	0	0	0	0	0	0	<5	0	<5	<5	<5	49	40	42	56	199
k	0	0	0	0	0	0	0	0	0	0	0	0	0	0	0	0	<5	<5
m	0	0	0	0	0	<5	0	<5	<5	<5	<5	<5	6	24	60	27	11	143
n	0	0	0	0	0	0	0	0	<5	0	<5	8	0	<5	10	<5	0	24
0	0	0	0	0	0	<5	<5	<5	<5	<5	<5	<5	<5	7	11	10	0	41
N/A	0	0	0	0	0	0	0	0	0	0	0	0	0	0	0	<5	0	<5
Total	62	18	20	17	26	16	10	26	19	21	23	21	19	89	120	82	71	660

Table 8 – Children and young people referred and referrals received by referral type

	Non-Offence	Offence	Total
Children	309	73	349
Referrals	460	200	660

Table 9a - Children and young people referred by gender and grounds of referral

	а	b	С	d	е	f	g	h	j	k	m	n	0	N/A	Total
Female	87	13	0	<5	14	15	0	<5	17	<5	32	5	23	0	154
Male	85	18	<5	7	10	14	<5	<5	56	0	40	5	15	<5	195
Total	172	31	<5	11	24	29	<5	6	73	<5	72	10	38	<5	349

Table 9b - Referrals received by gender and grounds of referral

	а	b	С	d	е	f	g	h	j	k	m	n	0	N/A	Total
Female	100	13	0	<5	14	17	0	<5	46	<5	76	11	25	0	275
Male	95	18	<5	7	11	18	<5	<5	153	0	67	13	16	<5	385
Total	195	31	<5	11	25	35	<5	6	199	<5	143	24	41	<5	660

Table 10a - Children and young people referred by gender and age

	0	1	2	3	4	5	6	7	8	9	10	11	12	13	14	15	16+	Total
Female	21	9	6	7	11	5	7	15	8	9	6	<5	7	14	19	17	5	154
Male	30	6	12	10	9	9	<5	11	6	9	13	8	10	20	21	31	10	195
Total	51	15	18	17	20	14	9	26	14	18	19	10	17	34	40	48	15	349

Table 10b - Referrals received by gender and age

	0	1	2	3	4	5	6	7	8	9	10	11	12	13	14	15	16+	Total
Female	23	10	7	7	15	6	7	15	12	11	7	<5	9	29	63	24	28	275
Male	39	8	13	10	11	10	<5	11	7	10	16	19	10	60	57	58	43	385
Total	62	18	20	17	26	16	10	26	19	21	23	21	19	89	120	82	71	660

Table 11 - Joint reports received (not in custody)

Referrals	Children
160	43

Table 12 - Children and young people and referrals with reporter's decisions by decision

	Arrange a Children's Hearing (on new grounds)	No Hearing - diversion to other measures	No Hearing - family have taken action	No Hearing - insufficient evidence to proceed	No Hearing - measures already in place	No Hearing - refer to local authority	No indication of a need for compulsory measures
Children	118	<5	5	52	66	116	42
Referrals	166	<5	7	76	270	152	58

Total
310
697

Table 13 - Children's hearings and pre hearing panels held

Hearing	PHP
1,138	205

Table 14 - Children and young people with Children's Hearings' decisions

Accepted/ Established - Discharged	Compulsory Supervision Order Made	Considered in Review Disposal	Denied - Discharged	Total
8	103	<5	<5	114

Table 15 - Compulsory Supervision Orders

Children with CSOs made	Children with CSOs terminated	Children with CSOs at year end
103	129	355

Table 16 - Children and young people with Child Protection Orders



Table 17 - Interim Orders made

Interim Orders	Children
239	90

Table 18a - Proof applications determined




Table 18b - Children and young people with appeals



Table 19 - Children and young people subject to non-disclosure orders at year end

ND CSO Children	ND interim order children	Total children
21	<5	24

Table 1 - Children and young people referred and referrals received by gender

	Female	Male	Total
Children	105	153	258
Referrals	182	208	390

Table 2 - Children and young people referred and referrals received by source of referral

	Court	Education	Health	Other	Police	Reporter	Social Work	Total
Children	7	41	5	<5	71	<5	158	258
Referrals	7	43	5	<5	162	<5	168	390

Table 3 - Children and young people referred and referrals received by ground of referral

	а	b	С	d	е	f	g	h	j	k	- 1	m	n	o	Total
Children	152	19	19	5	66	39	<5	<5	29	<5	<5	59	20	41	258
Referrals	170	21	19	5	86	43	<5	<5	49	<5	<5	96	20	43	390

Table 4 - Children and young people referred and referrals received by age

	0	1	2	3	4	5	6	7	8	9	10	11	12	13	14	15	16+
Children	27	11	10	20	7	16	11	21	12	10	7	11	17	26	41	26	<5
Referrals	30	18	13	22	15	18	11	22	14	12	8	11	21	35	89	46	5

Total
258
390

Table 5a - Children and young people referred by source and grounds of referral

	а	b	С	d	е	f	g	h	j	k	1	m	n	o	Total
Court	5	<5	<5	0	0	0	0	0	0	0	0	0	0	0	7
Education	9	0	0	0	<5	<5	0	0	0	0	0	26	11	33	41
Health	<5	0	0	0	0	0	0	0	0	0	0	<5	0	0	5
Other	<5	0	0	0	0	0	0	0	0	0	0	0	0	0	<5
Police	14	8	<5	<5	18	11	<5	0	29	<5	<5	15	<5	0	71
Reporter	<5	0	0	0	<5	0	0	0	0	0	0	0	0	0	<5
Social Work	126	11	15	<5	49	29	0	<5	0	0	0	19	8	8	158
Total	152	19	19	5	66	39	<5	<5	29	<5	<5	59	20	41	258

Table 5b - Referrals received by source and grounds of referral

	а	b	С	d	е	f	g	h	j	k	1	m	n	o	Total
Court	5	<5	<5	0	0	0	0	0	0	0	0	0	0	0	7
Education	9	0	0	0	<5	<5	0	0	0	0	0	27	<15	35	43
Health	<5	0	0	0	0	0	0	0	0	0	0	<5	0	0	5
Other	<5	0	0	0	0	0	0	0	0	0	0	0	0	0	<5
Police	15	<10	<5	<5	34	<15	<5	0	49	<5	<5	47	<5	0	162
Reporter	<5	0	0	0	<5	0	0	0	0	0	0	0	0	0	<5
Social Work	133	11	15	<5	49	29	0	<5	0	0	0	19	8	8	168
Total	170	21	19	5	86	43	<5	<5	49	<5	<5	96	20	43	390

Table 6a - Children and young people referred by source and age

	0	1	2	3	4	5	6	7	8	9	10	11	12	13	14	15	16+	Total
Court	<5	0	<5	<5	0	<5	<5	0	0	<5	0	0	0	0	0	<5	0	7
Education	0	0	0	0	0	0	<5	<5	<5	<5	0	<5	5	10	14	6	0	41
Health	0	0	<5	<5	0	0	0	0	0	<5	<5	0	0	0	<5	0	0	5
Other	0	0	0	0	0	0	0	<5	0	<5	0	<5	0	0	0	0	0	<5
Police	<5	<5	<5	<5	<5	<5	0	<5	<5	0	<5	<5	6	11	19	18	<5	71
Reporter	0	0	0	<5	0	0	0	0	0	0	0	0	0	0	0	0	0	<5
Social Work	25	11	8	12	7	13	9	18	8	6	5	6	7	9	12	7	0	158
Total	27	11	10	20	7	16	11	21	12	10	7	11	17	26	41	26	<5	258

Table 6b – Referrals received by age and source of referral

	0	1	2	3	4	5	6	7	8	9	10	11	12	13	14	15	16+	Total
Court	<5	0	<5	<5	0	<5	<5	0	0	<5	0	0	0	0	0	<5	0	7
Education	0	0	0	0	0	0	<5	<5	<5	<5	0	<5	5	10	15	<10	0	43
Health	0	0	<5	<5	0	0	0	0	0	<5	<5	0	0	0	<5	0	0	5
Other	0	0	0	0	0	0	0	<5	0	<5	0	<5	0	0	0	0	0	<5
Police	<5	7	<5	5	8	<5	0	<5	5	0	<5	<5	9	15	60	32	5	162
Reporter	0	0	0	<5	0	0	0	0	0	0	0	0	0	0	0	0	0	<5
Social Work	25	11	8	13	7	14	9	18	<10	7	5	6	7	10	<15	7	0	168
Total	30	18	13	22	15	18	11	22	14	12	8	11	21	35	89	46	5	390

Table 7a - Children and young people referred by age and grounds of referral

	0	1	2	3	4	5	6	7	8	9	10	11	12	13	14	15	16+	Total
а	23	10	8	18	5	13	8	18	11	8	5	8	5	6	7	6	0	152
b	<5	0	<5	<5	<5	<5	<5	<5	0	<5	0	<5	0	0	<5	<5	0	19
С	0	<5	<5	<5	0	<5	<5	<5	<5	<5	<5	<5	<5	0	<5	0	0	19
d	0	0	<5	0	0	<5	0	0	<5	0	<5	0	<5	0	0	0	0	5
е	8	<5	6	5	5	5	<5	6	5	<5	<5	<5	<5	<5	7	<5	0	66
f	7	<5	<5	<5	<5	<5	<5	<5	0	<5	<5	<5	<5	<5	<5	<5	<5	39
g	0	0	0	0	0	0	0	0	0	0	<5	<5	0	0	0	0	0	<5
h	0	0	0	0	0	0	0	<5	0	0	0	0	0	0	<5	0	0	<5
j	0	0	0	0	0	0	0	0	0	0	<5	0	<5	<5	12	11	0	29
k	0	0	0	0	0	0	0	0	0	0	0	0	0	0	0	<5	0	<5
1	0	0	0	0	0	0	0	0	0	0	0	0	0	0	<5	0	0	<5
m	0	0	0	0	0	<5	<5	<5	0	<5	<5	<5	9	11	15	12	<5	59
n	0	0	0	0	0	0	<5	0	0	<5	<5	<5	6	<5	6	<5	0	20
0	0	0	0	0	0	0	0	<5	<5	<5	0	<5	5	11	13	8	0	41
Total	27	11	10	20	7	16	11	21	12	10	7	11	17	26	41	26	<5	258

Table 7b - Referrals received by age and grounds of referral

	0	1	2	3	4	5	6	7	8	9	10	11	12	13	14	15	16+	Total
а	24	10	8	20	5	14	8	19	11	10	5	8	5	7	8	8	0	170
b	<5	0	<5	<5	<5	<5	<5	<5	0	<5	0	<5	0	0	<5	5	0	21
C	0	<5	<5	<5	0	<5	<5	<5	<5	<5	<5	<5	<5	0	<5	0	0	19
d	0	0	<5	0	0	<5	0	0	<5	0	<5	0	<5	0	0	0	0	5
е	8	10	6	5	12	5	<5	6	5	<5	<5	<5	<5	7	9	<5	0	86
f	8	<5	7	<5	<5	<5	<5	<5	0	<5	<5	<5	<5	<5	<5	<5	<5	43
g	0	0	0	0	0	0	0	0	0	0	<5	<5	0	0	0	0	0	<5
h	0	0	0	0	0	0	0	<5	0	0	0	0	0	0	<5	0	0	<5
j	0	0	0	0	0	0	0	0	0	0	<5	0	7	<5	21	16	0	49
k	0	0	0	0	0	0	0	0	0	0	0	0	0	0	0	<5	0	<5
1	0	0	0	0	0	0	0	0	0	0	0	0	0	0	<5	0	0	<5
m	0	0	0	0	0	<5	<5	<5	0	<5	<5	<5	9	13	42	16	<5	96
n	0	0	0	0	0	0	<5	0	0	<5	<5	<5	6	<5	6	<5	0	20
0	0	0	0	0	0	0	0	<5	<5	<5	0	<5	5	11	14	8	0	43
Total	30	18	13	22	15	18	11	22	14	12	8	11	21	35	89	46	5	390

Table 8 – Children and young people referred and referrals received by referral type

	Non-Offence	Offence	Total
Children	240	29	258
Referrals	341	49	390

Table 9a - Children and young people referred by gender and grounds of referral

	а	b	С	d	е	f	g	h	j	k	1	m	n	o	Total
Female	61	12	9	<5	33	12	<5	<5	6	0	<5	25	9	19	105
Male	91	7	10	<5	33	27	<5	<5	23	<5	0	34	11	22	153
Total	152	19	19	5	66	39	<5	<5	29	<5	<5	59	20	41	258

Table 9b - Referrals received by gender and grounds of referral

	а	b	С	d	е	f	g	h	j	k	I	m	n	o	Total
Female	69	14	9	<5	43	12	<5	<5	17	0	<5	57	9	20	182
Male	101	7	10	<5	43	31	<5	<5	32	<5	0	39	11	23	208
Total	170	21	19	5	86	43	<5	<5	49	<5	<5	96	20	43	390

Table 10a - Children and young people referred by gender and age

	0	1	2	3	4	5	6	7	8	9	10	11	12	13	14	15	16+	Total
Female	10	5	<5	5	<5	10	7	7	5	5	<5	<5	6	8	21	10	<5	105
Male	17	6	8	15	<5	6	<5	14	7	5	5	8	11	18	20	16	<5	153
Total	27	11	10	20	7	16	11	21	12	10	7	11	17	26	41	26	<5	258

Table 10b - Referrals received by gender and age

	0	1	2	3	4	5	6	7	8	9	10	11	12	13	14	15	16+	Total
Female	11	12	<5	6	<5	11	7	7	5	5	<5	<5	10	13	59	23	<5	182
Male	19	6	11	16	12	7	<5	15	9	7	6	8	11	22	30	23	<5	208
Total	30	18	13	22	15	18	11	22	14	12	8	11	21	35	89	46	5	390

Table 11 - Joint reports received (not in custody)

Referrals	Children
14	11

Total

247388

Table 12 - Children and young people and referrals with reporter's decisions by decision

	Arrange a Children's Hearing (on new grounds)	No Hearing - family have taken action	No Hearing - insufficient evidence to proceed	No Hearing - measures already in place	No Hearing - refer to local authority	No indication of a need for compulsory measures
Children	135	13	36	20	76	35
Referrals	154	18	37	73	108	48

Table 13 - Children's hearings and pre hearing panels held

Hearing	PHP
896	128

Table 14 - Children and young people with Children's Hearings' decisions

Accepted/ Established - Discharged	Compulsory Supervision Order Made	Denied - Discharged	Total
<5	123	11	133

Table 15 - Compulsory Supervision Orders

Children with CSOs made	Children with CSOs terminated	Children with CSOs at year end
123	113	267

Table 16 - Children and young people with Child Protection Orders



Table 17 - Interim Orders made

Interim Orders	Children
267	92

Table 18a - Proof applications determined




Table 18b - Children and young people with appeals



Table 19 - Children and young people subject to non-disclosure orders at year end

ND CSO Children	ND interim order children	Total children
20	6	26

168 258

Table 1 - Children and young people referred and referrals received by gender

	Female	Male	To
Children	65	103	
Referrals	82	176	

Total
168
258

Table 2 - Children and young people referred and referrals received by source of referral

	Court	Education	Health	Police	Relative	Reporter	Social Work	Total
Children	<5	15	<5	65	<5	<5	90	168
Referrals	<5	15	<5	136	<5	<5	97	258

Table 3 - Children and young people referred and referrals received by ground of referral

	а	b	С	d	f	h	j	m	n	o	Total
Children	66	10	5	<5	30	<5	59	18	<5	13	168
Referrals	72	10	5	<5	30	<5	127	18	<5	13	258

Table 4 - Children and young people referred and referrals received by age

	0	1	2	3	4	5	6	7	8	9	10	11	12	13	14	15	16+
Children	16	10	7	9	5	6	5	8	7	<5	7	6	10	13	32	29	7
Referrals	18	11	7	9	5	7	6	8	8	<5	9	16	13	20	48	49	21

Total
168
258

Table 5a - Children and young people referred by source and grounds of referral

	а	b	С	d	f	h	j	m	n	o	Total
Court	<5	0	0	0	<5	0	0	0	0	0	<5
Education	<5	0	0	0	0	0	0	<5	<5	9	15
Health	<5	0	0	0	0	0	0	0	0	0	<5
Police	0	<5	0	0	<5	<5	58	6	0	0	65
Relative	<5	<5	0	0	<5	0	0	0	0	0	<5
Reporter	<5	0	0	0	0	0	0	<5	0	0	<5
Social Work	59	6	5	<5	26	<5	<5	8	<5	<5	90
Total	66	10	5	<5	30	<5	59	18	<5	13	168

Table 5b - Referrals received by source and grounds of referral

	а	b	С	d	f	h	j	m	n	o	Total
Court	<5	0	0	0	<5	0	0	0	0	0	<
Education	<5	0	0	0	0	0	0	<5	<5	9	1
Health	<5	0	0	0	0	0	0	0	0	0	<
Police	0	<5	0	0	<5	<5	<130	6	0	0	13
Relative	<5	<5	0	0	<5	0	0	0	0	0	<
Reporter	<5	0	0	0	0	0	0	<5	0	0	<
Social Work	65	6	5	<5	26	<5	<5	8	<5	<5	9
Total	72	10	5	<5	30	<5	127	18	<5	13	25

Table 6a - Children and young people referred by source and age

	0	1	2	3	4	5	6	7	8	9	10	11	12	13	14	15	16+	Total
Court	<5	<5	0	0	0	<5	<5	0	0	0	0	0	0	0	0	0	0	<5
Education	0	0	0	0	0	0	0	<5	0	0	0	<5	<5	<5	9	<5	0	15
Health	0	0	0	0	<5	0	0	0	0	0	0	0	0	0	0	0	0	<5
Police	<5	<5	0	0	0	0	0	<5	<5	0	<5	<5	6	6	19	23	7	65
Relative	0	0	0	<5	0	0	<5	0	0	0	0	0	0	0	0	0	0	<5
Reporter	0	<5	0	0	0	0	0	0	0	0	0	0	0	<5	0	0	0	<5
Social Work	15	7	7	8	<5	6	<5	6	7	<5	<5	<5	<5	7	6	5	0	90
Total	16	10	7	9	5	6	5	8	7	<5	7	6	10	13	32	29	7	168

Table 6b – Referrals received by age and source of referral

	0	1	2	3	4	5	6	7	8	9	10	11	12	13	14	15	16+	Total
Court	<5	<5	0	0	0	<5	<5	0	0	0	0	0	0	0	0	0	0	<10
Education	0	0	0	0	0	0	0	<5	0	0	0	<5	<5	<5	9	<5	0	15
Health	0	0	0	0	<5	0	0	0	0	0	0	0	0	0	0	0	0	<5
Police	<5	<5	0	0	0	0	0	<5	<5	0	<5	12	8	10	33	43	21	136
Relative	0	0	0	<5	0	0	<5	0	0	0	0	0	0	0	0	0	0	<5
Reporter	0	<5	0	0	0	0	0	0	0	0	0	0	0	<5	0	0	0	<5
Social Work	16	7	7	<10	<5	<10	<5	6	7	<5	5	<5	<5	7	6	<10	0	97
Total	18	11	7	9	5	7	6	8	<10	<5	9	16	13	20	48	49	21	258

Table 7a - Children and young people referred by age and grounds of referral

	0	1	2	3	4	5	6	7	8	9	10	11	12	13	14	15	16+	1
а	14	9	<5	7	5	<5	<5	6	<5	<5	<5	<5	<5	5	0	0	0	
b	<5	<5	0	<5	0	0	<5	<5	0	0	0	<5	0	0	<5	<5	0	
С	<5	0	0	0	0	<5	0	<5	0	<5	0	0	0	0	0	0	0	
d	0	0	<5	0	0	0	0	0	0	0	0	0	0	0	0	0	0	
f	<5	<5	5	<5	<5	<5	<5	<5	<5	<5	<5	0	0	<5	<5	<5	0	
h	0	0	0	0	0	0	0	0	0	0	0	<5	0	0	0	0	0	
j	0	0	0	0	0	0	0	0	<5	0	<5	<5	6	6	17	23	7	
m	0	0	0	0	0	0	0	0	<5	0	0	<5	<5	<5	6	5	0	
n	0	0	0	0	0	0	0	0	0	0	0	0	<5	0	<5	0	0	
0	0	0	0	0	0	0	0	0	0	0	0	0	<5	<5	8	<5	0	
Total	16	10	7	9	5	6	5	8	7	<5	7	6	10	13	32	29	7	

Total
66
10
5
<5
30
<5
59
18
<5
13
168

Table 7b - Referrals received by age and grounds of referral

	0	1	2	3	4	5	6	7	8	9	10	11	12	13	14	15	16+	1
а	15	9	<5	7	5	<5	<5	6	<5	<5	<5	<5	<5	5	0	0	0	
b	<5	<5	0	<5	0	0	<5	<5	0	0	0	<5	0	0	<5	<5	0	
С	<5	0	0	0	0	<5	0	<5	0	<5	0	0	0	0	0	0	0	
d	0	0	<5	0	0	0	0	0	0	0	0	0	0	0	0	0	0	
f	<5	<5	5	<5	<5	<5	<5	<5	<5	<5	<5	0	0	<5	<5	<5	0	
h	0	0	0	0	0	0	0	0	0	0	0	<5	0	0	0	0	0	
j	0	0	0	0	0	0	0	0	<5	0	<5	11	8	10	31	41	21	
m	0	0	0	0	0	0	0	0	<5	0	0	<5	<5	<5	6	5	0	
n	0	0	0	0	0	0	0	0	0	0	0	0	<5	0	<5	0	0	
0	0	0	0	0	0	0	0	0	0	0	0	0	<5	<5	8	<5	0	
Total	18	11	7	9	<10	7	6	8	8	<5	9	16	13	20	48	49	21	

•	Total .
	72
	10
	5
	<5
	30
	<5
	127
	18
	<5
	13
	258

Table 8 – Children and young people referred and referrals received by referral type

	Non-Offence	Offence	Total
Children	120	59	168
Referrals	131	127	258

Table 9a - Children and young people referred by gender and grounds of referral

	а	b	С	d	f	h	j	m	n	o	Total
Female	29	<5	<5	0	14	0	15	6	<5	6	65
Male	37	6	<5	<5	16	<5	44	12	<5	7	103
Total	66	10	5	<5	30	<5	59	18	<5	13	168

Table 9b - Referrals received by gender and grounds of referral

	а	b	С	d	f	h	j	m	n	o	Total
Female	31	<5	<5	0	14	0	27	6	<5	6	82
Male	41	6	<5	<5	16	<5	100	12	<5	7	176
Total	72	10	5	<5	30	<5	127	18	<5	13	258

Table 10a - Children and young people referred by gender and age

	0	1	2	3	4	5	6	7	8	9	10	11	12	13	14	15	16+	Total
Female	5	<5	<5	5	<5	<5	<5	5	<5	<5	0	<5	<5	5	17	9	<5	65
Male	11	7	<5	<5	<5	<5	<5	<5	5	<5	7	<5	8	8	15	20	<10	103
Total	16	10	7	9	5	6	5	8	7	<5	7	6	10	13	32	29	7	168

Table 10b - Referrals received by gender and age

	0	1	2	3	4	5	6	7	8	9	10	11	12	13	14	15	16+	Total
Female	7	<5	<5	5	<5	<5	<5	5	<5	<5	0	<5	<5	8	20	13	<5	82
Male	11	8	<5	<5	<5	<5	<5	<5	6	<5	9	14	11	12	28	36	<25	176
Total	18	11	7	9	5	7	6	8	8	<5	9	16	13	20	48	49	21	258

Table 11 - Joint reports received (not in custody)

Referrals	Children
35	16

Table 12 - Children and young people and referrals with reporter's decisions by decision

	Arrange a Children's Hearing (on new grounds)	No Hearing - measures already in place	No Hearing - refer to local authority	No indication of a need for compulsory measures	
Children	74	34	77	17	
Referrals	77	87	89	23	

Total
185
276

Table 13 - Children's hearings and pre hearing panels held

Hearing	PHP
651	51

Table 14 - Children and young people with Children's Hearings' decisions

Accepted/ Established - Discharged	Compulsory Supervision Order Made	Considered in Review Disposal	Total
5	69	<5	75

Table 15 - Compulsory Supervision Orders

Children with CSOs made	Children with CSOs terminated	Children with CSOs at year end
69	79	195

Table 16 - Children and young people with Child Protection Orders



Table 17 - Interim Orders made

Interim Orders	Children
152	50

Table 18a - Proof applications determined




Table 18b - Children and young people with appeals



Table 19 - Children and young people subject to non-disclosure orders at year end

ND CSO Children	ND interim order children	Total children
6	<5	9

Table 1 - Children and young people referred and referrals received by gender

	Female	Male	Total
Children	113	118	231
Referrals	137	186	323

Table 2 - Children and young people referred and referrals received by source of referral

	Education	Health	PF	Police	Relative	Reporter	Social Work	To	otal
Children	23	<5	<5	170	<5	<5	44		231
Referrals	23	<5	<5	239	8	<5	46		323

Table 3 - Children and young people referred and referrals received by ground of referral

	а	b	С	d	е	f	g	j	k	1	m	n	o	Total
Children	58	34	5	8	77	19	10	18	<5	<5	28	9	11	231
Referrals	64	38	5	8	80	23	10	44	<5	<5	42	11	11	323

Total

231 323

Table 4 - Children and young people referred and referrals received by age

	0	1	2	3	4	5	6	7	8	9	10	11	12	13	14	15	16+
Children	11	11	14	6	15	11	9	17	12	11	14	10	16	24	24	25	8
Referrals	12	13	19	6	15	11	11	18	14	12	17	12	31	33	32	52	15

Table 5a - Children and young people referred by source and grounds of referral

	а	b	С	d	е	f	g	j	k	1	m	n	o	Total
Education	7	<5	0	0	5	0	0	0	0	0	<5	0	7	23
Health	<5	0	0	0	0	0	0	0	0	0	0	0	0	<5
PF	0	0	0	0	0	0	0	<5	0	0	0	0	0	<5
Police	28	29	<5	7	57	12	8	17	<5	<5	25	7	<5	170
Relative	<5	0	0	0	<5	0	0	0	0	0	0	0	<5	<5
Reporter	0	<5	<5	0	<5	0	0	0	0	0	0	0	0	<5
Social Work	19	<5	<5	<5	11	10	<5	0	0	0	0	<5	<5	44
Total	58	34	5	8	77	19	10	18	<5	<5	28	9	11	231

Table 5b - Referrals received by source and grounds of referral

	а	b	С	d	е	f	g	j	k	1	m	n	o	Total
Education	7	<5	0	0	5	0	0	0	0	0	<5	0	7	23
Health	<5	0	0	0	0	0	0	0	0	0	0	0	0	<5
PF	0	0	0	0	0	0	0	<5	0	0	0	0	0	<5
Police	31	32	<5	<10	58	12	8	<45	<5	<5	39	9	<5	239
Relative	<5	0	0	0	<5	0	0	0	0	0	0	0	<5	8
Reporter	0	<5	<5	0	<5	0	0	0	0	0	0	0	0	<5
Social Work	20	<5	<5	<5	11	11	<5	0	0	0	0	<5	<5	46
Total	64	38	5	8	80	23	10	44	<5	<5	42	11	11	323

Table 6a - Children and young people referred by source and age

	0	1	2	3	4	5	6	7	8	9	10	11	12	13	14	15	16+	Total
Education	0	0	0	0	<5	0	<5	<5	<5	0	<5	<5	<5	<5	6	5	0	23
Health	<5	0	0	0	<5	0	0	0	0	0	0	0	0	0	0	0	0	<5
PF	0	0	0	0	0	0	0	0	0	0	0	0	0	0	0	<5	0	<5
Police	7	7	11	6	11	10	6	15	7	9	7	7	12	18	17	16	8	170
Relative	0	0	0	0	0	0	0	0	<5	0	<5	0	0	0	0	<5	0	<5
Reporter	0	0	0	0	0	0	0	<5	0	0	<5	0	0	<5	<5	0	0	<5
Social Work	<5	5	5	0	<5	<5	<5	<5	<5	<5	5	<5	<5	6	0	<5	0	44
Total	11	11	14	6	15	11	9	17	12	11	14	10	16	24	24	25	8	231

Table 6b – Referrals received by age and source of referral

	0	1	2	3	4	5	6	7	8	9	10	11	12	13	14	15	16+	Total
Education	0	0	0	0	<5	0	<5	<5	<5	0	<5	<5	<5	<5	<10	5	0	23
Health	<5	0	0	0	<5	0	0	0	0	0	0	0	0	0	0	0	0	<5
PF	0	0	0	0	0	0	0	0	0	0	0	0	0	0	0	<5	0	<5
Police	7	8	14	6	11	<15	<10	15	8	9	7	8	25	24	25	41	15	239
Relative	0	0	0	0	0	0	0	0	<5	0	<5	0	0	0	0	<5	0	8
Reporter	0	0	0	0	0	0	0	<5	0	0	<5	0	0	<5	<5	0	0	<10
Social Work	<5	5	5	0	<5	<5	<5	<5	<5	<5	5	<5	<5	6	0	<5	0	46
Total	12	13	19	6	15	11	11	18	14	12	17	12	31	33	32	52	15	323

Table 7a - Children and young people referred by age and grounds of referral

	0	1	2	3	4	5	6	7	8	9	10	11	12	13	14	15	16+	Total
а	8	<5	9	<5	5	<5	<5	<5	5	<5	<5	<5	<5	<5	<5	<5	0	58
b	0	<5	5	<5	<5	<5	<5	<5	0	<5	<5	<5	5	<5	5	<5	0	34
С	<5	<5	0	0	0	0	0	<5	0	0	0	<5	0	<5	0	0	0	5
d	<5	<5	0	0	<5	0	0	0	<5	0	0	0	0	<5	0	0	0	8
е	<5	5	<5	<5	<5	7	<5	10	5	<5	5	7	<5	8	5	<5	<5	77
f	<5	<5	<5	0	<5	0	<5	<5	<5	<5	<5	0	<5	<5	0	0	0	19
g	0	0	<5	<5	<5	<5	<5	0	0	<5	<5	0	0	<5	0	0	0	10
j	0	0	0	0	0	0	0	0	0	0	0	0	<5	5	5	5	<5	18
k	0	0	0	0	0	0	0	0	0	0	0	0	0	0	<5	<5	<5	<5
1	0	0	0	0	0	0	0	0	0	0	0	0	0	0	<5	<5	<5	<5
m	0	0	0	0	0	0	0	<5	0	0	<5	0	<5	6	8	5	5	28
n	0	0	0	0	0	0	0	0	0	<5	<5	0	<5	0	<5	<5	0	9
0	0	0	0	0	0	0	0	0	0	<5	<5	0	0	<5	<5	6	0	11
Total	11	11	14	6	15	11	9	17	12	11	14	10	16	24	24	25	8	231

Table 7b - Referrals received by age and grounds of referral

	0	1	2	3	4	5	6	7	8	9	10	11	12	13	14	15	16+	Total
а	8	<5	9	<5	5	<5	5	<5	6	<5	5	<5	5	<5	<5	<5	0	64
b	0	<5	8	<5	<5	<5	<5	<5	0	<5	<5	<5	5	<5	5	<5	0	38
С	<5	<5	0	0	0	0	0	<5	0	0	0	<5	0	<5	0	0	0	5
d	<5	<5	0	0	<5	0	0	0	<5	0	0	0	0	<5	0	0	0	8
е	<5	6	<5	<5	<5	7	<5	10	5	<5	6	7	<5	8	5	5	<5	80
f	<5	<5	<5	0	<5	0	<5	<5	<5	<5	<5	0	<5	<5	0	0	0	23
g	0	0	<5	<5	<5	<5	<5	0	0	<5	<5	0	0	<5	0	0	0	10
j	0	0	0	0	0	0	0	0	0	0	0	0	<10	7	8	19	<5	44
k	0	0	0	0	0	0	0	0	0	0	0	0	0	0	<5	<5	<5	<5
1	0	0	0	0	0	0	0	0	0	0	0	0	0	0	<5	<5	<5	<5
m	0	0	0	0	0	0	0	<5	0	0	<5	0	6	7	9	10	8	42
n	0	0	0	0	0	0	0	0	0	<5	<5	0	<5	0	<5	<5	0	11
0	0	0	0	0	0	0	0	0	0	<5	<5	0	0	<5	<5	6	0	11
Total	12	13	19	6	15	11	11	18	14	12	17	12	31	33	32	52	15	323

Table 8 – Children and young people referred and referrals received by referral type

	Non-Offence	Offence	Total
Children	221	19	231
Referrals	279	44	323

Table 9a - Children and young people referred by gender and grounds of referral

	а	b	С	d	е	f	g	j	k	1	m	n	o	Total
Female	31	19	<5	<5	42	6	<5	5	<5	<5	15	<5	5	113
Male	27	15	<5	6	35	13	7	13	<5	<5	13	<10	6	118
Total	58	34	5	8	77	19	10	18	<5	<5	28	9	11	231

Table 9b - Referrals received by gender and grounds of referral

	а	b	С	d	е	f	g	j	k	1	m	n	o	Total
Female	34	19	<5	<5	43	7	<5	5	<5	<5	19	<5	5	137
Male	30	19	<5	6	37	16	7	39	<5	<5	23	<15	6	186
Total	64	38	5	8	80	23	10	44	<5	<5	42	11	11	323

Table 10a - Children and young people referred by gender and age

	0	1	2	3	4	5	6	7	8	9	10	11	12	13	14	15	16+	Total
Female	7	<5	8	<5	8	<5	<5	8	6	<5	6	6	6	10	17	13	6	113
Male	<5	7	6	<5	7	8	6	9	6	8	8	<5	10	14	7	12	<5	118
Total	11	11	14	6	15	11	9	17	12	11	14	10	16	24	24	25	8	231

Table 10b - Referrals received by gender and age

	0	1	2	3	4	5	6	7	8	9	10	11	12	13	14	15	16+	Total
Female	8	<5	9	<5	8	<5	<5	8	6	<5	6	7	7	14	19	16	12	137
Male	<5	9	10	<5	7	8	7	10	8	9	11	5	24	19	13	36	<5	186
Total	12	13	19	6	15	11	11	18	14	12	17	12	31	33	32	52	15	323

Table 11 - Joint reports received (not in custody)

Referrals	Children
20	13

Table 12 - Children and young people and referrals with reporter's decisions by decision

	Arrange a Children's Hearing (on new grounds)	No Hearing - family have taken action	No Hearing - insufficient evidence to proceed	No Hearing - measures already in place	No Hearing - refer to local authority	No indication of a need for compulsory measures
Children	35	5	12	29	86	123
Referrals	47	5	12	71	132	138

Total
256
402

Table 13 - Children's hearings and pre hearing panels held

Hearing	PHP
431	25

Table 14 - Children and young people with Children's Hearings' decisions

Compulsory Supervision Order Made	Considered in Review Disposal	Denied - Discharged	Total
29	<5	<5	31

Table 15 - Compulsory Supervision Orders

Children with CSOs made	Children with CSOs terminated	Children with CSOs at year end
29	43	130

Table 16 - Children and young people with Child Protection Orders




Table 17 - Interim Orders made

Interim Orders	Children
99	34

Table 18a - Proof applications determined

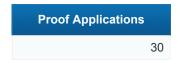


Table 18b - Children and young people with appeals



Table 19 - Children and young people subject to non-disclosure orders at year end

ND CSO Children	ND interim order children	Total children
6	<5	8

Table 1 - Children and young people referred and referrals received by gender

	Female	Male
Children	83	114
Referrals	141	195

Total	
1	197
3	336

Table 2 - Children and young people referred and referrals received by source of referral

	Education	Health	Other	PF	Police	Relative	Social Work	Total
Children	11	5	<5	<5	126	<5	72	197
Referrals	12	6	<5	<5	236	<5	74	336

Table 3 - Children and young people referred and referrals received by ground of referral

	a	b	С	d	е	f	g	j	k	1	m	n	o	Total
Children	98	28	5	<5	6	39	9	59	5	<5	21	11	8	197
Referrals	108	34	5	<5	6	45	9	105	5	<5	45	15	11	336

Table 4 - Children and young people referred and referrals received by age

	0	1	2	3	4	5	6	7	8	9	10	11	12	13	14	15	16+
Children	9	10	9	17	10	12	12	9	12	7	11	7	12	18	27	30	<5
Referrals	10	15	12	22	10	14	15	11	14	7	15	13	14	28	66	60	10

Total
197
336

Table 5a - Children and young people referred by source and grounds of referral

	а	b	С	d	е	f	g	j	k	1	m	n	o	Total
Education	<5	0	0	0	0	0	0	0	0	<5	<5	<5	8	11
Health	<5	0	0	0	0	0	0	0	<5	<5	<5	0	0	5
Other	<5	<5	0	0	0	0	0	0	0	0	0	0	0	<5
PF	0	0	<5	0	0	0	0	0	0	0	0	0	0	<5
Police	37	19	0	<5	5	17	<5	59	<5	0	17	6	0	126
Relative	<5	<5	0	0	0	0	0	0	0	0	0	<5	0	<5
Social Work	55	10	<5	0	<5	24	5	0	0	0	5	<5	<5	72
Total	98	28	5	<5	6	39	9	59	5	<5	21	11	8	197

Table 5b - Referrals received by source and grounds of referral

	а	b	С	d	е	f	g	j	k	1	m	n	o	Total
Education	<5	0	0	0	0	0	0	0	0	<5	<5	<5	9	12
Health	<5	0	0	0	0	0	0	0	<5	<5	<5	0	0	6
Other	<5	<5	0	0	0	0	0	0	0	0	0	0	0	<5
PF	0	0	<5	0	0	0	0	0	0	0	0	0	0	<5
Police	44	22	0	<5	<10	21	<5	105	<5	0	37	9	0	236
Relative	<5	<5	0	0	0	0	0	0	0	0	0	<5	0	<5
Social Work	56	10	<5	0	<5	24	5	0	0	0	5	<5	<5	74
Total	108	34	5	<5	6	45	9	105	5	<5	45	15	11	336

Table 6a - Children and young people referred by source and age

	0	1	2	3	4	5	6	7	8	9	10	11	12	13	14	15	16+	Total
Education	0	0	0	0	0	<5	0	0	0	<5	0	<5	<5	<5	<5	<5	0	11
Health	0	0	<5	<5	0	0	0	0	0	0	0	0	0	0	<5	<5	0	5
Other	0	0	0	<5	<5	0	0	0	<5	0	0	0	0	0	0	0	0	<5
PF	0	0	0	0	0	0	0	0	0	0	0	0	<5	0	0	0	0	<5
Police	<5	<5	<5	8	<5	7	6	5	7	<5	9	5	9	14	25	27	<5	126
Relative	0	0	0	0	0	0	0	0	<5	0	0	<5	0	0	<5	<5	0	<5
Social Work	8	7	5	8	6	<5	8	5	<5	<5	<5	<5	<5	<5	<5	<5	0	72
Total	9	10	9	17	10	12	12	9	12	7	11	7	12	18	27	30	<5	197

Table 6b – Referrals received by age and source of referral

	0	1	2	3	4	5	6	7	8	9	10	11	12	13	14	15	16+	Total
Education	0	0	0	0	0	<5	0	0	0	<5	0	<5	<5	<5	<5	<5	0	12
Health	0	0	<5	<5	0	0	0	0	0	0	0	0	0	0	<5	<5	0	6
Other	0	0	0	<5	<5	0	0	0	<5	0	0	0	0	0	0	0	0	<5
PF	0	0	0	0	0	0	0	0	0	0	0	0	<5	0	0	0	0	<5
Police	<5	8	6	12	<5	9	7	5	8	<5	11	8	10	20	61	53	10	236
Relative	0	0	0	0	0	0	0	0	<5	0	0	<5	0	0	<5	<5	0	<10
Social Work	<10	<10	5	8	6	<5	8	6	<5	<5	<5	<5	<5	<5	<5	<5	0	74
Total	10	15	12	22	10	14	15	11	14	7	15	13	14	28	66	60	10	336

Table 7a - Children and young people referred by age and grounds of referral

	0	1	2	3	4	5	6	7	8	9	10	11	12	13	14	15	16+	Total
а	8	10	7	12	6	7	10	5	7	<5	8	<5	<5	<5	5	<5	0	98
b	<5	<5	<5	<5	<5	<5	<5	<5	5	<5	<5	<5	0	<5	<5	<5	0	28
С	<5	0	0	0	<5	0	<5	0	0	0	0	0	<5	0	0	0	0	5
d	0	0	0	<5	0	0	<5	<5	0	0	0	0	0	0	0	0	0	<5
е	0	0	<5	0	0	0	<5	0	0	0	0	0	0	0	<5	0	0	6
f	5	6	<5	5	<5	5	<5	<5	<5	<5	<5	<5	<5	<5	0	<5	0	39
g	0	0	0	<5	<5	<5	<5	0	<5	0	0	0	0	<5	<5	0	0	9
j	0	0	0	0	0	0	0	0	0	<5	<5	<5	7	9	20	19	<5	59
k	0	0	0	0	0	0	0	0	0	0	0	0	0	0	0	<5	<5	5
1	0	0	0	0	0	0	0	0	0	0	0	0	0	0	<5	<5	0	<5
m	0	0	0	0	0	0	0	0	<5	<5	<5	<5	<5	<5	7	7	<5	21
n	0	0	0	0	0	0	0	<5	0	0	0	<5	0	<5	<5	<5	<5	11
0	0	0	0	0	0	0	0	0	0	0	0	<5	0	<5	<5	<5	0	8
Total	9	10	9	17	10	12	12	9	12	7	11	7	12	18	27	30	<5	197

Table 7b - Referrals received by age and grounds of referral

	0	1	2	3	4	5	6	7	8	9	10	11	12	13	14	15	16+	Total
а	9	12	7	14	6	9	10	6	7	<5	8	<5	<5	<5	5	5	0	108
b	<5	<5	<5	<5	<5	<5	<5	<5	6	<5	<5	<5	0	<5	<5	<5	0	34
С	<5	0	0	0	<5	0	<5	0	0	0	0	0	<5	0	0	0	0	5
d	0	0	0	<5	0	0	<5	<5	0	0	0	0	0	0	0	0	0	<5
е	0	0	<5	0	0	0	<5	0	0	0	0	0	0	0	<5	0	0	6
f	5	7	<5	6	<5	5	<5	<5	<5	<5	<5	<5	<5	<5	0	<5	0	45
g	0	0	0	<5	<5	<5	<5	0	<5	0	0	0	0	<5	<5	0	0	9
j	0	0	0	0	0	0	0	0	0	<5	5	<5	8	14	41	29	<5	105
k	0	0	0	0	0	0	0	0	0	0	0	0	0	0	0	<5	<5	5
1	0	0	0	0	0	0	0	0	0	0	0	0	0	0	<5	<5	0	<5
m	0	0	0	0	0	0	0	0	<5	<5	<5	<5	<5	6	13	15	5	45
n	0	0	0	0	0	0	0	<5	0	0	0	<5	0	<5	5	<5	<5	15
0	0	0	0	0	0	0	0	0	0	0	0	<5	0	5	<5	<5	0	11
Total	10	15	12	22	10	14	15	11	14	7	15	13	14	28	66	60	10	336

Table 8 – Children and young people referred and referrals received by referral type

	Non-Offence	Offence	Total
Children	158	59	197
Referrals	231	105	336

Table 9a - Children and young people referred by gender and grounds of referral

	а	b	С	d	е	f	g	j	k	1	m	n	o	Total
Female	44	13	<5	<5	<5	19	7	10	<5	<5	12	7	<5	83
Male	54	15	<5	<5	<5	20	<5	49	<5	<5	9	<5	<5	114
Total	98	28	5	<5	6	39	9	59	5	<5	21	11	8	197

Table 9b - Referrals received by gender and grounds of referral

	а	b	С	d	е	f	g	j	k	1	m	n	o	Total
Female	50	14	<5	<5	<5	21	7	15	<5	<5	34	10	6	141
Male	58	20	<5	<5	<5	24	<5	90	<5	<5	11	5	5	195
Total	108	34	5	<5	6	45	9	105	5	<5	45	15	11	336

Table 10a - Children and young people referred by gender and age

	0	1	2	3	4	5	6	7	8	9	10	11	12	13	14	15	16+	Total
Female	5	<5	<5	11	7	8	7	<5	<5	<5	5	<5	5	7	8	11	<5	83
Male	<5	6	6	6	<5	<5	5	<10	9	5	6	<5	7	11	19	19	<5	114
Total	9	10	9	17	10	12	12	9	12	7	11	7	12	18	27	30	<5	197

Table 10b - Referrals received by gender and age

	0	1	2	3	4	5	6	7	8	9	10	11	12	13	14	15	16+	Total
Female	5	7	<5	13	7	10	10	<5	<5	<5	5	6	5	11	21	26	6	141
Male	5	8	9	9	<5	<5	5	<15	11	5	10	7	9	17	45	34	<5	195
Total	10	15	12	22	10	14	15	11	14	7	15	13	14	28	66	60	10	336

Table 11 - Joint reports received (not in custody)

Referrals		Children	
1	6		14

Table 12 - Children and young people and referrals with reporter's decisions by decision

Online Statistics (LA)

	Arrange a Children's Hearing (on new grounds)	No Hearing - diversion to other measures	No Hearing - family have taken action	No Hearing - insufficient evidence to proceed	No Hearing - measures already in place	No Hearing - refer to local authority	No indication of a need for compulsory measures
Children	84	<5	14	22	52	70	91
Referrals	103	5	14	30	120	93	117

Tot	al
	259
	461

Table 13 - Children's hearings and pre hearing panels held

Hearing	PHP
564	65

Table 14 - Children and young people with Children's Hearings' decisions

Accepted/ Established - Discharged	Compulsory Supervision Order Made	Denied - Discharged	Total
<5	63	<5	67

Table 15 - Compulsory Supervision Orders

Cł	nildren with CSOs made	Children with CSOs terminated	Children with CSOs at year end
	63	54	156

Table 16 - Children and young people with Child Protection Orders




Table 17 - Interim Orders made

Interim Orders	Children
256	69

Table 18a - Proof applications determined

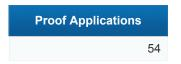


Table 18b - Children and young people with appeals



Table 19 - Children and young people subject to non-disclosure orders at year end

ND CSO Children	ND interim order children	Total children
21	<5	23

Table 1 - Children and young people referred and referrals received by gender

	Female	Male	
Children	258	325	
Referrals	400	622	

Total
583
1,022

Table 2 - Children and young people referred and referrals received by source of referral

		Court	Education	Health	Other	PF	Police	Relative	Reporter	Social Work	Total
Child	dren	21	23	<5	<5	10	450	14	<5	115	583
Refe	rrals	21	23	<5	<5	23	807	15	<5	125	1,022

Table 3 - Children and young people referred and referrals received by ground of referral

	а	b	С	d	е	f	g	h	j	k	1	m	n	o	T
Children	187	61	21	18	78	102	14	<5	132	6	<5	71	25	19	
Referrals	213	65	21	18	85	128	14	<5	312	6	<5	144	32	19	

Total	
583	
1,022	

Table 4 - Children and young people referred and referrals received by age

	0	1	2	3	4	5	6	7	8	9	10	11	12	13	14	15	16+
Children	46	35	27	29	26	30	34	26	34	36	19	30	31	53	66	71	30
Referrals	70	39	34	35	34	34	38	28	36	44	22	45	65	90	129	134	145

Total
583
1,022

Table 5a - Children and young people referred by source and grounds of referral

	а	b	С	d	е	f	g	h	j	k	1	m	n	o	Total
Court	8	8	<5	0	<5	5	0	0	0	0	0	0	0	0	21
Education	<5	0	0	0	0	0	0	0	0	0	0	<5	5	14	23
Health	<5	0	0	0	0	0	0	0	0	0	0	0	0	0	<5
Other	<5	0	0	0	<5	0	0	0	0	0	0	0	0	0	<5
PF	0	0	0	0	0	0	0	0	10	0	0	0	0	0	10
Police	87	48	16	17	67	89	11	0	128	6	<5	62	17	5	450
Relative	9	<5	0	0	<5	0	0	0	0	0	0	<5	<5	0	14
Reporter	<5	0	0	0	0	0	0	0	0	0	0	<5	0	0	<5
Social Work	91	<5	<5	<5	<5	13	<5	<5	0	0	0	6	<5	0	115
Total	187	61	21	18	78	102	14	<5	132	6	<5	71	25	19	583

Table 5b - Referrals received by source and grounds of referral

	а	b	С	d	е	f	g	h	j	k	1	m	n	o	Total
Court	8	<10	<5	0	<5	5	0	0	0	0	0	0	0	0	21
Education	<5	0	0	0	0	0	0	0	0	0	0	<5	5	14	23
Health	<5	0	0	0	0	0	0	0	0	0	0	0	0	0	<5
Other	<5	0	0	0	<5	0	0	0	0	0	0	0	0	0	<5
PF	0	0	0	0	0	0	0	0	23	0	0	0	0	0	23
Police	92	51	16	<20	73	110	11	0	289	6	<5	132	24	5	807
Relative	9	<5	0	0	<5	0	0	0	0	0	0	<5	<5	0	15
Reporter	<5	0	0	0	0	0	0	0	0	0	0	<5	0	0	<5
Social Work	95	5	<5	<5	<5	13	<5	<5	0	0	0	6	<5	0	125
Total	213	65	21	18	85	128	14	<5	312	6	<5	144	32	19	1,022

Table 6a - Children and young people referred by source and age

	0	1	2	3	4	5	6	7	8	9	10	11	12	13	14	15	16+	Total
Court	5	<5	<5	<5	<5	<5	<5	<5	<5	<5	0	<5	0	0	0	0	0	21
Education	0	0	0	0	0	0	<5	0	<5	0	<5	<5	<5	<5	10	<5	0	23
Health	0	0	<5	0	0	<5	0	0	0	0	0	0	0	0	0	0	0	<5
Other	0	0	<5	0	0	0	0	<5	0	0	0	<5	0	0	0	0	0	<5
PF	0	0	0	0	0	0	0	0	0	0	0	0	0	0	<5	<5	6	10
Police	28	22	19	25	20	22	28	16	23	21	16	20	29	44	56	62	29	450
Relative	<5	<5	<5	0	<5	<5	<5	<5	<5	<5	0	0	0	<5	<5	0	0	14
Reporter	0	<5	0	0	0	<5	0	0	0	0	0	0	0	0	0	0	<5	<5
Social Work	21	8	6	6	6	<5	<5	7	8	15	5	6	<5	8	6	<5	0	115
Total	46	35	27	29	26	30	34	26	34	36	19	30	31	53	66	71	30	583

Table 6b – Referrals received by age and source of referral

	0	1	2	3	4	5	6	7	8	9	10	11	12	13	14	15	16+	Total
Court	5	<5	<5	<5	<5	<5	<5	<5	<5	<5	0	<5	0	0	0	0	0	21
Education	0	0	0	0	0	0	<5	0	<5	0	<5	<5	<5	<5	10	<5	0	23
Health	0	0	<5	0	0	<5	0	0	0	0	0	0	0	0	0	0	0	<5
Other	0	0	<5	0	0	0	0	<5	0	0	0	<5	0	0	0	0	0	<5
PF	0	0	0	0	0	0	0	0	0	0	0	0	0	0	<5	<5	<20	23
Police	39	25	22	27	25	25	31	18	23	26	16	33	59	78	111	124	125	807
Relative	<5	<5	<5	0	<5	<5	<5	<5	<5	<5	0	0	0	<5	<5	0	0	15
Reporter	0	<5	0	0	0	<5	0	0	0	0	0	0	0	0	0	0	<5	<5
Social Work	24	8	7	<10	6	<5	<5	7	9	16	<10	7	<5	9	6	<5	0	125
Total	70	39	34	35	34	34	38	28	36	44	22	45	65	90	129	134	145	1,022

Table 7a - Children and young people referred by age and grounds of referral

	0	1	2	3	4	5	6	7	8	9	10	11	12	13	14	15	16+	Total
а	29	13	11	8	9	14	15	12	13	17	9	10	<5	15	5	7	<5	187
b	<5	<5	<5	6	5	<5	<5	<5	<5	<5	<5	7	6	6	<5	<5	<5	61
С	<5	<5	<5	<5	<5	<5	0	<5	<5	0	<5	<5	<5	0	0	<5	0	21
d	<5	<5	<5	0	0	<5	<5	<5	<5	<5	<5	<5	<5	<5	<5	0	0	18
е	7	7	5	5	6	<5	6	6	6	<5	<5	<5	7	5	<5	<5	<5	78
f	15	10	9	12	9	7	8	5	10	5	<5	<5	<5	<5	<5	<5	0	102
g	<5	<5	0	<5	<5	0	<5	<5	<5	<5	<5	0	<5	0	0	0	<5	14
h	0	0	0	0	0	0	0	0	0	0	0	0	0	0	<5	0	0	<5
j	0	0	0	0	0	0	0	0	0	<5	<5	6	7	23	37	46	23	132
k	0	0	0	0	0	0	0	0	0	0	0	0	0	<5	<5	<5	0	6
1	0	0	0	0	0	0	0	0	0	0	0	0	0	0	<5	0	<5	<5
m	0	0	0	0	0	0	<5	0	<5	<5	<5	<5	7	8	20	13	17	71
n	0	0	0	0	0	0	0	0	0	<5	0	<5	<5	<5	8	<5	7	25
0	0	0	0	0	0	<5	<5	<5	<5	<5	0	<5	<5	<5	6	<5	0	19
Total	46	35	27	29	26	30	34	26	34	36	19	30	31	53	66	71	30	583

Table 7b - Referrals received by age and grounds of referral

	0	1	2	3	4	5	6	7	8	9	10	11	12	13	14	15	16+	Total
а	35	13	14	10	10	16	16	12	13	20	10	12	<5	15	5	7	<5	213
b	<5	<5	<5	6	5	<5	<5	<5	<5	5	<5	7	6	7	<5	<5	<5	65
С	<5	<5	<5	<5	<5	<5	0	<5	<5	0	<5	<5	<5	0	0	<5	0	21
d	<5	<5	<5	0	0	<5	<5	<5	<5	<5	<5	<5	<5	<5	<5	0	0	18
е	7	8	5	5	6	5	6	7	6	<5	<5	<5	9	5	<5	5	<5	85
f	23	12	10	12	12	7	10	5	11	6	<5	5	5	<5	<5	<5	0	128
g	<5	<5	0	<5	<5	0	<5	<5	<5	<5	<5	0	<5	0	0	0	<5	14
h	0	0	0	0	0	0	0	0	0	0	0	0	0	0	<5	0	0	<5
j	0	0	0	0	0	0	0	0	0	<5	<5	7	22	47	72	85	73	312
k	0	0	0	0	0	0	0	0	0	0	0	0	0	<5	<5	<5	0	6
1	0	0	0	0	0	0	0	0	0	0	0	0	0	0	<5	0	<5	<5
m	0	0	0	0	0	0	<5	0	<5	<5	<5	7	12	11	27	24	55	144
n	0	0	0	0	0	0	0	0	0	<5	0	<5	<5	<5	10	<5	12	32
0	0	0	0	0	0	<5	<5	<5	<5	<5	0	<5	<5	<5	6	<5	0	19
Total	70	39	34	35	34	34	38	28	36	44	22	45	65	90	129	134	145	1,022

Table 8 – Children and young people referred and referrals received by referral type

	Non-Offence	Offence	Total
Children	502	132	58
Referrals	711	311	1,02

Table 9a - Children and	vouna people	referred by gender	r and grounds of referral
i abic ba Gilliai cii alia	young people	I CICII CA DY MCIIAC	alla giballas di icicilal

	а	b	С	d	е	f	g	h	j	k	1	m	n	o	Total
Female	93	27	11	8	37	48	9	0	32	<5	<5	35	12	7	258
Male	94	34	10	10	41	54	5	<5	100	<5	<5	36	13	12	325
Total	187	61	21	18	78	102	14	<5	132	6	<5	71	25	19	583

583

1,022

Table 9b - Referrals received by gender and grounds of referral

	а	b	С	d	е	f	g	h	j	k	1	m	n	o	Total
Female	104	31	11	8	39	61	9	0	56	<5	<5	79	14	7	400
Male	109	34	10	10	46	67	5	<5	256	<5	<5	65	18	12	622
Total	213	65	21	18	85	128	14	<5	312	6	<5	144	32	19	1,022

Table 10a - Children and young people referred by gender and age

	0	1	2	3	4	5	6	7	8	9	10	11	12	13	14	15	16+	Total
Female	28	16	16	13	11	10	16	8	16	19	7	7	11	30	25	23	13	258
Male	18	19	11	16	15	20	18	18	18	17	12	23	20	23	41	48	17	325
Total	46	35	27	29	26	30	34	26	34	36	19	30	31	53	66	71	30	583

Table 10b - Referrals received by gender and age

	0	1	2	3	4	5	6	7	8	9	10	11	12	13	14	15	16+	Total
Female	43	19	21	16	16	10	16	9	16	23	8	7	22	39	42	41	52	400
Male	27	20	13	19	18	24	22	19	20	21	14	38	43	51	87	93	93	622
Total	70	39	34	35	34	34	38	28	36	44	22	45	65	90	129	134	145	1,022

Table 11 - Joint reports received (not in custody)

Referrals	Children
141	58

Table 12 - Children and young people and referrals with reporter's decisions by decision

	Arrange a Children's Hearing (on new grounds)	No Hearing - diversion to other measures	No Hearing - family have taken action	No Hearing - insufficient evidence to proceed	No Hearing - measures already in place	No Hearing - refer to local authority	No indication of a need for compulsory measures
Children	137	13	33	25	156	97	181
Referrals	174	17	37	30	443	120	217

Total	
5	48
1,0	22

Table 13 - Children's hearings and pre hearing panels held

Hearing	PHP
1,248	166

Table 14 - Children and young people with Children's Hearings' decisions

Accepted/ Established - Discharged	Compulsory Supervision Order Made	Considered in Review Disposal	Denied - Discharged	Total
19	129	12	9	161

Table 15 - Compulsory Supervision Orders

Children with CSOs made	Children with CSOs terminated	Children with CSOs at year end
129	118	327

Table 16 - Children and young people with Child Protection Orders



Table 17 - Interim Orders made

Interim Orders	Children
351	80

Table 18a - Proof applications determined



Table 18b - Children and young people with appeals



Table 19 - Children and young people subject to non-disclosure orders at year end

ND CSO Children	ND interim order children	Total children
23	<5	24

Table 1 - Children and young people referred and referrals received by gender

Total

411 577

	Female	Male	
Children	178	233	
Referrals	230	347	

Table 2 - Children and young people referred and referrals received by source of referral

	Court	Education	Health	Other	PF	Police	Relative	Reporter	Social Work	Total
Children	5	25	<5	9	<5	133	5	<5	248	411
Referrals	5	25	<5	9	<5	260	5	<5	267	577

Table 3 - Children and young people referred and referrals received by ground of referral

	а	b	С	d	е	f	g	h	i	j	m	n	o	Total
Children	212	30	13	7	13	48	<5	5	<5	96	24	10	17	411
Referrals	226	32	13	7	13	50	<5	5	<5	221	25	10	17	577

Table 4 - Children and young people referred and referrals received by age

	0	1	2	3	4	5	6	7	8	9	10	11	12	13	14	15	16+
Children	69	21	20	19	15	20	17	9	16	23	15	20	25	37	45	50	14
Referrals	73	21	23	19	18	21	17	10	18	26	16	21	36	57	72	95	34

Total
411
577

Table 5a - Children and young people referred by source and grounds of referral

	а	b	С	d	е	f	g	h	i	j	m	n	o	Total
Court	<5	0	0	0	0	0	0	0	0	<5	0	0	0	5
Education	<5	0	0	0	0	0	0	0	0	0	8	5	13	25
Health	<5	0	0	0	0	0	0	0	0	0	<5	0	0	<5
Other	5	0	0	<5	0	<5	0	0	0	0	0	0	0	9
PF	0	0	0	0	0	0	0	0	0	<5	0	0	0	<5
Police	9	15	5	<5	<5	0	<5	<5	0	95	<5	0	0	133
Relative	<5	0	0	0	0	<5	0	0	0	0	0	<5	<5	5
Reporter	<5	0	0	0	0	0	0	0	0	0	0	<5	0	<5
Social Work	186	15	8	<5	10	43	0	<5	<5	0	12	<5	<5	248
Total	212	30	13	7	13	48	<5	5	<5	96	24	10	17	411

Table 5b - Referrals received by source and grounds of referral

	а	b	С	d	е	f	g	h	i	j	m	n	o	Total
Court	<5	0	0	0	0	0	0	0	0	<5	0	0	0	5
Education	<5	0	0	0	0	0	0	0	0	0	8	5	13	25
Health	<5	0	0	0	0	0	0	0	0	0	<5	0	0	<5
Other	5	0	0	<5	0	<5	0	0	0	0	0	0	0	9
PF	0	0	0	0	0	0	0	0	0	<5	0	0	0	<5
Police	9	16	5	<5	<5	0	<5	<5	0	219	<5	0	0	260
Relative	<5	0	0	0	0	<5	0	0	0	0	0	<5	<5	5
Reporter	<5	0	0	0	0	0	0	0	0	0	0	<5	0	<5
Social Work	199	16	8	<5	10	45	0	<5	<5	0	13	<5	<5	267
Total	226	32	13	7	13	50	<5	5	<5	221	25	10	17	577

Table 6a - Children and young people referred by source and age

	0	1	2	3	4	5	6	7	8	9	10	11	12	13	14	15	16+	Total
Court	<5	0	0	0	0	0	0	0	0	0	<5	0	0	0	0	<5	0	5
Education	0	0	0	0	0	<5	<5	0	<5	0	<5	<5	<5	7	7	<5	0	25
Health	0	0	0	<5	0	0	0	0	0	0	0	<5	0	0	0	0	0	<5
Other	<5	0	0	0	0	<5	<5	0	<5	<5	0	0	<5	<5	0	<5	0	9
PF	0	0	0	0	0	0	0	0	0	0	0	0	0	0	0	<5	0	<5
Police	0	<5	<5	<5	<5	<5	<5	<5	<5	5	5	6	12	21	26	41	13	133
Relative	0	0	0	0	0	<5	0	0	0	<5	0	0	<5	<5	<5	0	0	5
Reporter	<5	0	<5	0	0	0	0	0	0	0	0	0	<5	0	0	0	0	<5
Social Work	64	20	17	16	13	16	12	8	11	17	8	13	11	9	14	<5	<5	248
Total	69	21	20	19	15	20	17	9	16	23	15	20	25	37	45	50	14	411

Table 6b – Referrals received by age and source of referral

	0	1	2	3	4	5	6	7	8	9	10	11	12	13	14	15	16+	Total
Court	<5	0	0	0	0	0	0	0	0	0	<5	0	0	0	0	<5	0	5
Education	0	0	0	0	0	<5	<5	0	<5	0	<5	<5	<5	7	<10	<5	0	25
Health	0	0	0	<5	0	0	0	0	0	0	0	<5	0	0	0	0	0	<5
Other	<5	0	0	0	0	<5	<5	0	<5	<5	0	0	<5	<5	0	<5	0	9
PF	0	0	0	0	0	0	0	0	0	0	0	0	0	0	0	<5	0	<5
Police	0	<5	<5	<5	<5	<5	<5	<5	<5	6	5	6	19	39	49	83	<35	260
Relative	0	0	0	0	0	<5	0	0	0	<5	0	0	<5	<5	<5	0	0	5
Reporter	<5	0	<5	0	0	0	0	0	0	0	0	0	<5	0	0	0	0	<5
Social Work	68	<25	19	16	15	16	12	8	11	18	9	13	13	9	15	<5	<5	267
Total	73	21	23	19	18	21	17	10	18	26	16	21	36	57	72	95	34	577

Table 7a - Children and young people referred by age and grounds of referral

	0	1	2	3	4	5	6	7	8	9	10	11	12	13	14	15	16+	Total
а	58	17	16	14	13	15	10	8	10	16	10	9	6	7	7	<5	<5	212
b	<5	<5	<5	<5	<5	<5	<5	0	<5	<5	<5	<5	<5	<5	<5	<5	<5	30
С	6	0	0	0	0	0	<5	0	0	0	<5	0	<5	<5	<5	<5	0	13
d	<5	0	<5	<5	0	0	0	<5	<5	0	<5	0	<5	0	0	0	0	7
е	<5	0	<5	0	<5	<5	<5	<5	<5	<5	<5	<5	<5	0	0	0	0	13
f	14	<5	<5	<5	<5	<5	<5	<5	<5	<5	0	<5	<5	<5	<5	<5	0	48
g	0	0	<5	0	0	0	0	0	0	0	0	0	0	0	0	0	0	<5
h	0	0	0	0	0	0	0	0	0	0	0	0	<5	<5	<5	0	0	5
i	0	0	0	0	0	0	0	0	0	0	0	0	0	<5	0	0	0	<5
j	0	0	0	0	0	0	0	0	<5	<5	<5	<5	10	19	23	40	12	96
m	0	0	0	0	0	<5	<5	0	<5	0	0	<5	<5	<5	8	6	0	24
n	0	0	0	0	0	0	<5	0	0	0	0	<5	<5	<5	<5	<5	0	10
o	0	0	0	0	0	<5	0	0	<5	<5	0	<5	<5	<5	6	<5	0	17
Total	69	21	20	19	15	20	17	9	16	23	15	20	25	37	45	50	14	411

Table 7b - Referrals received by age and grounds of referral

	0	1	2	3	4	5	6	7	8	9	10	11	12	13	14	15	16+	Total
а	61	17	18	14	14	15	10	8	10	16	11	9	7	7	7	<5	<5	226
b	<5	<5	<5	<5	<5	<5	<5	0	<5	<5	<5	<5	<5	<5	<5	<5	<5	32
С	6	0	0	0	0	0	<5	0	0	0	<5	0	<5	<5	<5	<5	0	13
d	<5	0	<5	<5	0	0	0	<5	<5	0	<5	0	<5	0	0	0	0	7
е	<5	0	<5	0	<5	<5	<5	<5	<5	<5	<5	<5	<5	0	0	0	0	13
f	15	<5	<5	<5	<5	<5	<5	<5	<5	<5	0	<5	<5	<5	<5	<5	0	50
g	0	0	<5	0	0	0	0	0	0	0	0	0	0	0	0	0	0	<5
h	0	0	0	0	0	0	0	0	0	0	0	0	<5	<5	<5	0	0	5
i	0	0	0	0	0	0	0	0	0	0	0	0	0	<5	0	0	0	<5
j	0	0	0	0	0	0	0	0	<5	<5	<5	<5	17	35	46	83	31	221
m	0	0	0	0	0	<5	<5	0	<5	0	0	<5	<5	<5	9	6	0	25
n	0	0	0	0	0	0	<5	0	0	0	0	<5	<5	<5	<5	<5	0	10
0	0	0	0	0	0	<5	0	0	<5	<5	0	<5	<5	<5	6	<5	0	17
Total	73	21	23	19	18	21	17	10	18	26	16	21	36	57	72	95	34	577

Table 8 – Children and young people referred and referrals received by referral type

	Non-Offence	Offence	Total
Children	326	95	411
Referrals	357	220	577

Table 9a - Children and young people referred by gender and grounds of referral

	а	b	С	d	е	f	g	h	i	j	m	n	o	Total
Female	110	14	9	<5	7	23	0	<5	<5	21	13	<5	7	178
Male	102	16	<5	<5	6	25	<5	<5	0	75	11	6	10	233
Total	212	30	13	7	13	48	<5	5	<5	96	24	10	17	411

Table 9b - Referrals received by gender and grounds of referral

	а	b	С	d	е	f	g	h	i	j	m	n	o	Total
Female	118	16	9	<5	7	24	0	<5	<5	51	14	<5	7	230
Male	108	16	<5	<5	6	26	<5	<5	0	170	11	6	10	347
Total	226	32	13	7	13	50	<5	5	<5	221	25	10	17	577

Table 10a - Children and young people referred by gender and age

	0	1	2	3	4	5	6	7	8	9	10	11	12	13	14	15	16+	Total
Female	40	7	10	7	8	8	7	<5	7	13	8	7	8	15	17	18	<5	178
Male	29	14	10	12	7	12	10	5	9	10	7	13	17	22	28	32	10	233
Total	69	21	20	19	15	20	17	9	16	23	15	20	25	37	45	50	14	411

Table 10b - Referrals received by gender and age

	0	1	2	3	4	5	6	7	8	9	10	11	12	13	14	15	16+	Total
Female	44	7	13	7	8	9	7	<5	8	14	8	7	9	23	24	33	5	230
Male	29	14	10	12	10	12	10	6	10	12	8	14	27	34	48	62	29	347
Total	73	21	23	19	18	21	17	10	18	26	16	21	36	57	72	95	34	577

Table 11 - Joint reports received (not in custody)

Referrals	Children
63	38

Table 12 - Children and young people and referrals with reporter's decisions by decision

	Arrange a Children's Hearing (on new grounds)	No Hearing - diversion to other measures	No Hearing - family have taken action	No Hearing - insufficient evidence to proceed	No Hearing - measures already in place	No Hearing - refer to local authority	No indication of a need for compulsory measures
Children	168	<5	9	18	52	141	74
Referrals	192	<5	10	19	129	163	89

Total
413
596

Table 13 - Children's hearings and pre hearing panels held

Hearing	PHP
1,531	178

Table 14 - Children and young people with Children's Hearings' decisions

Accepted/ Established - Discharged	Compulsory Supervision Order Made	Considered in Review Disposal	Denied - Discharged	Total
11	169	<5	<5	183

Table 15 - Compulsory Supervision Orders

Children with CSOs made	Children with CSOs terminated	Children with CSOs at year end
169	174	395

Table 16 - Children and young people with Child Protection Orders




Table 17 - Interim Orders made

Interim Orders	Children
480	151

Table 18a - Proof applications determined

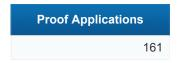


Table 18b - Children and young people with appeals



Table 19 - Children and young people subject to non-disclosure orders at year end

ND CSO Children	ND interim order children	Total children
28	<5	32

Table 1 - Children and young people referred and referrals received by gender

	Female	Male	
Children	425	429	
Referrals	683	681	

Total	
854	ļ
1,364	ļ

Table 2 - Children and young people referred and referrals received by source of referral

	Court	Education	Health	Other	PF	Police	Relative	Reporter	Social Work	Total
Children	<5	57	<5	<5	6	737	<5	<5	102	854
Referrals	<5	62	<5	<5	6	1,180	<5	<5	107	1,364

Table 3 - Children and young people referred and referrals received by ground of referral

	а	b	С	d	е	f	g	h	i	j	k	1	m	n	o	Total
Children	272	145	39	45	232	50	21	10	<5	99	19	8	83	75	57	854
Referrals	307	165	39	48	254	55	21	23	5	223	19	9	143	111	62	1,364

Table 4 - Children and young people referred and referrals received by age

	0	1	2	3	4	5	6	7	8	9	10	11	12	13	14	15	16+	Total
Children	51	35	34	47	41	48	44	52	51	47	25	54	68	82	118	111	18	854
Referrals	65	40	40	57	44	50	50	58	57	49	37	78	98	164	217	200	60	1,364

Table 5a - Children and young people referred by source and grounds of referral

	а	b	С	d	е	f	g	h	i	j	k	1	m	n	o	Total
Court	<5	<5	0	0	0	0	0	0	0	0	0	0	0	0	0	<5
Education	9	<5	0	0	0	0	0	0	0	0	0	0	6	<5	44	57
Health	0	<5	0	0	0	0	0	0	0	0	0	0	0	0	0	<5
Other	<5	0	0	0	<5	0	0	0	0	0	0	0	<5	0	0	<5
PF	0	<5	0	0	0	0	0	0	0	<5	0	0	<5	0	0	6
Police	200	118	34	41	223	29	20	10	<5	98	18	7	77	72	11	737
Relative	<5	0	0	0	0	<5	0	0	0	0	0	0	0	0	0	<5
Reporter	<5	0	0	0	0	0	0	0	0	0	0	0	0	0	0	<5
Social Work	67	20	5	<5	8	21	<5	<5	0	0	<5	<5	0	5	<5	102
Total	272	145	39	45	232	50	21	10	<5	99	19	8	83	75	57	854

Table 5b - Referrals received by source and grounds of referral

	а	b	С	d	е	f	g	h	i	j	k	1	m	n	o	Total
Court	<5	<5	0	0	0	0	0	0	0	0	0	0	0	0	0	<5
Education	9	<5	0	0	0	0	0	0	0	0	0	0	6	<5	47	62
Health	0	<5	0	0	0	0	0	0	0	0	0	0	0	0	0	<5
Other	<5	0	0	0	<5	0	0	0	0	0	0	0	<5	0	0	<5
PF	0	<5	0	0	0	0	0	0	0	<5	0	0	<5	0	0	6
Police	222	135	34	44	245	33	<25	<25	5	221	<20	<10	135	103	11	1,180
Relative	<5	0	0	0	0	<5	0	0	0	0	0	0	0	0	0	<5
Reporter	<5	0	0	0	0	0	0	0	0	0	0	0	0	0	0	<5
Social Work	71	20	5	<5	<10	<25	<5	<5	0	0	<5	<5	0	5	<5	107
Total	307	165	39	48	254	55	21	23	5	223	19	9	143	111	62	1,364

Table 6a - Children and young people referred by source and age

	0	1	2	3	4	5	6	7	8	9	10	11	12	13	14	15	16+	Total
Court	<5	0	0	0	0	0	0	0	0	0	0	0	0	0	0	0	0	<5
Education	0	0	0	<5	0	<5	<5	<5	<5	0	0	<5	9	12	15	11	0	57
Health	0	0	0	0	0	0	0	0	0	0	0	0	<5	0	0	0	0	<5
Other	0	0	0	0	0	0	0	<5	0	0	0	0	0	0	<5	0	<5	<5
PF	0	<5	0	<5	0	<5	0	0	0	0	0	0	0	0	<5	<5	<5	6
Police	34	28	31	38	37	36	39	42	46	43	20	50	60	69	101	100	18	737
Relative	<5	<5	0	0	0	0	0	0	0	0	0	0	0	0	0	0	0	<5
Reporter	0	0	0	0	0	0	0	0	0	0	0	0	<5	0	0	0	0	<5
Social Work	19	6	<5	9	<5	9	<5	8	5	<5	5	<5	5	10	7	<5	0	102
Total	51	35	34	47	41	48	44	52	51	47	25	54	68	82	118	111	18	854

Table 6b – Referrals received by age and source of referral

	0	1	2	3	4	5	6	7	8	9	10	11	12	13	14	15	16+	Total
Court	<5	0	0	0	0	0	0	0	0	0	0	0	0	0	0	0	0	<5
Education	0	0	0	<5	0	<5	<5	<5	<5	0	0	<5	10	13	15	11	0	62
Health	0	0	0	0	0	0	0	0	0	0	0	0	<5	0	0	0	0	<5
Other	0	0	0	0	0	0	0	<5	0	0	0	0	0	0	<5	0	<5	<5
PF	0	<5	0	<5	0	<5	0	0	0	0	0	0	0	0	<5	<5	<5	6
Police	40	31	37	45	40	38	45	46	51	45	32	72	81	141	193	185	58	1,180
Relative	<5	<5	0	0	0	0	0	0	0	0	0	0	0	0	0	0	0	<5
Reporter	0	0	0	0	0	0	0	0	0	0	0	0	<5	0	0	0	0	<5
Social Work	22	7	<5	10	<5	9	<5	8	<10	<5	5	<5	5	10	7	<5	0	107
Total	65	40	40	57	44	50	50	58	57	49	37	78	98	164	217	200	60	1,364

Table 7a - Children and young people referred by age and grounds of referral

	0	1	2	3	4	5	6	7	8	9	10	11	12	13	14	15	16+	Total
а	27	20	18	26	19	22	20	18	16	11	13	14	26	10	12	9	<5	272
b	7	<5	7	10	5	10	5	7	8	10	6	10	7	13	19	19	<5	145
С	<5	<5	<5	<5	<5	<5	<5	<5	<5	6	0	<5	<5	<5	<5	<5	0	39
d	<5	<5	<5	5	<5	<5	9	<5	<5	<5	<5	<5	<5	<5	0	0	0	45
е	11	10	10	9	13	12	9	20	18	18	5	19	15	14	27	21	<5	232
f	16	<5	<5	<5	<5	7	<5	<5	<5	<5	<5	<5	<5	<5	0	0	0	50
g	0	<5	0	<5	<5	<5	<5	<5	<5	<5	0	<5	0	<5	0	<5	0	21
h	0	0	0	0	0	0	0	0	0	0	0	0	<5	<5	5	<5	<5	10
i	0	0	0	0	0	0	0	0	0	0	0	0	0	<5	<5	0	0	<5
j	0	0	0	0	0	0	0	0	<5	<5	<5	6	14	19	28	30	11	99
k	0	0	0	0	0	0	0	0	0	0	0	<5	<5	<5	10	<5	<5	19
1	0	0	0	0	0	0	0	0	0	0	0	0	<5	0	<5	<5	<5	8
m	0	0	0	0	0	0	0	0	0	<5	<5	<5	7	16	22	32	6	83
n	0	0	0	0	0	0	0	<5	<5	<5	<5	<5	8	17	15	22	<5	75
0	0	0	0	0	0	0	<5	<5	<5	<5	0	<5	10	16	15	11	0	57
Total	51	35	34	47	41	48	44	52	51	47	25	54	68	82	118	111	18	854

Table 7b - Referrals received by age and grounds of referral

	0	1	2	3	4	5	6	7	8	9	10	11	12	13	14	15	16+	Total
а	32	22	20	31	19	22	21	19	17	11	16	16	27	11	12	<15	<5	30
b	9	<5	8	11	5	10	6	7	10	10	7	13	7	16	21	19	<5	16
С	<5	<5	<5	<5	<5	<5	<5	<5	<5	6	0	<5	<5	<5	<5	<5	0	39
d	<5	<5	<5	6	<5	<5	9	<5	<5	<5	<5	<5	<5	<5	0	0	0	48
е	12	<15	10	10	13	12	10	21	19	18	6	22	17	15	34	24	<5	254
f	19	<5	5	<5	<5	7	<5	<5	<5	<5	<5	<5	<5	<5	0	0	0	5
g	0	<5	0	<5	<5	<5	<5	<5	<5	<5	0	<5	0	<5	0	<5	0	2
h	0	0	0	0	0	0	0	0	0	0	0	0	<5	5	10	<5	<5	23
i	0	0	0	0	0	0	0	0	0	0	0	0	0	<5	<5	0	0	!
j	0	0	0	0	0	0	0	0	<5	<5	<5	12	16	42	52	57	39	223
k	0	0	0	0	0	0	0	0	0	0	0	<5	<5	<5	10	<5	<5	19
L	0	0	0	0	0	0	0	0	0	0	0	0	<5	0	<5	5	<5	9
m	0	0	0	0	0	0	0	0	0	<5	<5	5	10	23	44	46	10	143
n	0	0	0	0	0	0	0	<5	<5	<5	5	8	9	29	19	31	<5	111
0	0	0	0	0	0	0	<5	<5	<5	<5	0	<5	11	17	16	11	0	62
Total	65	40	40	57	44	50	50	58	57	49	37	78	98	164	217	200	60	1,364

Table 8 – Children and young people referred and referrals received by referral type

	Non-Offence	Offence	Total
Children	807	100	854
Referrals	1,139	225	1,364

Table 9a - Children and young people referred by gender and grounds of referral

	а	b	С	d	е	f	g	h	i	j	k	1	m	n	o	Total
Female	134	82	16	21	130	23	12	6	<5	23	12	<5	44	34	32	425
Male	138	63	23	24	102	27	9	<5	0	76	7	5	39	41	25	429
Total	272	145	39	45	232	50	21	10	<5	99	19	8	83	75	57	854

Table 9b - Referrals received by gender and grounds of referral

	а	b	С	d	е	f	g	h	i	j	k	1	m	n	o	Total
Female	147	95	16	23	143	25	12	15	5	81	12	<5	81	48	34	683
Male	160	70	23	25	111	30	9	8	0	142	7	6	62	63	28	681
Total	307	165	39	48	254	55	21	23	5	223	19	9	143	111	62	1,364

Table 10a - Children and young people referred by gender and age

	0	1	2	3	4	5	6	7	8	9	10	11	12	13	14	15	16+	Total
Female	21	11	16	25	20	24	22	29	26	25	12	21	29	43	66	65	10	425
Male	30	24	18	22	21	24	22	23	25	22	13	33	39	39	52	46	8	429
Total	51	35	34	47	41	48	44	52	51	47	25	54	68	82	118	111	18	854

Table 10b - Referrals received by gender and age

	0	1	2	3	4	5	6	7	8	9	10	11	12	13	14	15	16+	Total
Female	26	13	19	29	22	25	27	33	30	25	16	24	36	93	110	118	37	683
Male	39	27	21	28	22	25	23	25	27	24	21	54	62	71	107	82	23	681
Total	65	40	40	57	44	50	50	58	57	49	37	78	98	164	217	200	60	1,364

Table 11 - Joint reports received (not in custody)

Referrals	Children
106	52

Table 12 - Children and young people and referrals with reporter's decisions by decision

	Arrange a Children's Hearing (on new grounds)	No Hearing - diversion to other measures	No Hearing - family have taken action	No Hearing - insufficient evidence to proceed	No Hearing - measures already in place	No Hearing - refer to local authority	No indication of a need for compulsory measures
Children	160	<5	35	114	109	170	446
Referrals	193	<5	40	119	295	230	563

Total
884
1,428

Table 13 - Children's hearings and pre hearing panels held

Hearing	PHP
1,070	65

Table 14 - Children and young people with Children's Hearings' decisions

Accepted/ Established - Discharged	Compulsory Supervision Order Made	Considered in Review Disposal	Total
13	103	<5	116

Table 15 - Compulsory Supervision Orders

(Children with CSOs made	Children with CSOs terminated	Children with CSOs at year end
	103	118	329

Table 16 - Children and young people with Child Protection Orders




Table 17 - Interim Orders made

Interim Orders	Children
354	87

Table 18a - Proof applications determined



Table 18b - Children and young people with appeals



Table 19 - Children and young people subject to non-disclosure orders at year end

ND CSO Children	ND interim order children	Total children
14	<5	15

Table 1 - Children and young people referred and referrals received by gender

	Female	Male	Tot
Children	72	68	
Referrals	117	94	

Table 2 - Children and young people referred and referrals received by source of referral

140 211

	Court	Education	Police	Relative	Reporter	Social Work	Total
Children	6	19	90	<5	<5	33	140
Referrals	6	20	145	<5	<5	36	211

Table 3 - Children and young people referred and referrals received by ground of referral

	а	b	С	d	е	f	h	j	k	1	m	o	Total
Children	47	15	<5	<5	8	24	<5	27	<5	<5	18	19	140
Referrals	52	18	<5	<5	9	24	<5	49	<5	<5	43	20	211

Table 4 - Children and young people referred and referrals received by age

	0	1	2	3	4	5	6	7	8	9	10	11	12	13	14	15	16+
Children	11	11	<5	<5	6	6	<5	8	7	6	5	9	6	11	25	19	9
Referrals	13	11	<5	<5	6	8	<5	8	7	6	7	9	7	24	35	26	34

Total
140
211

Table 5a - Children and young people referred by source and grounds of referral

	а	b	С	d	е	f	h	j	k	1	m	o	Total
Court	<5	<5	<5	0	0	0	0	0	0	0	0	0	6
Education	0	<5	0	0	0	0	0	0	0	0	0	18	19
Police	22	8	0	<5	8	21	0	27	<5	<5	14	0	90
Relative	0	0	0	0	0	<5	0	0	0	0	<5	0	<
Reporter	0	0	0	0	0	0	0	0	0	0	<5	0	<
Social Work	25	5	0	<5	0	<5	<5	0	0	0	<5	<5	3
Total	47	15	<5	<5	8	24	<5	27	<5	<5	18	19	14

Table 5b - Referrals received by source and grounds of referral

	а	b	С	d	е	f	h	j	k	1	m	o	Tota
Court	<5	<5	<5	0	0	0	0	0	0	0	0	0	
Education	0	<5	0	0	0	0	0	0	0	0	0	<20	2
Police	23	8	0	<5	9	21	0	49	<5	<5	37	0	14
Relative	0	0	0	0	0	<5	0	0	0	0	<5	0	
Reporter	0	0	0	0	0	0	0	0	0	0	<5	0	
Social Work	25	7	0	<5	0	<5	<5	0	0	0	<5	<5	;
Total	52	18	<5	<5	9	24	<5	49	<5	<5	43	20	2

Table 6a - Children and young people referred by source and age

	0	1	2	3	4	5	6	7	8	9	10	11	12	13	14	15	16+	Total
Court	<5	0	<5	0	<5	0	0	<5	0	0	0	0	0	0	0	<5	0	6
Education	0	0	0	0	0	<5	0	0	<5	0	0	0	<5	<5	7	<5	0	19
Police	<5	6	<5	<5	<5	<5	<5	6	<5	5	<5	5	<5	5	17	13	9	90
Relative	0	0	0	0	0	0	0	<5	0	0	<5	0	0	0	0	<5	0	<5
Reporter	0	0	0	0	0	0	0	0	0	0	0	0	0	0	0	0	<5	<5
Social Work	7	5	0	<5	<5	<5	0	0	<5	<5	<5	<5	<5	<5	<5	<5	0	33
Total	11	11	<5	<5	6	6	<5	8	7	6	5	9	6	11	25	19	9	140

Table 6b – Referrals received by age and source of referral

	0	1	2	3	4	5	6	7	8	9	10	11	12	13	14	15	16+	Total
Court	<5	0	<5	0	<5	0	0	<5	0	0	0	0	0	0	0	<5	0	6
Education	0	0	0	0	0	<5	0	0	<5	0	0	0	<5	<5	<10	<5	0	20
Police	<5	6	<5	<5	<5	5	<5	6	<5	<10	<5	5	<5	17	26	19	<35	145
Relative	0	0	0	0	0	0	0	<5	0	0	<5	0	0	0	0	<5	0	<5
Reporter	0	0	0	0	0	0	0	0	0	0	0	0	0	0	0	0	<5	<5
Social Work	9	5	0	<5	<5	<5	0	0	<5	<5	<5	<5	<5	<5	<5	<5	0	36
Total	13	11	<5	<5	6	8	<5	8	7	6	7	9	7	24	35	26	34	211

Table 7a - Children and young people referred by age and grounds of referral

	0	1	2	3	4	5	6	7	8	9	10	11	12	13	14	15	16+	Total
а	8	6	<5	<5	<5	<5	<5	<5	<5	<5	<5	<5	<5	<5	0	<5	0	47
b	<5	<5	<5	0	<5	0	0	<5	<5	<5	0	<5	<5	<5	<5	0	0	15
С	<5	0	0	0	0	0	0	0	0	0	0	0	0	0	0	0	0	<5
d	0	<5	0	0	0	0	0	0	0	<5	0	0	<5	0	0	0	0	<5
е	0	0	0	<5	0	<5	0	0	<5	0	<5	<5	<5	<5	<5	0	0	8
f	<5	<5	<5	<5	<5	<5	<5	<5	<5	0	<5	<5	0	0	<5	<5	0	24
h	0	0	0	0	0	0	0	0	0	0	0	<5	0	0	0	0	0	<5
j	0	0	0	0	0	0	0	0	0	<5	0	0	0	<5	10	9	6	27
k	0	0	0	0	0	0	0	0	0	0	0	0	0	0	<5	0	0	<5
1	0	0	0	0	0	0	0	0	0	0	0	0	0	0	0	0	<5	<5
m	0	0	0	0	0	0	0	0	0	0	<5	0	<5	<5	7	<5	5	18
0	0	0	0	0	0	<5	0	0	0	0	0	0	<5	<5	8	<5	0	19
Total	11	11	<5	<5	6	6	<5	8	7	6	5	9	6	11	25	19	9	140

Table 7b - Referrals received by age and grounds of referral

	0	1	2	3	4	5	6	7	8	9	10	11	12	13	14	15	16+	Total
а	8	6	<5	<5	<5	6	<5	<5	<5	<5	<5	<5	<5	5	0	<5	0	52
b	<5	<5	<5	0	<5	0	0	<5	<5	<5	0	<5	<5	<5	<5	0	0	18
C	<5	0	0	0	0	0	0	0	0	0	0	0	0	0	0	0	0	<5
d	0	<5	0	0	0	0	0	0	0	<5	0	0	<5	0	0	0	0	<5
е	0	0	0	<5	0	<5	0	0	<5	0	<5	<5	<5	<5	<5	0	0	9
f	<5	<5	<5	<5	<5	<5	<5	<5	<5	0	<5	<5	0	0	<5	<5	0	24
h	0	0	0	0	0	0	0	0	0	0	0	<5	0	0	0	0	0	<5
j	0	0	0	0	0	0	0	0	0	<5	0	0	0	<10	12	11	16	49
k	0	0	0	0	0	0	0	0	0	0	0	0	0	0	<5	0	0	<5
1	0	0	0	0	0	0	0	0	0	0	0	0	0	0	0	0	<5	<5
m	0	0	0	0	0	0	0	0	0	0	<5	0	<5	6	11	7	17	43
0	0	0	0	0	0	<5	0	0	0	0	0	0	<5	<5	9	<5	0	20
Total	13	11	<5	<5	6	8	<5	8	7	6	7	9	7	24	35	26	34	211

Table 8 – Children and young people referred and referrals received by referral type

	Non-Offence	Offence	Total
Children	120	27	140
Referrals	162	49	211

Table 9a - Children and young people referred by gender and grounds of referral

	а	b	С	d	е	f	h	j	k	1	m	o	Total
Female	24	5	0	<5	<10	16	0	5	<5	<5	10	13	72
Male	23	10	<5	<5	<5	8	<5	22	0	0	8	6	68
Total	47	15	<5	<5	8	24	<5	27	<5	<5	18	19	140

Table 9b - Referrals received by gender and grounds of referral

	а	b	С	d	е	f	h	j	k	1	m	o	Total
Female	28	5	0	<5	<10	16	0	17	<5	<5	30	14	117
Male	24	13	<5	<5	<5	8	<5	32	0	0	13	6	94
Total	52	18	<5	<5	9	24	<5	49	<5	<5	43	20	211

Table 10a - Children and young people referred by gender and age

	0	1	2	3	4	5	6	7	8	9	10	11	12	13	14	15	16+	Total
Female	5	6	<5	<5	<10	<10	<5	5	<5	<5	<5	<5	<10	6	11	8	<5	72
Male	6	5	0	<5	<5	<5	<5	<5	5	<10	<5	5	<5	5	14	11	5	68
Total	11	11	<5	<5	6	6	<5	8	7	6	5	9	6	11	25	19	9	140

Table 10b - Referrals received by gender and age

	0	1	2	3	4	5	6	7	8	9	10	11	12	13	14	15	16+	Total
Female	5	6	<5	<5	<10	<10	<5	5	<5	<5	<5	<5	5	19	19	13	16	117
Male	8	5	0	<5	<5	<5	<5	<5	5	<10	5	5	<5	5	16	13	18	94
Total	13	11	<5	<5	6	8	<5	8	7	6	7	9	7	24	35	26	34	211

Table 11 - Joint reports received (not in custody)

Referrals	Children	
3	1	18

Table 12 - Children and young people and referrals with reporter's decisions by decision

	Arrange a Children's Hearing (on new grounds)	No Hearing - family have taken action	No Hearing - insufficient evidence to proceed	No Hearing - measures already in place	No Hearing - refer to local authority	No indication of a need for compulsory measures
Children	32	<5	9	22	69	35
Referrals	35	<5	9	80	82	37

Total
147
236

Table 13 - Children's hearings and pre hearing panels held

Hearing	PHP
324	50

Table 14 - Children and young people with Children's Hearings' decisions

Accepted/ Established - Discharged	Compulsory Supervision Order Made	Considered in Review Disposal	Total
<5	16	<5	19

Table 15 - Compulsory Supervision Orders

Children with C made	SOs	Children with CSOs terminated	Children with CSOs at year end
	16	33	125

Table 16 - Children and young people with Child Protection Orders



Table 17 - Interim Orders made

Interim Orders	Children
81	23

Table 18a - Proof applications determined

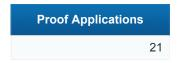


Table 18b - Children and young people with appeals



Table 19 - Children and young people subject to non-disclosure orders at year end

ND CSO Children	ND interim order children	Total children
6	<5	7

Table 1 - Children and young people referred and referrals received by gender

	Female	Male	Total
Children	92	118	210
Referrals	144	210	354

Table 2 - Children and young people referred and referrals received by source of referral

	Court	Education	Health	Other	PF	Police	Relative	Social Work	Total
Children	<5	21	<5	<5	<5	124	<5	72	210
Referrals	<5	22	<5	<5	<5	239	<5	76	354

Table 3 - Children and young people referred and referrals received by ground of referral

	а	b	С	d	е	f	g	h	j	k	- 1	m	n	o	Total
Children	98	12	5	5	12	25	<5	<5	39	<5	<5	28	34	21	210
Referrals	113	13	5	5	12	29	<5	<5	77	<5	<5	40	43	25	354

Table 4 - Children and young people referred and referrals received by age

	0	1	2	3	4	5	6	7	8	9	10	11	12	13	14	15	16+	Total
Children	19	7	10	6	10	15	8	7	12	9	6	<5	11	20	38	39	12	210
Referrals	21	9	11	8	13	22	11	7	14	9	6	<5	12	28	57	88	35	354

Table 5a - Children and young people referred by source and grounds of referral

	а	b	С	d	е	f	g	h	j	k	1	m	n	o	Total
Court	<5	<5	0	<5	0	0	0	0	0	0	0	0	0	0	<5
Education	<5	0	0	0	0	0	0	0	0	0	0	0	9	15	21
Health	<5	0	0	0	0	0	0	0	0	0	0	<5	0	0	<5
Other	<5	0	0	0	0	0	0	0	0	0	0	0	0	0	<5
PF	0	0	0	0	0	0	0	0	<5	0	0	0	0	0	<5
Police	36	8	<5	<5	12	19	0	<5	39	<5	<5	24	22	<5	124
Relative	<5	0	0	0	0	0	0	0	0	0	0	0	0	0	<5
Social Work	54	<5	<5	<5	0	7	<5	<5	0	0	0	<5	6	5	72
Total	98	12	5	5	12	25	<5	<5	39	<5	<5	28	34	21	210

Table 5b - Referrals received by source and grounds of referral

	а	b	С	d	е	f	g	h	j	k	1	m	n	o	Total
Court	<5	<5	0	<5	0	0	0	0	0	0	0	0	0	0	<5
Education	<5	0	0	0	0	0	0	0	0	0	0	0	9	16	22
Health	<5	0	0	0	0	0	0	0	0	0	0	<5	0	0	<5
Other	<5	0	0	0	0	0	0	0	0	0	0	0	0	0	<5
PF	0	0	0	0	0	0	0	0	<5	0	0	0	0	0	<5
Police	46	8	<5	<5	12	22	0	<5	<80	<5	<5	35	27	<5	239
Relative	<5	0	0	0	0	0	0	0	0	0	0	0	0	0	<5
Social Work	55	<5	<5	<5	0	7	<5	<5	0	0	0	<5	7	5	76
Total	113	13	5	5	12	29	<5	<5	77	<5	<5	40	43	25	354

Table 6a - Children and young people referred by source and age

	0	1	2	3	4	5	6	7	8	9	10	11	12	13	14	15	16+	Total
Court	<5	<5	<5	0	0	<5	0	0	0	0	0	0	0	0	0	0	0	<5
Education	0	0	0	0	0	0	0	0	0	0	<5	0	<5	5	11	<5	0	21
Health	0	<5	0	<5	0	0	0	0	0	0	0	0	0	0	<5	<5	0	<5
Other	<5	0	0	0	0	<5	0	0	<5	0	<5	0	0	0	0	0	0	<5
PF	0	0	0	0	0	0	0	0	0	0	0	0	0	0	0	0	<5	<5
Police	<5	<5	6	<5	5	6	5	<5	7	6	<5	<5	8	12	21	37	12	124
Relative	0	0	0	<5	0	<5	<5	0	0	<5	0	0	0	0	0	0	0	<5
Social Work	14	6	<5	<5	6	8	<5	6	<5	<5	0	<5	<5	6	9	<5	0	72
Total	19	7	10	6	10	15	8	7	12	9	6	<5	11	20	38	39	12	210

Table 6b – Referrals received by age and source of referral

	0	1	2	3	4	5	6	7	8	9	10	11	12	13	14	15	16+	Total
Court	<5	<5	<5	0	0	<5	0	0	0	0	0	0	0	0	0	0	0	<10
Education	0	0	0	0	0	0	0	0	0	0	<5	0	<5	5	12	<5	0	22
Health	0	<5	0	<5	0	0	0	0	0	0	0	0	0	0	<5	<5	0	<10
Other	<5	0	0	0	0	<5	0	0	<5	0	<5	0	0	0	0	0	0	<10
PF	0	0	0	0	0	0	0	0	0	0	0	0	0	0	0	0	<5	<5
Police	5	<5	6	5	7	11	8	<5	9	6	<5	<5	9	17	33	82	<35	239
Relative	0	0	0	<5	0	<5	<5	0	0	<5	0	0	0	0	0	0	0	<10
Social Work	14	6	<5	<5	6	8	<5	6	<5	<5	0	<5	<5	6	<15	<5	0	76
Total	21	9	11	8	13	22	11	<10	14	9	6	<5	12	28	57	88	35	354

Table 7a - Children and young people referred by age and grounds of referral

	0	1	2	3	4	5	6	7	8	9	10	11	12	13	14	15	16+	Total
а	17	7	8	5	8	13	6	5	9	5	<5	<5	<5	<5	<5	5	0	98
b	0	<5	<5	0	<5	<5	<5	0	<5	0	0	0	<5	<5	0	<5	<5	12
С	<5	0	0	<5	0	0	0	<5	0	<5	<5	0	0	0	0	0	0	5
d	<5	0	<5	0	0	0	0	<5	0	0	0	0	<5	<5	0	0	0	5
е	<5	0	0	<5	<5	<5	0	0	<5	<5	0	0	<5	0	<5	0	<5	12
f	<5	<5	<5	<5	<5	<5	<5	<5	<5	<5	0	<5	<5	0	<5	<5	<5	25
g	<5	0	0	0	0	0	0	0	0	0	0	0	0	0	0	0	0	<5
h	0	0	0	0	0	0	0	0	0	0	0	0	0	0	<5	<5	0	<5
j	0	0	0	0	0	0	0	0	0	0	0	0	<5	6	10	21	8	39
k	0	0	0	0	0	0	0	0	0	0	0	0	0	0	<5	<5	0	<5
1	0	0	0	0	0	0	0	0	0	0	0	0	0	0	<5	<5	<5	<5
m	0	0	0	0	0	0	0	0	0	<5	<5	0	0	<5	5	13	6	28
n	0	0	0	0	0	0	0	0	0	0	<5	0	<5	<5	12	12	6	34
o	0	0	0	0	0	0	0	0	0	0	0	0	<5	6	11	<5	0	21
Total	19	7	10	6	10	15	8	7	12	9	6	<5	11	20	38	39	12	210

Table 7b - Referrals received by age and grounds of referral

	0	1	2	3	4	5	6	7	8	9	10	11	12	13	14	15	16+	Total
а	17	8	8	5	10	16	9	5	9	5	<5	<5	<5	5	<5	6	0	113
b	0	<5	<5	0	<5	<5	<5	0	<5	0	0	0	<5	<5	0	<5	<5	13
С	<5	0	0	<5	0	0	0	<5	0	<5	<5	0	0	0	0	0	0	5
d	<5	0	<5	0	0	0	0	<5	0	0	0	0	<5	<5	0	0	0	5
е	<5	0	0	<5	<5	<5	0	0	<5	<5	0	0	<5	0	<5	0	<5	12
f	<5	<5	<5	<5	<5	<5	<5	<5	<5	<5	0	<5	<5	0	<5	5	<5	29
g	<5	0	0	0	0	0	0	0	0	0	0	0	0	0	0	0	0	<5
h	0	0	0	0	0	0	0	0	0	0	0	0	0	0	<5	<5	0	<5
j	0	0	0	0	0	0	0	0	0	0	0	0	<5	<10	15	36	16	77
k	0	0	0	0	0	0	0	0	0	0	0	0	0	0	<5	<5	0	<5
1	0	0	0	0	0	0	0	0	0	0	0	0	0	0	<5	<5	<5	<5
m	0	0	0	0	0	0	0	0	0	<5	<5	0	0	<5	5	19	9	40
n	0	0	0	0	0	0	0	0	0	0	<5	0	<5	5	14	15	6	43
0	0	0	0	0	0	0	0	0	0	0	0	0	<5	7	14	<5	0	25
Total	21	9	11	8	13	22	11	7	14	9	<10	<5	12	28	57	88	35	354

Table 8 – Children and young people referred and referrals received by referral type

	Non-Offence	Offence	Total
Children	195	38	210
Referrals	278	76	354

Table 9a - Children and young people referred by gender and grounds of referral

	а	b	С	d	е	f	g	h	j	k	1	m	n	o	Total
Female	52	<5	<5	0	<5	11	<5	0	8	<5	<5	11	14	11	92
Male	46	8	<5	5	8	14	0	<5	31	0	<5	17	20	10	118
Total	98	12	5	5	12	25	<5	<5	39	<5	<5	28	34	21	210

Table 9b - Referrals received by gender and grounds of referral

	а	b	С	d	е	f	g	h	j	k	I	m	n	o	Total
Female	63	<5	<5	0	<5	13	<5	0	12	<5	<5	15	17	15	144
Male	50	9	<5	5	8	16	0	<5	65	0	<5	25	26	10	210
Total	113	13	5	5	12	29	<5	<5	77	<5	<5	40	43	25	354

Table 10a - Children and young people referred by gender and age

	0	1	2	3	4	5	6	7	8	9	10	11	12	13	14	15	16+	Total
Female	10	6	5	<5	<5	6	<5	5	6	<5	<5	<5	<5	10	15	16	<5	92
Male	9	<5	5	<5	6	9	5	<5	6	6	<5	<5	8	10	23	23	9	118
Total	19	7	10	6	10	15	8	7	12	9	6	<5	11	20	38	39	12	210

Table 10b - Referrals received by gender and age

	0	1	2	3	4	5	6	7	8	9	10	11	12	13	14	15	16+	Total
Female	11	6	5	<5	<5	9	6	5	7	<5	<5	<5	<5	13	24	33	7	144
Male	10	<5	6	<5	9	13	5	<5	7	6	<5	<5	8	15	33	55	28	210
Total	21	9	11	8	13	22	11	7	14	9	6	<5	12	28	57	88	35	354

Table 11 - Joint reports received (not in custody)

Referrals		Children	
3	32		18

Table 12 - Children and young people and referrals with reporter's decisions by decision

	Arrange a Children's Hearing (on new grounds)	No Hearing - family have taken action	No Hearing - insufficient evidence to proceed	No Hearing - measures already in place	No Hearing - refer to local authority	No indication of a need for compulsory measures
Children	86	10	16	74	51	46
Referrals	100	11	21	199	62	53

Total
223
428

Table 13 - Children's hearings and pre hearing panels held

Hearing	PHP
510	89

Table 14 - Children and young people with Children's Hearings' decisions

Accepted/ Established - Discharged	Compulsory Supervision Order Made	Denied - Discharged	Total
<5	67	<5	71

Table 15 - Compulsory Supervision Orders

Children with CSOs made	Children with CSOs terminated	Children with CSOs at year end
67	53	159

Table 16 - Children and young people with Child Protection Orders



Table 17 - Interim Orders made

Interim Orders	Children
157	49

Table 18a - Proof applications determined

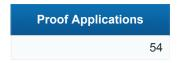


Table 18b - Children and young people with appeals



Table 19 - Children and young people subject to non-disclosure orders at year end

ND CSO Children	ND interim order children	Total children
7	0	7

Table 1 - Children and young people referred and referrals received by gender

	Female	Male
Children	56	79
Referrals	67	106

Total
135
173

Table 2 - Children and young people referred and referrals received by source of referral

	Court	Education	Health	PF	Police	Relative	Reporter	Social Work	Total
Children	<5	13	<5	<5	77	<5	10	40	135
Referrals	<5	15	<5	<5	101	<5	10	41	173

Table 3 - Children and young people referred and referrals received by ground of referral

	а	b	С	d	f	h	j	k	1	m	n	o	Total
Children	52	2	22 7	<5	31	<5	33	<5	<5	6	<5	10	135
Referral	s 56	2	23 7	<5	33	<5	52	<5	<5	6	<5	12	173

Table 4 - Children and young people referred and referrals received by age

	0	1	2	3	4	5	6	7	8	9	10	11	12	13	14	15	16+
Children	10	8	6	9	8	9	6	5	<5	8	6	7	5	6	17	21	10
Referrals	11	9	6	10	9	10	6	6	<5	9	7	8	5	7	20	32	14

Total
135
173

Table 5a - Children and young people referred by source and grounds of referral

	а	b	С	d	f	h	j	k	1	m	n	o	Total
Court	<5	<5	0	0	0	0	0	0	0	0	0	0	<5
Education	<5	0	0	0	0	0	<5	0	<5	<5	<5	7	13
Health	<5	0	0	0	0	0	0	0	0	0	0	0	<5
PF	0	0	0	0	0	0	<5	0	0	0	0	0	<5
Police	12	14	0	0	20	<5	32	<5	0	<5	<5	0	77
Relative	<5	0	0	0	0	0	0	0	0	0	0	0	<5
Reporter	5	<5	<5	0	<5	0	<5	0	0	0	0	0	10
Social Work	31	5	5	<5	10	0	0	0	0	0	0	<5	40
Total	52	22	7	<5	31	<5	33	<5	<5	6	<5	10	135

Table 5b - Referrals received by source and grounds of referral

	а	b	С	d	f	h	j	k	1	m	n	o	Total
Court	<5	<5	0	0	0	0	0	0	0	0	0	0	<5
Education	<5	0	0	0	0	0	<5	0	<5	<5	<5	9	15
Health	<5	0	0	0	0	0	0	0	0	0	0	0	<5
PF	0	0	0	0	0	0	<5	0	0	0	0	0	<5
Police	13	15	0	0	22	<5	49	<5	0	<5	<5	0	101
Relative	<5	0	0	0	0	0	0	0	0	0	0	0	<5
Reporter	5	<5	<5	0	<5	0	<5	0	0	0	0	0	10
Social Work	32	5	5	<5	<15	0	0	0	0	0	0	<5	41
Total	56	23	7	<5	33	<5	52	<5	<5	6	<5	12	173

Table 6a - Children and young people referred by source and age

	0	1	2	3	4	5	6	7	8	9	10	11	12	13	14	15	16+	Total
Court	<5	<5	<5	0	0	0	0	0	0	0	0	0	0	0	0	0	0	<5
Education	0	0	0	0	0	0	0	0	0	<5	<5	0	0	<5	9	<5	0	13
Health	0	0	0	0	0	0	0	0	0	0	0	<5	0	0	0	0	0	<5
PF	0	0	0	0	0	0	0	0	0	0	0	0	0	0	0	0	<5	<5
Police	<5	<5	<5	5	<5	8	<5	<5	<5	<5	<5	<5	<5	<5	8	19	9	77
Relative	0	0	0	<5	0	0	0	0	0	0	0	0	0	0	0	0	0	<5
Reporter	<5	0	<5	0	<5	0	0	0	0	<5	<5	0	<5	<5	0	<5	0	10
Social Work	<5	5	<5	<5	6	<5	<5	<5	<5	<5	<5	<5	<5	0	<5	0	0	40
Total	10	8	6	9	8	9	6	5	<5	8	6	7	5	6	17	21	10	135

Table 6b – Referrals received by age and source of referral

	0	1	2	3	4	5	6	7	8	9	10	11	12	13	14	15	16+	Total
Court	<5	<5	<5	0	0	0	0	0	0	0	0	0	0	0	0	0	0	<5
Education	0	0	0	0	0	0	0	0	0	<5	<5	0	0	<5	10	<5	0	15
Health	0	0	0	0	0	0	0	0	0	0	0	<5	0	0	0	0	0	<5
PF	0	0	0	0	0	0	0	0	0	0	0	0	0	0	0	0	<5	<5
Police	<5	<5	<5	6	<5	8	<5	<5	<5	<5	<5	<5	<5	5	8	29	<15	101
Relative	0	0	0	<5	0	0	0	0	0	0	0	0	0	0	0	0	0	<5
Reporter	<5	0	<5	0	<5	0	0	0	0	<5	<5	0	<5	<5	0	<5	0	10
Social Work	<5	5	<5	<5	6	<5	<5	<5	<5	<5	<5	<5	<5	0	<5	0	0	41
Total	11	9	6	10	9	10	6	6	<5	9	7	8	<10	7	20	32	14	173

Table 7a - Children and young people referred by age and grounds of referral

	0	1	2	3	4	5	6	7	8	9	10	11	12	13	14	15	16+	Total
а	7	6	<5	6	6	6	0	<5	<5	5	<5	5	<5	<5	<5	0	0	52
b	0	<5	<5	<5	<5	<5	<5	<5	0	<5	<5	<5	<5	0	<5	0	<5	22
С	<5	0	0	0	0	0	0	0	0	<5	<5	<5	0	0	0	0	0	7
d	0	<5	0	0	0	0	0	0	0	0	0	0	0	0	0	0	0	<5
f	<5	<5	<5	<5	<5	<5	<5	<5	<5	<5	<5	<5	<5	0	<5	0	0	31
h	0	0	0	0	0	0	0	0	0	0	0	0	0	0	0	<5	0	<5
j	0	0	0	0	0	0	0	0	<5	<5	0	0	0	<5	6	18	9	33
k	0	0	0	0	0	0	0	0	0	0	0	0	0	0	0	<5	0	<5
1	0	0	0	0	0	0	0	0	0	0	0	0	0	0	<5	0	0	<5
m	0	0	0	0	0	0	0	0	0	<5	0	0	<5	<5	<5	0	0	6
n	0	0	0	0	0	0	0	0	0	0	0	0	0	<5	<5	<5	0	<5
0	0	0	0	0	0	0	<5	0	0	0	0	<5	0	0	8	<5	0	10
Total	10	8	6	9	8	9	6	5	<5	8	6	7	5	6	17	21	10	135

Table 7b - Referrals received by age and grounds of referral

	0	1	2	3	4	5	6	7	8	9	10	11	12	13	14	15	16+	Total
а	8	6	<5	6	6	6	0	<5	<5	5	<5	5	<5	<5	<5	0	0	56
b	0	<5	<5	<5	<5	<5	<5	<5	0	<5	<5	<5	<5	0	<5	0	<5	23
С	<5	0	0	0	0	0	0	0	0	<5	<5	<5	0	0	0	0	0	7
d	0	<5	0	0	0	0	0	0	0	0	0	0	0	0	0	0	0	<5
f	<5	<5	<5	<5	<5	<5	<5	<5	<5	<5	<5	<5	<5	0	<5	0	0	33
h	0	0	0	0	0	0	0	0	0	0	0	0	0	0	0	<5	0	<5
j	0	0	0	0	0	0	0	0	<5	<5	0	0	0	<5	6	27	13	52
k	0	0	0	0	0	0	0	0	0	0	0	0	0	0	0	<5	0	<5
1	0	0	0	0	0	0	0	0	0	0	0	0	0	0	<5	0	0	<5
m	0	0	0	0	0	0	0	0	0	<5	0	0	<5	<5	<5	0	0	6
n	0	0	0	0	0	0	0	0	0	0	0	0	0	<5	<5	<5	0	<5
0	0	0	0	0	0	0	<5	0	0	0	0	<5	0	0	9	<5	0	12
Total	11	9	6	10	9	10	6	6	<5	9	7	8	<10	7	20	32	14	173

Table 8 – Children and young people referred and referrals received by referral type

	Non-Offence	Offence	Total
Children	108	32	135
Referrals	123	50	173

Table 9a - Children and young people referred by gender and grounds of referral

	а	b	С	d	f	h	j	k	1	m	n	o	Total
Female	28	14	<5	0	15	<5	6	0	<5	<5	<5	<5	56
Male	24	8	<5	<5	16	0	27	<5	<5	<10	<5	6	79
Total	52	22	7	<5	31	<5	33	<5	<5	6	<5	10	135

Table 9b - Referrals received by gender and grounds of referral

	а	b	С	d	f	h	j	k	1	m	n	o	Total
Female	31	14	<5	0	15	<5	7	0	<5	<5	<5	5	67
Male	25	9	<5	<5	18	0	45	<5	<5	<10	<5	7	106
Total	56	23	7	<5	33	<5	52	<5	<5	6	<5	12	173

Table 10a - Children and young people referred by gender and age

	0	1	2	3	4	5	6	7	8	9	10	11	12	13	14	15	16+	Total
Female	6	<5	<5	6	<5	6	<5	<5	0	<5	<5	<5	<5	<5	6	6	<5	56
Male	<5	5	<5	<5	<5	<5	<5	<5	<5	5	<5	5	<5	<5	11	15	8	79
Total	10	8	6	9	8	9	6	5	<5	8	6	7	5	6	17	21	10	135

Table 10b - Referrals received by gender and age

	0	1	2	3	4	5	6	7	8	9	10	11	12	13	14	15	16+	Total
Female	7	<5	<5	6	<5	7	<5	<10	0	<5	<5	<5	<5	<5	7	6	<5	67
Male	<5	5	<5	<5	5	<5	<5	<5	<5	6	<5	6	<5	<5	13	26	12	106
Total	11	9	6	10	9	10	6	6	<5	9	7	8	5	7	20	32	14	173

Table 11 - Joint reports received (not in custody)

Referrals		Children	
36	6		20

Table 12 - Children and young people and referrals with reporter's decisions by decision

	Arrange a Children's Hearing (on new grounds)	No Hearing - insufficient evidence to proceed	No Hearing - measures already in place	No Hearing - refer to local authority	No indication of a need for compulsory measures
Children	56	<5	28	29	33
Referrals	69	<5	40	<35	33

To	tal
	137
	174

Table 13 - Children's hearings and pre hearing panels held

Hearing	PHP
376	28

Table 14 - Children and young people with Children's Hearings' decisions

Accepted/ Established - Discharged	Compulsory Supervision Order Made	Considered in Review Disposal	Denied - Discharged	Total
<5	43	<5	<5	48

Table 15 - Compulsory Supervision Orders

Children with CSOs made	Children with CSOs terminated	Children with CSOs at year end
43	58	130

Table 16 - Children and young people with Child Protection Orders



Table 17 - Interim Orders made

Interim Orders	Children
32	7

Table 18a - Proof applications determined

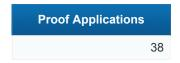


Table 18b - Children and young people with appeals



Table 19 - Children and young people subject to non-disclosure orders at year end

ND CSO Children	ND interim order children	Total children
6	<5	8

Table 1 - Children and young people referred and referrals received by gender

	Female	Male	Total
Children	621	704	1,325
Referrals	1,095	1,456	2,551

Table 2 - Children and young people referred and referrals received by source of referral

	Court	Education	Health	Other	PF	Police	Relative	Reporter	Social Work	Total
Children	17	65	18	26	<5	878	5	5	445	1,325
Referrals	19	67	20	28	<5	1,909	5	5	496	2,551

Table 3 - Children and young people referred and referrals received by ground of referral

	а	b	С	d	е	f	g	h	i	j	k	1	m	n	o	N/A	Total
Children	563	199	77	48	97	273	6	12	<5	194	<5	5	137	96	60	<5	1,325
Referrals	653	209	79	49	101	317	6	15	<5	695	<5	5	276	205	61	<5	2,551

Total

1,325 2,551

Table 4 - Children and young people referred and referrals received by age

	0	1	2	3	4	5	6	7	8	9	10	11	12	13	14	15	16+
Children	134	71	73	56	73	79	74	74	70	58	61	72	70	103	137	163	51
Referrals	169	101	88	68	96	93	92	84	83	69	79	103	110	304	358	522	132

Table 5a - Children and young people referred by source and grounds of referral

	а	b	С	d	е	f	g	h	i	j	k	1	m	n	o	N/A	Total
Court	9	<5	0	<5	0	<5	0	0	0	0	0	0	0	<5	<5	0	17
Education	14	0	0	0	0	0	0	0	0	0	0	0	<5	7	49	0	65
Health	12	<5	<5	0	0	<5	0	<5	0	0	0	0	<5	<5	<5	0	18
Other	14	0	<5	0	<5	<5	0	0	0	<5	0	0	<5	<5	0	0	26
PF	0	0	0	0	0	0	0	0	0	<5	0	0	0	0	0	0	<5
Police	252	165	42	32	86	174	5	9	<5	191	<5	5	124	76	<5	<5	878
Relative	<5	0	0	0	0	0	0	0	0	0	0	0	<5	<5	0	0	5
Reporter	<5	0	0	0	<5	<5	0	0	0	0	0	0	0	0	<5	0	5
Social Work	289	31	33	14	8	111	<5	<5	<5	0	0	0	13	9	6	0	445
Total	563	199	77	48	97	273	6	12	<5	194	<5	5	137	96	60	<5	1,325

Table 5b - Referrals received by source and grounds of referral

	а	b	С	d	е	f	g	h	i	j	k	1	m	n	o	N/A	Total
Court	11	<5	0	<5	0	<5	0	0	0	0	0	0	0	<5	<5	0	19
Education	14	0	0	0	0	0	0	0	0	0	0	0	<5	7	50	0	67
Health	13	<5	<5	0	0	<5	0	<5	0	0	0	0	<5	<5	<5	0	20
Other	15	0	<5	0	<5	<5	0	0	0	<5	0	0	<5	<5	0	0	28
PF	0	0	0	0	0	0	0	0	0	<5	0	0	0	0	0	0	<5
Police	282	173	42	33	90	193	<10	12	<5	692	<5	5	253	183	<5	<5	1,909
Relative	<5	0	0	0	0	0	0	0	0	0	0	0	<5	<5	0	0	5
Reporter	<5	0	0	0	<5	<5	0	0	0	0	0	0	0	0	<5	0	5
Social Work	314	32	33	14	8	116	<5	<5	<5	0	0	0	13	9	6	0	496
Total	653	209	79	49	101	317	6	15	<5	695	<5	5	276	205	61	<5	2,551

Table 6a - Children and young people referred by source and age

	0	1	2	3	4	5	6	7	8	9	10	11	12	13	14	15	16+	Total
Court	<5	<5	<5	<5	0	<5	0	0	0	<5	<5	0	<5	0	<5	<5	0	17
Education	0	0	0	0	0	<5	<5	7	<5	<5	<5	11	5	13	15	8	0	65
Health	0	0	<5	<5	5	0	0	0	<5	0	0	<5	<5	<5	<5	<5	<5	18
Other	<5	<5	<5	0	0	<5	0	<5	<5	0	<5	0	<5	<5	<5	<5	0	26
PF	0	0	0	0	0	0	0	0	0	0	0	0	0	0	0	<5	0	<5
Police	45	39	34	29	42	53	52	46	47	48	38	44	52	76	109	140	49	878
Relative	0	0	0	<5	0	<5	0	0	0	0	0	0	0	<5	0	<5	0	5
Reporter	0	<5	0	<5	0	0	0	0	0	0	<5	0	0	0	0	<5	0	5
Social Work	95	39	37	27	36	26	25	22	23	10	22	18	16	22	21	16	<5	445
Total	134	71	73	56	73	79	74	74	70	58	61	72	70	103	137	163	51	1,325

Table 6b – Referrals received by age and source of referral

	0	1	2	3	4	5	6	7	8	9	10	11	12	13	14	15	16+	Total
Court	5	<5	<5	<5	0	<5	0	0	0	<5	<5	0	<5	0	<5	<5	0	19
Education	0	0	0	0	0	<5	<5	7	<5	<5	<5	12	5	13	15	8	0	67
Health	0	0	<5	<5	6	0	0	0	<5	0	0	<5	<5	<5	<5	<5	<5	20
Other	<5	<5	<5	0	0	<5	0	<5	<5	0	<5	0	<5	<5	<5	<5	0	28
PF	0	0	0	0	0	0	0	0	0	0	0	0	0	0	0	<5	0	<5
Police	54	51	40	35	51	57	63	51	54	57	49	70	82	264	314	488	129	1,909
Relative	0	0	0	<5	0	<5	0	0	0	0	0	0	0	<5	0	<5	0	5
Reporter	0	<5	0	<5	0	0	0	0	0	0	<5	0	0	0	0	<5	0	5
Social Work	107	44	39	28	39	30	<30	24	23	10	24	19	18	22	24	16	<5	496
Total	169	101	88	68	96	93	92	84	83	69	79	103	110	304	358	522	132	2,551

Table 7a - Children and young people referred by age and grounds of referral

	0	1	2	3	4	5	6	7	8	9	10	11	12	13	14	15	16+	Total
а	88	47	38	33	41	40	28	40	36	28	27	33	23	28	19	16	<5	563
b	7	6	9	<5	15	17	14	9	7	15	15	11	13	20	21	15	<5	199
С	10	<5	6	<5	8	6	7	7	8	<5	5	<5	<5	<5	<5	<5	0	77
d	5	5	<5	<5	5	<5	<5	5	<5	<5	<5	<5	<5	0	<5	<5	<5	48
е	<5	5	<5	<5	<5	5	13	<5	7	8	5	<5	<5	10	7	10	<5	97
f	41	25	30	17	21	18	24	15	16	12	12	10	10	7	15	7	0	273
g	<5	0	0	0	0	0	0	<5	0	0	<5	0	0	0	<5	0	0	6
h	0	0	0	0	<5	<5	0	0	0	0	0	0	<5	<5	<5	<5	<5	12
i e	0	0	0	0	0	0	0	0	0	0	0	0	0	<5	0	<5	0	<5
j	0	0	0	0	0	0	0	0	<5	<5	<5	7	12	29	56	93	32	194
k	0	0	0	0	0	0	0	0	0	0	0	0	0	0	0	<5	0	<5
1	0	0	0	0	0	0	0	0	0	0	0	0	0	<5	<5	<5	<5	5
m	0	0	0	0	0	0	<5	<5	<5	<5	<5	8	6	27	31	47	20	137
n	0	0	0	<5	0	0	0	0	0	<5	<5	<5	5	18	25	38	8	96
0	0	0	0	0	<5	<5	0	<5	<5	<5	<5	11	6	11	14	11	0	60
N/A	0	0	0	0	0	0	0	0	0	0	0	0	0	0	0	<5	0	<5
Total	134	71	73	56	73	79	74	74	70	58	61	72	70	103	137	163	51	1,325

Table 7b - Referrals received by age and grounds of referral

	0	1	2	3	4	5	6	7	8	9	10	11	12	13	14	15	16+	Total
а	105	65	44	38	46	47	33	43	38	29	29	36	29	31	20	<20	<5	65
b	8	6	9	<5	15	19	14	10	7	15	16	11	14	22	21	16	<5	209
С	10	<5	6	<5	9	7	7	7	8	<5	5	<5	<5	<5	<5	<5	0	79
d	5	5	<5	<5	5	<5	<5	5	<5	<5	<5	<5	<5	0	<5	<5	<5	49
е	5	5	<5	<5	<5	5	15	<5	7	8	5	<5	<5	10	7	10	<5	10
f	49	29	33	21	26	18	28	15	19	13	13	10	13	7	15	8	0	31
g	<5	0	0	0	0	0	0	<5	0	0	<5	0	0	0	<5	0	0	(
h	0	0	0	0	<5	<5	0	0	0	0	0	0	<5	<5	<5	7	<5	1
i	0	0	0	0	0	0	0	0	0	0	0	0	0	<5	0	<5	0	<
j	0	0	0	0	0	0	0	0	<5	<5	5	16	32	111	187	282	59	69
k	0	0	0	0	0	0	0	0	0	0	0	0	0	0	0	<5	0	<
1	0	0	0	0	0	0	0	0	0	0	0	0	0	<5	<5	<5	<5	
m	0	0	0	0	0	0	<5	<5	<5	<5	<5	14	7	58	50	95	43	27
n	0	0	0	<5	0	0	0	0	0	<5	<5	8	6	56	38	74	17	20
0	0	0	0	0	<5	<5	0	<5	<5	<5	<5	11	6	11	14	11	0	6
N/A	0	0	0	0	0	0	0	0	0	0	0	0	0	0	0	<5	0	<
Total	169	101	88	68	96	93	92	84	83	69	79	103	110	304	358	522	132	2,55

Table 8 – Children and young people referred and referrals received by referral type

	Non-Offence	Offence	Total
Children	1,225	196	1,32
Referrals	1,850	701	2,55

Table 9a - Children and young people referred by gender and grounds of referral

	а	b	С	d	е	f	g	h	i	j	k	1	m	n	0	N/A	Total
Female	270	106	37	24	53	137	<5	7	<5	51	<5	<5	77	48	31	<5	621
Male	293	93	40	24	44	136	<5	5	<5	143	0	<5	60	48	29	0	704
Total	563	199	77	48	97	273	6	12	<5	194	<5	5	137	96	60	<5	1,325

1,325 2,551

Table 9b - Referrals received by gender and grounds of referral

	а	b	С	d	е	f	g	h	i	j	k	1	m	n	0	N/A	Total
Female	321	111	38	24	54	155	<5	10	<5	137	<5	<5	169	96	31	<5	1,095
Male	332	98	41	25	47	162	<5	5	<5	558	0	<5	107	109	30	0	1,456
Total	653	209	79	49	101	317	6	15	<5	695	<5	5	276	205	61	<5	2,551

Table 10a - Children and young people referred by gender and age

	0	1	2	3	4	5	6	7	8	9	10	11	12	13	14	15	16+	Total
Female	70	35	33	25	33	48	35	34	27	28	27	30	25	49	72	64	31	621
Male	64	36	40	31	40	31	39	40	43	30	34	42	45	54	65	99	20	704
Total	134	71	73	56	73	79	74	74	70	58	61	72	70	103	137	163	51	1,325

Table 10b - Referrals received by gender and age

	0	1	2	3	4	5	6	7	8	9	10	11	12	13	14	15	16+	Total
Female	90	52	37	33	40	60	40	39	31	33	33	53	30	113	122	207	82	1,095
Male	79	49	51	35	56	33	52	45	52	36	46	50	80	191	236	315	50	1,456
Total	169	101	88	68	96	93	92	84	83	69	79	103	110	304	358	522	132	2,551

Table 11 - Joint reports received (not in custody)

Referrals	Children
244	109

Table 12 - Children and young people and referrals with reporter's decisions by decision

	Arrange a Children's Hearing (on new grounds)	No Hearing - diversion to other measures	No Hearing - family have taken action	No Hearing - insufficient evidence to proceed	No Hearing - measures already in place	No Hearing - refer to local authority	No indication of a need for compulsory measures
Children	343	9	50	108	269	475	395
Referrals	436	16	61	127	1,021	683	507

Total
1,363
2,806

Table 13 - Children's hearings and pre hearing panels held

Hearing	PHP
2,969	523

Table 14 - Children and young people with Children's Hearings' decisions

Accepted/ Established - Discharged	Compulsory Supervision Order Made	Considered in Review Disposal	Denied - Discharged	Total
23	269	12	12	309

Table 15 - Compulsory Supervision Orders

Children with CSOs made	Children with CSOs terminated	Children with CSOs at year end
269	304	861

Table 16 - Children and young people with Child Protection Orders




Table 17 - Interim Orders made

Interim Orders	Children
922	269

Table 18a - Proof applications determined




Table 18b - Children and young people with appeals



Table 19 - Children and young people subject to non-disclosure orders at year end

ND CSO Children	ND interim order children	Total children
90	<5	92

Table 1 - Children and young people referred and referrals received by gender

Total

	Female	Male	
Children	41	52	
Referrals	65	109	

Table 2 - Children and young people referred and referrals received by source of referral

93 174

	Court	Education	Health	Police	Relative	Reporter	Social Work	Total
Children	<5	<5	<5	83	<5	<5	13	93
Referrals	<5	<5	<5	154	<5	<5	13	174

Table 3 - Children and young people referred and referrals received by ground of referral

	а	b	С	е	f	g	j	k	10	m	n	o	Total
Children	26	18	<5	15	18	<5	16	6	<5	21	<5	<5	93
Referrals	40	18	<5	17	19	<5	34	6	<5	35	<5	<5	174

Table 4 - Children and young people referred and referrals received by age

_	0	1	2	3	4	5	6	7	8	9	10	11	12	13	14	15	16+
Children	<5	<5	5	5	<5	<5	<5	<5	5	5	<5	6	6	10	16	13	10
Referrals	10	<5	6	11	<5	<5	<5	<5	5	5	<5	7	9	15	47	25	17

Total
93
174

Table 5a - Children and young people referred by source and grounds of referral

	а	b	С	е	f	g	j	k	1	m	n	o	Total
Court	<5	0	0	0	0	0	0	0	0	0	0	0	</td
Education	0	0	0	0	0	0	0	0	0	0	0	<5	<
Health	<5	0	0	0	0	0	0	0	0	0	0	0	<
Police	17	18	<5	15	16	<5	16	6	<5	21	<5	<5	8
Relative	<5	0	0	0	0	0	0	0	0	0	0	0	<
Reporter	<5	0	0	0	0	0	0	0	0	0	0	0	<
Social Work	12	0	0	0	<5	0	0	0	0	<5	0	0	1
Total	26	18	<5	15	18	<5	16	6	<5	21	<5	<5	9

Table 5b - Referrals received by source and grounds of referral

	а	b	С	е	f	g	j	k	1	m	n	o	Total
Court	<5	0	0	0	0	0	0	0	0	0	0	0	<{
Education	0	0	0	0	0	0	0	0	0	0	0	<5	<{
Health	<5	0	0	0	0	0	0	0	0	0	0	0	<{
Police	24	18	<5	17	17	<5	34	6	<5	<35	<5	<5	154
Relative	<5	0	0	0	0	0	0	0	0	0	0	0	</td
Reporter	<5	0	0	0	0	0	0	0	0	0	0	0	</td
Social Work	12	0	0	0	<5	0	0	0	0	<5	0	0	13
Total	40	18	<5	17	19	<5	34	6	<5	35	<5	<5	174

Table 6a - Children and young people referred by source and age

	0	1	2	3	4	5	6	7	8	9	10	11	12	13	14	15	16+	Total
Court	<5	0	0	0	0	0	0	0	0	0	0	0	0	0	0	0	0	<5
Education	0	0	0	0	0	0	0	0	0	0	0	0	0	<5	<5	0	0	<5
Health	0	0	0	0	0	0	0	0	0	0	0	0	0	0	<5	0	0	<5
Police	<5	<5	<5	5	<5	<5	<5	<5	<5	<5	<5	5	6	9	13	13	10	83
Relative	0	0	0	0	<5	0	0	0	0	0	0	0	0	0	0	0	0	<5
Reporter	0	0	<5	0	0	0	0	0	0	0	0	0	0	0	0	0	0	<5
Social Work	<5	0	<5	<5	0	0	<5	0	<5	<5	0	<5	0	<5	<5	0	0	13
Total	<5	<5	5	5	<5	<5	<5	<5	5	5	<5	6	6	10	16	13	10	93

Table 6b – Referrals received by age and source of referral

	0	1	2	3	4	5	6	7	8	9	10	11	12	13	14	15	16+	Total
Court	<5	0	0	0	0	0	0	0	0	0	0	0	0	0	0	0	0	<5
Education	0	0	0	0	0	0	0	0	0	0	0	0	0	<5	<5	0	0	<5
Health	0	0	0	0	0	0	0	0	0	0	0	0	0	0	<5	0	0	<5
Police	7	<5	<5	<15	<5	<5	<5	<5	<5	<5	<5	<10	9	13	42	25	17	154
Relative	0	0	0	0	<5	0	0	0	0	0	0	0	0	0	0	0	0	<5
Reporter	0	0	<5	0	0	0	0	0	0	0	0	0	0	0	0	0	0	<5
Social Work	<5	0	<5	<5	0	0	<5	0	<5	<5	0	<5	0	<5	<5	0	0	13
Total	10	<5	6	11	<5	<5	<5	<5	5	5	<5	7	9	15	47	25	17	174

Table 7a - Children and young people referred by age and grounds of referral

	0	1	2	3	4	5	6	7	8	9	10	11	12	13	14	15	16+	Total
а	<5	<5	<5	<5	<5	<5	<5	0	<5	<5	<5	<5	<5	<5	<5	<5	0	26
b	0	0	0	<5	<5	0	0	<5	<5	0	<5	<5	<5	<5	<5	<5	<5	18
С	0	0	0	<5	0	0	0	0	0	0	<5	0	0	<5	0	<5	0	<5
е	0	0	0	0	0	0	0	0	0	<5	0	<5	<5	<5	<5	<5	<5	15
f	<5	0	<5	<5	<5	0	<5	0	0	0	<5	<5	0	0	<5	<5	0	18
g	0	0	0	0	0	0	0	0	0	0	0	0	0	0	<5	0	0	<5
j	0	0	0	0	0	0	0	0	0	0	0	0	<5	<5	8	6	<5	16
k	0	0	0	0	0	0	0	0	0	0	0	0	0	0	<5	<5	<5	6
1	0	0	0	0	0	0	0	0	0	0	0	0	0	0	<5	0	0	<5
m	0	0	0	0	0	0	0	<5	<5	<5	<5	0	<5	<5	9	7	<5	21
n	0	0	0	0	0	0	0	0	0	<5	0	0	0	0	<5	0	0	<5
0	0	0	0	0	0	0	0	0	0	0	0	0	0	<5	<5	<5	0	<5
Total	<5	<5	5	5	<5	<5	<5	<5	5	5	<5	6	6	10	16	13	10	93

Table 7b - Referrals received by age and grounds of referral

	0	1	2	3	4	5	6	7	8	9	10	11	12	13	14	15	16+	Total
а	8	<5	<5	7	<5	<5	<5	0	<5	<5	<5	<5	<5	<5	<5	<5	0	40
b	0	0	0	<5	<5	0	0	<5	<5	0	<5	<5	<5	<5	<5	<5	<5	18
С	0	0	0	<5	0	0	0	0	0	0	<5	0	0	<5	0	<5	0	<10
е	0	0	0	0	0	0	0	0	0	<5	0	<5	<5	<5	<5	<5	<5	17
f	<5	0	<5	<5	<5	0	<5	0	0	0	<5	<5	0	0	<5	<5	0	19
g	0	0	0	0	0	0	0	0	0	0	0	0	0	0	<5	0	0	<5
j	0	0	0	0	0	0	0	0	0	0	0	0	<5	<5	15	6	7	34
k	0	0	0	0	0	0	0	0	0	0	0	0	0	0	<5	<5	<5	6
1	0	0	0	0	0	0	0	0	0	0	0	0	0	0	<5	0	0	<5
m	0	0	0	0	0	0	0	<5	<5	<5	<5	0	<5	<5	16	9	<5	35
n	0	0	0	0	0	0	0	0	0	<5	0	0	0	0	<5	0	0	<5
0	0	0	0	0	0	0	0	0	0	0	0	0	0	<5	<5	<5	0	<5
Total	10	<5	6	11	<5	<5	<5	<5	5	5	<5	7	9	15	47	25	17	174

Total

93

174

Eilean Siar

Table 8 – Children and young people referred and referrals received by referral type

	Non-Offence	Offence	
Children	90	16	
Referrals	140	34	

Table 9a - Children and young people referred by gender and grounds of referral

	а	b	С	е	f	g	j	k	10	m	n	o	Total
Female	13	12	<5	8	8	<5	<5	<5	0	<5	0	0	41
Male	13	6	<5	7	10	0	14	<5	<5	17	<5	<5	52
Total	26	18	<5	15	18	<5	16	6	<5	21	<5	<5	93

Table 9b - Referrals received by gender and grounds of referral

	а	b	С	е	f	g	j	k	T	m	n	o	Total
Female	18	12	<5	8	8	<5	<5	<5	0	15	0	0	65
Male	22	6	<5	9	11	0	30	<5	<5	20	<5	<5	109
Total	40	18	<5	17	19	<5	34	6	<5	35	<5	<5	174

Table 10a - Children and young people referred by gender and age

	0	1	2	3	4	5	6	7	8	9	10	11	12	13	14	15	16+	Total
Female	<5	0	<5	<5	<5	0	<5	0	<5	<5	<5	<5	<5	<5	6	<5	5	41
Male	<5	<5	<5	<5	<5	<5	<5	<5	<5	<5	<5	<5	<5	7	10	9	5	52
Total	<5	<5	5	5	<5	<5	<5	<5	5	5	<5	6	6	10	16	13	10	93

Table 10b - Referrals received by gender and age

	0	1	2	3	4	5	6	7	8	9	10	11	12	13	14	15	16+	Total
Female	7	0	<5	<5	<5	0	<5	0	<5	<5	<5	<5	<5	<5	16	9	5	65
Male	<5	<5	<5	9	<5	<5	<5	<5	<5	<5	<5	<5	5	11	31	16	12	109
Total	10	<5	6	11	<5	<5	<5	<5	5	5	<5	7	9	15	47	25	17	174

Table 11 - Joint reports received (not in custody)

Referrals		Children	
	10		<5

Total

92 199

Table 12 - Children and young people and referrals with reporter's decisions by decision

	Arrange a Children's Hearing (on new grounds)	No Hearing - diversion to other measures	No Hearing - family have taken action	No Hearing - insufficient evidence to proceed	No Hearing - measures already in place	No Hearing - refer to local authority	No indication of a need for compulsory measures
Children	19	<5	22	8	23	25	18
Referrals	32	<5	26	<10	69	44	21

Table 13 - Children's hearings and pre hearing panels held

Hearing	PHP
134	10

Table 14 - Children and young people with Children's Hearings' decisions

Accepted/ Established - Discharged	Compulsory Supervision Order Made	Considered in Review Disposal	Total
<5	11	<5	15

Table 15 - Compulsory Supervision Orders

Children with CSOs made	Children with CSOs terminated	Children with CSOs at year end
11	16	27

Table 16 - Children and young people with Child Protection Orders



Table 17 - Interim Orders made

Interim Orders	Children
33	12

Table 18a - Proof applications determined

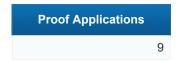


Table 18b - Children and young people with appeals



Table 19 - Children and young people subject to non-disclosure orders at year end

ND CSO Children	ND interim order children	Total children
<5	0	<5

Table 1 - Children and young people referred and referrals received by gender

	Female	Male	Total
Children	260	305	56
Referrals	375	473	84

Table 2 - Children and young people referred and referrals received by source of referral

	Court	Education	Health	Other	PF	Police	Relative	Reporter	Social Work	То	otal
Children	10	63	29	5	<5	401	5	<5	99		565
Referrals	26	65	30	5	<5	612	5	<5	101		848

Table 3 - Children and young people referred and referrals received by ground of referral

		а	b	С	d	е	f	h	j	k	- 1	m	n	O	N/A	Total
C	Children	225	59	18	12	26	95	<5	147	12	10	47	27	42	<5	565
F	Referrals	250	62	18	12	26	114	<5	219	12	10	78	32	43	<5	848

Total

565

848

Table 4 - Children and young people referred and referrals received by age

	0	1	2	3	4	5	6	7	8	9	10	11	12	13	14	15	16+
Children	37	29	27	22	24	31	21	31	32	24	24	34	30	58	87	62	27
Referrals	45	40	43	27	35	37	25	35	34	31	31	37	38	80	138	108	64

Table 5a - Children and young people referred by source and grounds of referral

	а	b	С	d	е	f	h	j	k	1	m	n	o	N/A	Total
Court	7	0	<5	0	0	0	0	<5	0	0	0	0	0	0	10
Education	20	0	0	0	0	<5	0	0	0	0	5	8	39	0	63
Health	7	0	0	0	0	<5	0	0	8	5	9	<5	0	0	29
Other	<5	0	0	0	0	0	0	0	0	0	0	0	<5	0	5
PF	0	0	0	0	0	<5	0	<5	0	0	0	0	0	0	<5
Police	114	53	12	8	26	74	<5	145	<5	5	34	15	0	<5	401
Relative	<5	0	0	0	0	0	0	0	0	0	0	<5	0	0	5
Reporter	<5	<5	0	0	0	0	0	0	0	0	0	0	0	0	<5
Social Work	75	5	<5	<5	0	18	0	<5	0	0	<5	<5	<5	0	99
Total	225	59	18	12	26	95	<5	147	12	10	47	27	42	<5	565

Table 5b - Referrals received by source and grounds of referral

	а	b	С	d	е	f	h	j	k	1	m	n	o	N/A	Total
Court	9	0	<5	0	0	0	0	<5	0	0	0	0	0	0	26
Education	20	0	0	0	0	<5	0	0	0	0	5	8	40	0	65
Health	7	0	0	0	0	<5	0	0	8	5	10	<5	0	0	30
Other	<5	0	0	0	0	0	0	0	0	0	0	0	<5	0	5
PF	0	0	0	0	0	<5	0	<5	0	0	0	0	0	0	<5
Police	128	56	12	8	26	92	<5	216	<5	5	61	19	0	<5	612
Relative	<5	0	0	0	0	0	0	0	0	0	0	<5	0	0	5
Reporter	<5	<5	0	0	0	0	0	0	0	0	0	0	0	0	<5
Social Work	77	<10	<5	<5	0	18	0	<5	0	0	<5	<5	<5	0	101
Total	250	62	18	12	26	114	<5	219	12	10	78	32	43	<5	848

Table 6a - Children and young people referred by source and age

	0	1	2	3	4	5	6	7	8	9	10	11	12	13	14	15	16+	Total
Court	<5	<5	<5	0	<5	0	0	<5	0	0	<5	0	0	<5	0	<5	0	10
Education	0	0	0	0	<5	<5	0	6	<5	<5	<5	6	7	11	17	5	0	63
Health	<5	<5	0	0	0	0	0	0	<5	<5	0	0	<5	<5	13	9	0	29
Other	0	0	0	0	0	0	0	0	<5	<5	<5	0	<5	0	0	<5	0	5
PF	0	0	0	0	0	0	0	0	0	0	0	<5	0	0	0	0	<5	<5
Police	23	22	16	18	18	21	15	19	21	18	12	22	23	42	66	45	27	401
Relative	0	<5	0	0	0	0	<5	0	0	0	<5	<5	0	<5	0	0	0	5
Reporter	0	0	0	0	0	0	0	<5	<5	0	0	0	0	0	0	0	0	<5
Social Work	15	7	12	<5	5	9	6	<5	5	5	6	5	<5	<5	6	<5	0	99
Total	37	29	27	22	24	31	21	31	32	24	24	34	30	58	87	62	27	565

Falkirk

Table 6b – Referrals received by age and source of referral

	0	1	2	3	4	5	6	7	8	9	10	11	12	13	14	15	16+	Total
Court	<5	<5	8	0	8	0	0	<5	0	0	<5	0	0	<5	0	<5	0	26
Education	0	0	0	0	<5	<5	0	6	<5	<5	<5	6	7	11	17	6	0	65
Health	<5	<5	0	0	0	0	0	0	<5	<5	0	0	<5	<5	13	10	0	30
Other	0	0	0	0	0	0	0	0	<5	<5	<5	0	<5	0	0	<5	0	5
PF	0	0	0	0	0	0	0	0	0	0	0	<5	0	0	0	0	<5	<5
Police	27	30	22	23	21	26	18	23	22	23	<20	24	27	60	102	86	<65	612
Relative	0	<5	0	0	0	0	<5	0	0	0	<5	<5	0	<5	0	0	0	5
Reporter	0	0	0	0	0	0	0	<5	<5	0	0	0	0	0	0	0	0	<5
Social Work	16	7	13	<5	<10	9	<10	<5	5	5	6	5	<5	<5	6	<5	0	101
Total	45	40	43	27	35	37	25	35	34	31	31	37	38	80	138	108	64	848

Table 7a - Children and young people referred by age and grounds of referral

	0	1	2	3	4	5	6	7	8	9	10	11	12	13	14	15	16+	Total
а	23	16	23	10	14	19	13	19	16	12	12	12	9	12	9	7	<5	225
b	<5	<5	0	<5	<5	<5	<5	<5	5	7	<5	<5	<5	<5	7	<5	<5	59
С	<5	<5	<5	<5	<5	<5	<5	0	<5	<5	0	<5	0	<5	0	<5	0	18
d	<5	0	0	<5	0	<5	0	0	<5	0	0	<5	<5	<5	<5	0	0	12
е	<5	<5	<5	<5	<5	<5	0	<5	<5	0	<5	<5	<5	<5	<5	<5	<5	26
f	17	13	9	9	9	8	6	<5	<5	5	<5	5	<5	<5	<5	0	0	95
h	0	0	0	0	0	0	0	0	0	0	0	0	0	0	0	0	<5	<5
j	0	0	0	0	0	0	0	0	<5	<5	<5	7	11	31	47	36	17	147
k	0	0	0	0	0	0	0	0	0	0	0	0	<5	<5	<5	<5	0	12
1	0	0	0	0	0	0	0	0	0	0	0	0	0	0	<5	<5	<5	10
m	0	0	0	0	0	0	0	<5	0	<5	<5	<5	<5	<5	17	11	11	47
n	0	0	0	0	0	0	0	0	0	<5	<5	<5	<5	<5	9	5	5	27
o	0	0	0	0	0	0	0	<5	<5	<5	<5	<5	5	10	13	6	0	42
N/A	<5	0	0	0	0	0	0	0	0	0	0	0	0	0	0	0	0	<5
Total	37	29	27	22	24	31	21	31	32	24	24	34	30	58	87	62	27	565

Falkirk

Table 7b - Referrals received by age and grounds of referral

	0	1	2	3	4	5	6	7	8	9	10	11	12	13	14	15	16+	Total
а	25	18	27	10	16	20	13	21	16	13	16	13	11	13	9	<10	<5	250
b	<5	5	0	<5	<5	<5	<5	<5	5	7	<5	<5	<5	<5	8	<5	<5	62
С	<5	<5	<5	<5	<5	<5	<5	0	<5	<5	0	<5	0	<5	0	<5	0	18
d	<5	0	0	<5	0	<5	0	0	<5	0	0	<5	<5	<5	<5	0	0	12
е	<5	<5	<5	<5	<5	<5	0	<5	<5	0	<5	<5	<5	<5	<5	<5	<5	26
f	19	16	11	11	10	9	8	5	<5	5	<5	6	<5	<5	<5	0	0	114
h	0	0	0	0	0	0	0	0	0	0	0	0	0	0	0	0	<5	<5
j	0	0	0	0	0	0	0	0	<5	<5	<5	7	12	43	67	51	29	219
k	0	0	0	0	0	0	0	0	0	0	0	0	<5	<5	<5	<5	0	12
1	0	0	0	0	0	0	0	0	0	0	0	0	0	0	<5	<5	<5	10
m	0	0	0	0	0	0	0	<5	0	<5	<5	<5	<5	<5	21	24	21	78
n	0	0	0	0	0	0	0	0	0	<5	<5	<5	<5	<5	10	5	7	32
0	0	0	0	0	0	0	0	<5	<5	<5	<5	<5	5	10	13	7	0	43
N/A	<5	0	0	0	0	0	0	0	0	0	0	0	0	0	0	0	0	<5
Total	45	40	43	27	35	37	25	35	34	31	31	37	38	80	138	108	64	848

Table 8 – Children and young people referred and referrals received by referral type

	Non-Offence	Offence	Total
Children	472	147	565
Referrals	628	220	848

Table 9a - Children and young people referred by gender and grounds of referral

	а	b	С	d	е	f	h	j	k	1	m	n	o	N/A	Total
Female	121	26	8	6	16	44	<5	44	7	<5	22	8	16	0	260
Male	104	33	10	6	10	51	0	103	5	7	25	19	26	<5	305
Total	225	59	18	12	26	95	<5	147	12	10	47	27	42	<5	565

Table 9b - Referrals received by gender and grounds of referral

	а	b	С	d	е	f	h	j	k	1	m	n	0	N/A	Total
Female	134	26	8	6	16	50	<5	64	7	<5	41	11	17	0	375
Male	116	36	10	6	10	64	0	155	5	7	37	21	26	<5	473
Total	250	62	18	12	26	114	<5	219	12	10	78	32	43	<5	848

Table 10a - Children and young people referred by gender and age

	0	1	2	3	4	5	6	7	8	9	10	11	12	13	14	15	16+	Total
Female	18	14	10	13	9	20	12	19	12	9	6	10	14	25	42	27	14	260
Male	19	15	17	9	15	11	9	12	20	15	18	24	16	33	45	35	13	305
Total	37	29	27	22	24	31	21	31	32	24	24	34	30	58	87	62	27	565

Table 10b - Referrals received by gender and age

	0	1	2	3	4	5	6	7	8	9	10	11	12	13	14	15	16+	Total
Female	22	19	19	15	10	26	12	21	13	9	7	11	18	33	59	49	32	375
Male	23	21	24	12	25	11	13	14	21	22	24	26	20	47	79	59	32	473
Total	45	40	43	27	35	37	25	35	34	31	31	37	38	80	138	108	64	848

Table 11 - Joint reports received (not in custody)

Referrals	Children
56	39

Table 12 - Children and young people and referrals with reporter's decisions by decision

	Arrange a Children's Hearing (on new grounds)	No Hearing - diversion to other measures	No Hearing - family have taken action	No Hearing - insufficient evidence to proceed	No Hearing - measures already in place	No Hearing - refer to local authority	No indication of a need for compulsory measures
Children	152	10	18	43	123	124	252
Referrals	179	11	22	49	239	169	315

Total	
5	85
9	63

Table 13 - Children's hearings and pre hearing panels held

Hearing	PHP
989	126

Table 14 - Children and young people with Children's Hearings' decisions

Est	ccepted/ tablished - scharged	Compulsory Supervision Order Made	Considered in Review Disposal	Denied - Discharged	Total
	17	130	7	<5	153

Table 15 - Compulsory Supervision Orders

Children with CSOs made	Children with CSOs terminated	Children with CSOs at year end
130	127	273

Table 16 - Children and young people with Child Protection Orders



Table 17 - Interim Orders made

Interim Orders	Children
268	89

Table 18a - Proof applications determined

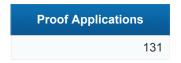


Table 18b - Children and young people with appeals



Table 19 - Children and young people subject to non-disclosure orders at year end

ND CSO Children	ND interim order children	Total children
27	5	32

Total

602 784

Fife

Table 1 - Children and young people referred and referrals received by gender

	Female	Male
Children	259	343
Referrals	314	470

Total
602
784

Table 2 - Children and young people referred and referrals received by source of referral

		Court	Education	Health	Other	Police	Relative	Reporter	Social Work	Total
(Children	17	17	12	18	254	5	7	300	602
ŀ	Referrals	17	18	13	18	389	6	7	316	784

Table 3 - Children and young people referred and referrals received by ground of referral

	а	b	С	d	е	f	g	h	i	j	k	m	n	o	
Children	288	75	28	25	37	74	6	6	<5	114	<5	46	20	17	
Referrals	296	78	28	25	37	75	6	6	<5	227	<5	52	22	17	

Fife

Table 4 - Children and young people referred and referrals received by age

	0	1	2	3	4	5	6	7	8	9	10	11	12	13	14	15	16+	To
Children	52	34	30	31	34	28	23	21	28	29	40	35	36	36	76	73	19	
Referrals	59	37	31	34	34	28	24	22	29	32	42	41	39	50	104	144	34	

Total
602
784

Fife

Table 5a - Children and young people referred by source and grounds of referral

	а	b	С	d	е	f	g	h	i i	j	k	m	n	o	Total
Court	13	<5	0	0	0	<5	0	0	0	0	0	<5	0	0	17
Education	<5	0	0	0	<5	0	0	0	0	0	0	<5	<5	12	17
Health	9	0	0	0	0	<5	0	0	0	0	0	<5	0	0	12
Other	12	<5	<5	0	<5	5	0	0	0	0	0	0	0	0	18
Police	20	57	7	16	24	11	<5	<5	0	114	<5	22	<5	0	254
Relative	<5	0	0	0	0	0	0	<5	0	0	0	<5	<5	0	5
Reporter	<5	<5	0	<5	<5	0	0	<5	0	0	0	0	0	0	7
Social Work	226	14	17	8	9	52	<5	<5	<5	0	0	16	12	5	300
Total	288	75	28	25	37	74	6	6	<5	114	<5	46	20	17	602

Fife

Table 5b - Referrals received by source and grounds of referral

	а	b	С	d	е	f	g	h	i i	j	k	m	n	o	Total
Court	13	<5	0	0	0	<5	0	0	0	0	0	<5	0	0	17
Education	<5	0	0	0	<5	0	0	0	0	0	0	<5	<5	12	18
Health	9	0	0	0	0	<5	0	0	0	0	0	<5	0	0	13
Other	12	<5	<5	0	<5	5	0	0	0	0	0	0	0	0	18
Police	20	57	7	16	24	11	<5	<5	0	227	<5	28	<5	0	389
Relative	<5	0	0	0	0	0	0	<5	0	0	0	<5	<5	0	6
Reporter	<5	<5	0	<5	<5	0	0	<5	0	0	0	0	0	0	7
Social Work	234	14	17	<10	9	53	<5	<5	<5	0	0	16	12	5	316
Total	296	78	28	25	37	75	6	6	<5	227	<5	52	22	17	784

Fife

Table 6a - Children and young people referred by source and age

	0	1	2	3	4	5	6	7	8	9	10	11	12	13	14	15	16+	Total
Court	6	<5	<5	0	0	<5	0	<5	0	<5	0	<5	0	<5	0	<5	0	17
Education	0	0	0	0	0	0	0	0	<5	<5	<5	<5	<5	0	9	<5	0	17
Health	0	0	<5	<5	<5	<5	<5	<5	0	<5	0	0	<5	0	<5	<5	0	12
Other	0	0	<5	0	<5	<5	<5	<5	<5	<5	<5	<5	<5	<5	0	0	0	18
Police	<5	<5	5	8	9	5	5	8	8	13	16	16	19	23	46	59	19	254
Relative	0	0	0	0	0	0	0	0	0	0	0	<5	0	<5	<5	<5	0	5
Reporter	0	0	0	<5	0	0	0	0	0	0	<5	<5	<5	0	<5	<5	0	7
Social Work	44	30	22	22	23	20	14	10	17	9	22	16	12	12	20	12	0	300
Total	52	34	30	31	34	28	23	21	28	29	40	35	36	36	76	73	19	602

Fife

Table 6b – Referrals received by age and source of referral

	0	1	2	3	4	5	6	7	8	9	10	11	12	13	14	15	16+	Total
Court	6	<5	<5	0	0	<5	0	<5	0	<5	0	<5	0	<5	0	<5	0	17
Education	0	0	0	0	0	0	0	0	<5	<5	<5	<5	<5	0	9	<5	0	18
Health	0	0	<5	<5	<5	<5	<5	<5	0	<5	0	0	<5	0	<5	<5	0	13
Other	0	0	<5	0	<5	<5	<5	<5	<5	<5	<5	<5	<5	<5	0	0	0	18
Police	<5	<5	5	8	9	5	5	8	8	16	16	18	22	34	71	123	34	389
Relative	0	0	0	0	0	0	0	0	0	0	0	<5	0	<5	<5	<5	0	6
Reporter	0	0	0	<5	0	0	0	0	0	0	<5	<5	<5	0	<5	<5	0	7
Social Work	49	33	23	23	23	20	15	10	17	9	22	16	12	12	20	12	0	316
Total	59	37	31	34	34	28	24	22	29	32	42	41	39	50	104	144	34	784

Fife

Table 7a - Children and young people referred by age and grounds of referral

	0	1	2	3	4	5	6	7	8	9	10	11	12	13	14	15	16+	Total
а	40	25	19	21	23	16	16	11	20	12	23	17	16	9	16	6	0	288
b	6	0	<5	<5	<5	<5	<5	7	<5	7	7	8	6	6	9	<5	<5	75
С	<5	6	<5	0	<5	<5	<5	<5	<5	<5	<5	0	<5	0	<5	0	0	28
d	<5	<5	<5	5	<5	<5	0	<5	<5	<5	<5	<5	0	<5	0	<5	0	25
е	<5	<5	<5	0	<5	<5	<5	<5	<5	<5	5	7	<5	0	5	<5	0	37
f	11	5	9	7	7	10	6	<5	<5	<5	7	<5	<5	0	<5	0	0	74
g	0	<5	0	0	<5	0	0	0	0	0	0	<5	<5	<5	0	0	0	6
h	0	<5	0	0	0	0	0	0	0	0	0	0	0	<5	0	<5	0	6
i	0	0	0	0	0	0	0	0	0	0	0	0	0	0	0	<5	0	<5
j	0	0	0	0	0	0	0	0	0	<5	<5	6	6	13	30	47	17	114
k	0	0	0	0	0	0	0	0	0	0	0	0	0	0	0	<5	0	<5
m	0	0	0	0	0	0	0	0	0	<5	<5	<5	<5	9	10	18	<5	46
n	0	0	0	0	0	0	0	0	<5	0	<5	<5	0	<5	9	<5	<5	20
0	0	0	0	0	0	0	0	0	<5	<5	<5	0	<5	<5	9	<5	0	17
Total	52	34	30	31	34	28	23	21	28	29	40	35	36	36	76	73	19	602

Fife

Table 7b - Referrals received by age and grounds of referral

	0	1	2	3	4	5	6	7	8	9	10	11	12	13	14	15	16+	Total
а	44	26	20	21	23	16	16	11	20	12	23	17	16	9	16	6	0	296
b	7	0	<5	<5	<5	<5	<5	7	<5	7	7	8	6	6	10	<5	<5	78
C	<5	6	<5	0	<5	<5	<5	<5	<5	<5	<5	0	<5	0	<5	0	0	28
d	<5	<5	<5	5	<5	<5	0	<5	<5	<5	<5	<5	0	<5	0	<5	0	25
е	<5	<5	<5	0	<5	<5	<5	<5	<5	<5	5	7	<5	0	5	<5	0	37
f	11	5	10	7	7	10	6	<5	<5	<5	7	<5	<5	0	<5	0	0	75
g	0	<5	0	0	<5	0	0	0	0	0	0	<5	<5	<5	0	0	0	6
h	0	<5	0	0	0	0	0	0	0	0	0	0	0	<5	0	<5	0	6
i	0	0	0	0	0	0	0	0	0	0	0	0	0	0	0	<5	0	<5
j	0	0	0	0	0	0	0	0	0	<10	<5	8	9	22	53	99	29	227
k	0	0	0	0	0	0	0	0	0	0	0	0	0	0	0	<5	0	<5
m	0	0	0	0	0	0	0	0	0	<5	<5	<5	<5	9	10	23	<5	52
n	0	0	0	0	0	0	0	0	<5	0	<5	<5	0	<5	9	<5	<5	22
0	0	0	0	0	0	0	0	0	<5	<5	<5	0	<5	<5	9	<5	0	17
Total	59	37	31	34	34	28	24	22	29	32	42	41	39	50	104	144	34	784

Fife

Table 8 – Children and young people referred and referrals received by referral type

	Non-Offence	Offence	Total
Children	509	115	602
Referrals	554	230	784

Table 9a - Children and young people referred by gender and grounds of referral

	а	b	С	d	е	f	g	h	i	j	k	m	n	o	Total
Female	136	46	16	10	20	30	<5	<5	<5	23	0	22	6	6	259
Male	152	29	12	15	17	44	<10	<5	0	91	<5	24	14	11	343
Total	288	75	28	25	37	74	6	6	<5	114	<5	46	20	17	602

Table 9b - Referrals received by gender and grounds of referral

	а	b	С	d	е	f	g	h	i	j	k	m	n	o	Total
Female	141	49	16	10	20	31	<5	<5	<5	50	0	25	6	6	314
Male	155	29	12	15	17	44	<10	<5	0	177	<5	27	16	11	470
Total	296	78	28	25	37	75	6	6	<5	227	<5	52	22	17	784

Fife

Table 10a - Children and young people referred by gender and age

	0	1	2	3	4	5	6	7	8	9	10	11	12	13	14	15	16+	Total
Female	20	15	14	13	18	13	11	8	11	11	19	20	14	13	36	25	<5	259
Male	32	19	16	18	16	15	12	13	17	18	21	15	22	23	40	48	15	343
Total	52	34	30	31	34	28	23	21	28	29	40	35	36	36	76	73	19	602

Table 10b - Referrals received by gender and age

	0	1	2	3	4	5	6	7	8	9	10	11	12	13	14	15	16+	Total
Female	24	16	15	15	18	13	12	8	12	11	19	22	14	18	46	44	7	314
Male	35	21	16	19	16	15	12	14	17	21	23	19	25	32	58	100	27	470
Total	59	37	31	34	34	28	24	22	29	32	42	41	39	50	104	144	34	784

Table 11 - Joint reports received (not in custody)

Referrals	Children
75	51

Fife

Table 12 - Children and young people and referrals with reporter's decisions by decision

	Arrange a Children's Hearing (on new grounds)	No Hearing - diversion to other measures	No Hearing - family have taken action	No Hearing - insufficient evidence to proceed	No Hearing - measures already in place	No Hearing - refer to local authority	No indication of a need for compulsory measures
Children	287	<5	40	57	126	63	181
Referrals	337	<5	44	58	222	79	196

Total
648
888

Table 13 - Children's hearings and pre hearing panels held

Hearing	PHP
2,330	389

Table 14 - Children and young people with Children's Hearings' decisions

Accepted/ Established - Discharged	Compulsory Supervision Order Made	Considered in Review Disposal	Denied - Discharged	Total
14	214	13	<5	234

Table 15 - Compulsory Supervision Orders

Children with CSOs made	Children with CSOs terminated	Children with CSOs at year end
214	223	680

Fife

Table 16 - Children and young people with Child Protection Orders




Table 17 - Interim Orders made

Interim Orders	Children
973	257

Table 18a - Proof applications determined




Table 18b - Children and young people with appeals



Table 19 - Children and young people subject to non-disclosure orders at year end

ND CSO Children	ND interim order children	Total children
95	7	102

Table 1 - Children and young people referred and referrals received by gender

	Female	Male	Total
Children	830	1,096	1,926
Referrals	1,382	2,118	3,500

Table 2 - Children and young people referred and referrals received by source of referral

	Court	Education	Health	Other	PF	Police	Relative	Reporter	Social Work	Total	
Children	38	61	9	6	<5	1,296	13	34	579	1,926	
Referrals	38	62	9	6	<5	2,722	13	34	614	3,500	

Table 3 - Children and young people referred and referrals received by ground of referral

	а	b	С	d	е	f	g	h	i	j	k	ı	m	n	o	N/A	Total
Children	683	265	90	69	193	330	28	17	5	401	13	9	272	109	78	6	1,926
Referrals	734	276	91	69	201	362	28	37	6	1,001	13	9	720	178	78	9	3,500

Table 4 - Children and young people referred and referrals received by age

	0	1	2	3	4	5	6	7	8	9	10	11	12	13	14	15	16+
Children	172	83	109	83	77	82	103	99	93	78	107	86	151	156	236	263	102
Referrals	186	97	119	98	85	85	116	114	99	85	125	108	225	312	547	696	403

Total
1,926
3,500

Table 5a - Children and young people referred by source and grounds of referral

	а	b	С	d	е	f	g	h	i	j	k	1	m	n	o	N/A	Total
Court	21	6	<5	<5	<5	5	0	0	0	<5	0	0	0	<5	9	0	38
Education	10	<5	0	0	0	0	0	0	0	0	0	0	<5	<5	50	0	61
Health	<5	0	<5	0	0	<5	0	0	0	0	0	0	<5	<5	0	0	9
Other	<5	<5	0	0	0	0	0	0	0	<5	0	0	<5	0	0	0	6
PF	0	<5	0	0	0	0	0	0	0	<5	0	0	0	0	0	0	<5
Police	233	182	45	39	157	202	12	15	<5	401	13	9	245	97	8	<5	1,296
Relative	10	0	0	0	0	0	0	0	0	0	0	0	<5	<5	<5	0	13
Reporter	14	<5	<5	<5	<5	<5	<5	0	0	0	0	0	6	<5	<5	0	34
Social Work	402	78	40	26	32	126	15	<5	<5	0	0	0	25	5	9	<5	579
Total	683	265	90	69	193	330	28	17	5	401	13	9	272	109	78	6	1,926

Table 5b - Referrals received by source and grounds of referral

	а	b	С	d	е	f	g	h	i	j	k	1	m	n	o	N/A	Total
Court	21	6	<5	<5	<5	5	0	0	0	<5	0	0	0	<5	9	0	38
Education	11	<5	0	0	0	0	0	0	0	0	0	0	<5	<5	50	0	62
Health	<5	0	<5	0	0	<5	0	0	0	0	0	0	<5	<5	0	0	9
Other	<5	<5	0	0	0	0	0	0	0	<5	0	0	<5	0	0	0	6
PF	0	<5	0	0	0	0	0	0	0	<5	0	0	0	0	0	0	<5
Police	254	186	45	39	162	224	<15	35	<10	998	13	9	682	165	8	7	2,722
Relative	10	0	0	0	0	0	0	0	0	0	0	0	<5	<5	<5	0	13
Reporter	14	<5	<5	<5	<5	<5	<5	0	0	0	0	0	6	<5	<5	0	34
Social Work	416	78	40	26	32	127	15	<5	<5	0	0	0	25	5	9	<5	614
Total	734	276	91	69	201	362	28	37	6	1,001	13	9	720	178	78	9	3,500

Table 6a - Children and young people referred by source and age

	0	1	2	3	4	5	6	7	8	9	10	11	12	13	14	15	16+	Total
Court	7	<5	<5	<5	<5	0	<5	0	<5	<5	0	<5	<5	<5	<5	<5	<5	38
Education	0	0	0	0	<5	<5	<5	<5	<5	<5	<5	5	8	9	15	8	0	61
Health	0	<5	<5	<5	0	0	0	<5	0	0	<5	0	0	<5	0	0	<5	9
Other	<5	0	0	0	0	0	0	0	<5	0	0	0	<5	0	0	<5	<5	6
PF	0	0	0	0	0	0	0	0	0	0	0	0	<5	<5	0	0	0	<5
Police	54	39	58	46	51	51	59	56	51	52	70	63	108	122	192	245	100	1,296
Relative	<5	0	0	<5	0	0	<5	<5	<5	0	0	0	<5	0	<5	<5	0	13
Reporter	<5	<5	<5	<5	<5	0	<5	5	<5	<5	<5	0	0	<5	5	<5	<5	34
Social Work	113	43	50	37	23	32	37	40	35	24	36	21	31	26	26	12	<5	579
Total	172	83	109	83	77	82	103	99	93	78	107	86	151	156	236	263	102	1,926

Table 6b – Referrals received by age and source of referral

	0	1	2	3	4	5	6	7	8	9	10	11	12	13	14	15	16+	Total
Court	7	<5	<5	<5	<5	0	<5	0	<5	<5	0	<5	<5	<5	<5	<5	<5	38
Education	0	0	0	0	<5	<5	<5	<5	<5	<5	<5	5	8	9	15	9	0	62
Health	0	<5	<5	<5	0	0	0	<5	0	0	<5	0	0	<5	0	0	<5	9
Other	<5	0	0	0	0	0	0	0	<5	0	0	0	<5	0	0	<5	<5	6
PF	0	0	0	0	0	0	0	0	0	0	0	0	<5	<5	0	0	0	<5
Police	56	43	64	51	54	52	66	61	55	55	81	80	178	270	495	666	395	2,722
Relative	<5	0	0	<5	0	0	<5	<5	<5	0	0	0	<5	0	<5	<5	0	13
Reporter	<5	<5	<5	<5	<5	0	<5	5	<5	<5	<5	0	0	<5	5	<5	<5	34
Social Work	118	47	51	39	25	<35	40	42	35	25	36	21	31	27	27	14	<5	614
Total	186	97	119	98	85	85	116	114	99	85	125	108	225	312	547	696	403	3,500

Table 7a - Children and young people referred by age and grounds of referral

	0	1	2	3	4	5	6	7	8	9	10	11	12	13	14	15	16+	Total
а	121	42	59	54	37	33	52	45	44	41	38	28	38	26	24	18	<5	683
b	20	12	23	18	13	16	18	23	16	11	14	15	16	25	9	14	<5	265
С	13	6	9	<5	<5	9	7	<5	5	<5	8	<5	6	0	7	<5	<5	90
d	8	5	<5	<5	<5	8	8	6	<5	<5	6	<5	<5	<5	<5	<5	0	69
е	14	9	8	5	10	9	18	14	6	14	17	9	19	14	17	7	<5	193
f	42	34	33	18	25	23	24	20	23	15	20	15	21	10	9	9	0	330
g	<5	<5	5	0	<5	<5	<5	<5	<5	<5	<5	0	0	<5	<5	<5	<5	28
h	0	0	0	0	0	0	0	0	0	0	0	<5	0	<5	6	5	<5	17
i e	0	0	0	0	0	0	0	0	0	0	0	0	0	<5	0	<5	0	5
j	0	0	0	0	0	0	0	0	<5	<5	13	12	43	61	113	156	67	401
k	0	0	0	0	0	0	0	0	0	0	0	0	0	0	<5	5	5	13
1	0	0	0	0	0	0	0	0	0	0	0	0	0	<5	<5	<5	<5	9
m	0	0	0	<5	<5	0	<5	<5	5	<5	8	9	26	32	68	88	50	272
n	0	0	<5	0	0	0	0	<5	0	<5	5	<5	9	19	31	23	19	109
0	0	0	0	0	<5	0	<5	<5	<5	<5	<5	7	11	14	22	12	0	78
N/A	0	0	<5	0	0	0	0	<5	0	0	<5	<5	0	<5	<5	0	0	6
Total	172	83	109	83	77	82	103	99	93	78	107	86	151	156	236	263	102	1,926

Table 7b - Referrals received by age and grounds of referral

	0	1	2	3	4	5	6	7	8	9	10	11	12	13	14	15	16+	Total
а	124	44	62	58	38	34	55	48	44	43	39	31	40	28	24	<25	<5	734
b	20	12	24	19	13	16	18	24	16	11	14	15	17	28	<15	15	<5	276
С	13	6	9	<5	<5	9	7	<5	5	<5	9	<5	6	0	7	<5	<5	91
d	8	5	<5	<5	<5	8	8	6	<5	<5	6	<5	<5	<5	<5	<5	0	69
е	16	9	8	<10	10	9	18	15	6	15	17	9	19	14	19	7	<5	201
f	42	36	33	21	27	23	28	20	25	16	21	19	23	10	9	9	0	362
g	<5	<5	5	0	<5	<5	<5	<5	<5	<5	<5	0	0	<5	<5	<5	<5	28
h	0	0	0	0	0	0	0	0	0	0	0	<5	0	<10	14	7	8	37
i	0	0	0	0	0	0	0	0	0	0	0	0	0	<5	0	<5	0	6
j	0	0	0	0	0	0	0	0	<5	<5	15	15	75	130	236	351	176	1,001
k	0	0	0	0	0	0	0	0	0	0	0	0	0	0	<5	<10	5	13
I	0	0	0	0	0	0	0	0	0	0	0	0	0	<5	<5	<5	<5	9
m	0	0	0	<5	<5	0	<5	<5	5	6	11	11	50	68	157	236	166	720
n	0	0	<5	0	0	0	0	<5	0	<5	5	<5	9	28	58	36	35	178
0	0	0	0	0	<5	0	<5	<5	<5	<5	<5	7	11	14	22	12	0	78
N/A	0	0	<5	0	0	0	0	<5	0	0	<5	<5	0	<5	<5	0	0	9
Total	186	97	119	98	85	85	116	114	99	85	125	108	225	312	547	696	403	3,500

Table 8 – Children and young people referred and referrals received by referral type

	Non-Offence	Offence	Total
Children	1,658	396	1,926
Referrals	2,506	994	3,500

Table 9a - Children and young people referred by gender and grounds of referral

	а	b	С	d	е	f	g	h	i	j	k	1	m	n	O	N/A	Total
Female	313	122	40	34	98	167	14	7	<5	93	5	<5	118	45	38	<5	830
Male	370	143	50	35	95	163	14	10	<5	308	8	6	154	64	40	<5	1,096
Total	683	265	90	69	193	330	28	17	5	401	13	9	272	109	78	6	1,926

Table 9b - Referrals received by gender and grounds of referral

	а	b	С	d	е	f	g	h	i	j	k	1	m	n	0	N/A	Total
Female	340	128	40	34	103	182	14	13	<5	195	5	<5	337	80	38	7	1,382
Male	394	148	51	35	98	180	14	24	<5	806	8	6	383	98	40	<5	2,118
Total	734	276	91	69	201	362	28	37	6	1,001	13	9	720	178	78	9	3,500

Table 10a - Children and young people referred by gender and age

	0	1	2	3	4	5	6	7	8	9	10	11	12	13	14	15	16+	Total
Female	83	43	50	43	24	39	43	53	39	32	47	37	68	65	87	86	40	830
Male	89	40	59	40	53	43	60	46	54	46	60	49	83	91	149	177	62	1,096
Total	172	83	109	83	77	82	103	99	93	78	107	86	151	156	236	263	102	1,926

Table 10b - Referrals received by gender and age

	0	1	2	3	4	5	6	7	8	9	10	11	12	13	14	15	16+	Total
Female	90	49	53	48	26	40	46	62	42	33	51	49	103	116	194	231	149	1,382
Male	96	48	66	50	59	45	70	52	57	52	74	59	122	196	353	465	254	2,118
Total	186	97	119	98	85	85	116	114	99	85	125	108	225	312	547	696	403	3,500

Table 11 - Joint reports received (not in custody)

Referrals	Children
607	278

Table 12 - Children and young people and referrals with reporter's decisions by decision

	Arrange a Children's Hearing (on new grounds)	No Hearing - diversion to other measures	No Hearing - family have taken action	No Hearing - insufficient evidence to proceed	No Hearing - measures already in place	No Hearing - refer to local authority	No indication of a need for compulsory measures
Children	450	<5	99	166	357	453	722
Referrals	608	<5	117	189	1,375	611	873

Total
1,983
3,713

Table 13 - Children's hearings and pre hearing panels held

Hearing	PHP
6,275	479

Table 14 - Children and young people with Children's Hearings' decisions

Accepted/ Established - Discharged	Compulsory Supervision Order Made	Considered in Review Disposal	Denied - Discharged	Total
29	335	22	13	393

Table 15 - Compulsory Supervision Orders

Children with CSOs made	Children with CSOs terminated	Children with CSOs at year end
335	509	1,898

Table 16 - Children and young people with Child Protection Orders




Table 17 - Interim Orders made

Interim Orders	Children
2,350	482

Table 18a - Proof applications determined




Table 18b - Children and young people with appeals



Table 19 - Children and young people subject to non-disclosure orders at year end

ND CSO Children	ND interim order children	Total children
335	24	355

Table 1 - Children and young people referred and referrals received by gender

Total

506

1,236

	Female	Male
Children	220	286
Referrals	560	676

Table 2 - Children and young people referred and referrals received by source of referral

	Court	Education	Other	PF	Police	Relative	Reporter	Social Work	Tota	ı
Children	11	25	14	<5	372	13	<5	140	50	06
Referrals	11	26	14	<5	1,009	13	<5	160	1,23	36

Table 3 - Children and young people referred and referrals received by ground of referral

	а	b	С	d	е	f	g	h	j	k	10	m	n	o	Total
Children	185	38	19	15	53	60	<5	13	189	5	<5	65	59	33	506
Referrals	287	39	20	16	60	66	<5	14	422	7	<5	178	144	35	1,236

Table 4 - Children and young people referred and referrals received by age

	0	1	2	3	4	5	6	7	8	9	10	11	12	13	14	15	16+
Children	31	25	23	20	22	26	13	16	22	13	23	21	40	68	90	95	19
Referrals	39	34	37	26	28	57	19	22	34	22	32	60	106	185	195	233	107

Total
506
1,236

Table 5a - Children and young people referred by source and grounds of referral

	а	b	С	d	е	f	g	h	j	k	1	m	n	o	Total
Court	9	<5	<5	<5	0	0	<5	0	<5	0	0	0	0	0	11
Education	<5	0	0	0	0	0	0	0	0	0	0	0	<5	23	25
Other	10	0	0	0	<5	0	0	0	0	0	0	<5	0	0	14
PF	0	0	0	0	0	0	0	0	<5	0	0	0	0	0	<5
Police	79	27	9	9	46	42	<5	<5	188	5	<5	62	48	<5	372
Relative	11	<5	0	0	0	0	0	0	0	0	0	<5	0	0	13
Reporter	0	0	0	0	0	0	0	0	0	0	0	<5	<5	0	<5
Social Work	98	9	9	<5	5	20	0	10	0	0	0	6	12	8	140
Total	185	38	19	15	53	60	<5	13	189	5	<5	65	59	33	506

Table 5b - Referrals received by source and grounds of referral

	а	b	С	d	е	f	g	h	j	k	1	m	n	o	Total
Court	<10	<5	<5	<5	0	0	<5	0	<5	0	0	0	0	0	11
Education	<5	0	0	0	0	0	0	0	0	0	0	0	<5	24	26
Other	10	0	0	0	<5	0	0	0	0	0	0	<5	0	0	14
PF	0	0	0	0	0	0	0	0	<5	0	0	0	0	0	<5
Police	154	28	9	9	51	44	<5	<5	420	7	<5	167	130	<5	1,009
Relative	11	<5	0	0	0	0	0	0	0	0	0	<5	0	0	13
Reporter	0	0	0	0	0	0	0	0	0	0	0	<5	<5	0	<5
Social Work	102	9	9	<5	6	22	0	10	0	0	0	8	12	8	160
Total	287	39	20	16	60	66	<5	14	422	7	<5	178	144	35	1,236

Table 6a - Children and young people referred by source and age

	0	1	2	3	4	5	6	7	8	9	10	11	12	13	14	15	16+	Total
Court	<5	<5	<5	0	<5	<5	0	0	0	<5	0	0	0	0	<5	<5	0	11
Education	0	0	0	0	0	0	<5	<5	<5	0	<5	<5	<5	9	6	<5	0	25
Other	0	<5	<5	0	<5	<5	<5	<5	<5	0	0	<5	0	<5	0	0	0	14
PF	0	0	0	0	0	0	0	0	0	0	0	0	0	0	0	0	<5	<5
Police	16	14	14	14	10	20	6	5	15	9	10	13	32	53	78	88	19	372
Relative	0	0	0	<5	<5	0	<5	<5	<5	<5	<5	0	<5	<5	0	0	0	13
Reporter	0	0	0	0	0	0	0	0	0	0	0	0	0	<5	0	<5	0	<5
Social Work	16	6	8	8	8	12	<5	9	<5	5	11	8	10	7	12	13	<5	140
Total	31	25	23	20	22	26	13	16	22	13	23	21	40	68	90	95	19	506

Table 6b – Referrals received by age and source of referral

	0	1	2	3	4	5	6	7	8	9	10	11	12	13	14	15	16+	Total
Court	<5	<5	<5	0	<5	<5	0	0	0	<5	0	0	0	0	<5	<5	0	11
Education	0	0	0	0	0	0	<5	<5	<5	0	<5	<5	<5	9	<10	<5	0	26
Other	0	<5	<5	0	<5	<5	<5	<5	<5	0	0	<5	0	<5	0	0	0	14
PF	0	0	0	0	0	0	0	0	0	0	0	0	0	0	0	0	<5	<5
Police	18	22	26	17	13	41	10	7	25	13	17	50	92	165	175	215	103	1,009
Relative	0	0	0	<5	<5	0	<5	<5	<5	<5	<5	0	<5	<5	0	0	0	13
Reporter	0	0	0	0	0	0	0	0	0	0	0	0	0	<5	0	<5	0	<5
Social Work	18	7	8	<10	10	14	<5	12	<5	7	12	8	11	8	13	13	<5	160
Total	39	34	37	26	28	57	19	22	34	22	32	60	106	185	195	233	107	1,236

Table 7a - Children and young people referred by age and grounds of referral

	0	1	2	3	4	5	6	7	8	9	10	11	12	13	14	15	16+	Total
а	20	13	17	11	16	19	10	12	12	10	10	12	10	10	8	6	0	185
b	<5	<5	0	<5	<5	5	<5	0	<5	<5	<5	<5	5	<5	5	<5	<5	38
С	<5	<5	<5	<5	<5	0	<5	<5	<5	<5	0	0	<5	<5	<5	<5	0	19
d	<5	0	<5	<5	<5	0	0	0	0	<5	0	0	<5	0	<5	0	0	15
е	6	7	<5	<5	<5	5	<5	<5	<5	<5	<5	<5	<5	<5	6	<5	0	53
f	11	7	5	5	5	6	<5	<5	<5	0	<5	<5	<5	<5	<5	<5	<5	60
g	0	<5	<5	0	0	<5	0	0	<5	0	0	0	0	0	0	0	0	<5
h	<5	<5	0	0	0	0	0	<5	0	0	<5	<5	0	0	<5	<5	0	13
j	0	0	0	0	0	0	0	0	<5	<5	<5	<5	17	43	54	67	15	189
k	0	0	0	0	0	0	0	0	0	0	0	0	0	<5	<5	<5	<5	5
1	0	0	0	0	0	0	0	0	0	0	0	0	0	<5	0	<5	<5	<5
m	0	0	0	0	0	<5	0	<5	<5	0	<5	<5	<5	12	18	23	8	65
n	0	0	0	0	0	0	0	<5	0	0	<5	<5	9	11	13	17	<5	59
0	0	0	0	0	0	0	<5	<5	<5	0	<5	<5	<5	10	10	<5	0	33
Total	31	25	23	20	22	26	13	16	22	13	23	21	40	68	90	95	19	506

Table 7b - Referrals received by age and grounds of referral

	0	1	2	3	4	5	6	7	8	9	10	11	12	13	14	15	16+	Total
а	22	14	26	15	18	41	14	15	15	13	11	30	28	10	8	7	0	287
b	<5	<5	0	<5	<5	5	<5	0	<5	<5	<5	<5	5	<5	5	<5	<5	39
С	<5	<5	<5	<5	<5	0	<5	<5	<5	<5	0	0	<5	<5	<5	<5	0	20
d	<5	0	<5	<5	<5	0	0	0	0	<5	0	0	<5	0	<5	0	0	16
е	6	9	<5	<5	<5	6	<5	<5	<5	<5	<5	<5	<5	<5	7	<5	0	60
f	11	9	5	5	5	7	<5	<5	<5	0	<5	<5	<5	<5	<5	<5	<5	66
g	0	<5	<5	0	0	<5	0	0	<5	0	0	0	0	0	0	0	0	<10
h	<5	<5	0	0	0	0	0	<5	0	0	<5	<5	0	0	<5	<5	0	14
j	0	0	0	0	0	0	0	0	<5	<5	5	5	52	88	100	125	40	422
k	0	0	0	0	0	0	0	0	0	0	0	0	0	<5	<5	<5	<5	7
1	0	0	0	0	0	0	0	0	0	0	0	0	0	<5	0	<5	<5	<5
m	0	0	0	0	0	<5	0	<5	7	0	<5	5	5	40	34	59	24	178
n	0	0	0	0	0	0	0	<5	0	0	<5	14	11	30	24	19	41	144
0	0	0	0	0	0	0	<5	<5	<5	0	<5	<5	<5	10	10	<5	0	35
Total	39	34	37	26	28	57	19	22	34	22	32	60	106	185	195	233	107	1,236

Table 8 – Children and young people referred and referrals received by referral type

	Non-Offence	Offence	Total
Children	383	190	506
Referrals	811	425	1,236

Table 9a - Children and young people referred by gender and grounds of referral

	а	b	С	d	е	f	g	h	j	k	- 1	m	n	o	Total
Female	95	21	10	8	33	30	<5	6	55	<5	<5	28	24	19	220
Male	90	17	9	7	20	30	<5	7	134	<5	<5	37	35	14	286
Total	185	38	19	15	53	60	<5	13	189	5	<5	65	59	33	506

Table 9b - Referrals received by gender and grounds of referral

	а	b	С	d	е	f	g	h	j	k	ı	m	n	o	Total
Female	141	22	10	9	37	34	<5	7	108	<10	<5	115	78	19	560
Male	146	17	10	7	23	32	<5	7	314	<5	<5	63	66	16	676
Total	287	39	20	16	60	66	<5	14	422	7	<5	178	144	35	1,236

Table 10a - Children and young people referred by gender and age

	0	1	2	3	4	5	6	7	8	9	10	11	12	13	14	15	16+	Total
Female	16	15	14	10	11	10	6	9	12	8	10	6	14	29	40	33	8	220
Male	15	10	9	10	11	16	7	7	10	5	13	15	26	39	50	62	11	286
Total	31	25	23	20	22	26	13	16	22	13	23	21	40	68	90	95	19	506

Table 10b - Referrals received by gender and age

	0	1	2	3	4	5	6	7	8	9	10	11	12	13	14	15	16+	Total
Female	19	21	27	12	15	33	8	15	14	14	12	7	20	99	84	89	71	560
Male	20	13	10	14	13	24	11	7	20	8	20	53	86	86	111	144	36	676
Total	39	34	37	26	28	57	19	22	34	22	32	60	106	185	195	233	107	1,236

Table 11 - Joint reports received (not in custody)

Referrals	Children
106	65

Table 12 - Children and young people and referrals with reporter's decisions by decision

	Arrange a Children's Hearing (on new grounds)	No Hearing - diversion to other measures	No Hearing - family have taken action	No Hearing - insufficient evidence to proceed	No Hearing - measures already in place	No Hearing - refer to local authority	No indication of a need for compulsory measures
Children	139	<5	24	37	169	130	208
Referrals	219	<5	31	41	626	203	283

Total
586
1,387

Table 13 - Children's hearings and pre hearing panels held

Hearing	PHP
1,103	123

Table 14 - Children and young people with Children's Hearings' decisions

_	Accepted/ Established - Discharged	Compulsory Supervision Order Made	Considered in Review Disposal	Denied - Discharged	Total
	6	112	8	<5	125

Table 15 - Compulsory Supervision Orders

C	Children with CSOs made	Children with CSOs terminated	Children with CSOs at year end
	112	136	283

Table 16 - Children and young people with Child Protection Orders



Table 17 - Interim Orders made

Interim Orders	Children
455	117

Table 18a - Proof applications determined




Table 18b - Children and young people with appeals



Table 19 - Children and young people subject to non-disclosure orders at year end

ND CSO Children	ND interim order children	Total children
19	10	29

Table 1 - Children and young people referred and referrals received by gender

	Female	Male	Total
Children	185	213	398
Referrals	255	363	618

Table 2 - Children and young people referred and referrals received by source of referral

	Court	Education	Health	Other	PF	Police	Relative	Reporter	Social Work	Total
Children	<5	54	<5	<5	<5	300	<5	7	61	398
Referrals	<5	57	<5	<5	<5	476	<5	7	64	618

Table 3 - Children and young people referred and referrals received by ground of referral

	а	b	С	d	е	f	g	j	k	1	m	n	o	Total
Children	119	19	8	5	45	171	<5	40	<5	<5	16	31	49	398
Referrals	129	19	8	5	46	239	<5	84	<5	<5	22	41	51	618

Total

398 618

Table 4 - Children and young people referred and referrals received by age

	0	1	2	3	4	5	6	7	8	9	10	11	12	13	14	15	16+
Children	35	23	22	13	17	20	17	29	29	23	27	17	25	27	37	49	13
Referrals	50	27	34	19	38	25	18	34	34	25	38	19	33	35	60	101	28

Table 5a - Children and young people referred by source and grounds of referral

	а	b	С	d	е	f	g	j	k	1	m	n	o	Total
Court	0	0	0	0	0	<5	0	0	0	0	0	0	0	<5
Education	6	0	0	0	0	0	0	0	0	0	0	5	47	54
Health	<5	0	0	0	0	0	0	0	0	0	0	0	0	<5
Other	<5	0	0	0	0	0	0	0	0	0	0	<5	<5	<5
PF	0	0	0	0	0	0	0	<5	0	0	0	0	0	<5
Police	74	15	<5	<5	40	160	<5	40	<5	<5	11	23	0	300
Relative	<5	0	0	0	0	<5	0	0	0	0	0	0	0	<5
Reporter	<5	<5	0	0	0	<5	0	0	0	<5	<5	0	0	7
Social Work	36	<5	5	<5	5	9	<5	0	0	0	6	5	<5	61
Total	119	19	8	5	45	171	<5	40	<5	<5	16	31	49	398

Table 5b - Referrals received by source and grounds of referral

	а	b	С	d	е	f	g	j	k	1	m	n	o	Total
Court	0	0	0	0	0	<5	0	0	0	0	0	0	0	<5
Education	6	0	0	0	0	0	0	0	0	0	0	5	49	57
Health	<5	0	0	0	0	0	0	0	0	0	0	0	0	<5
Other	<5	0	0	0	0	0	0	0	0	0	0	<5	<5	<5
PF	0	0	0	0	0	0	0	<5	0	0	0	0	0	<5
Police	76	15	<5	<5	41	227	<5	82	<5	<5	15	30	0	476
Relative	<5	0	0	0	0	<5	0	0	0	0	0	0	0	<5
Reporter	<5	<5	0	0	0	<5	0	0	0	<5	<5	0	0	7
Social Work	36	<5	5	<5	5	9	<5	0	0	0	<10	<10	<5	64
Total	129	19	8	5	46	239	<5	84	<5	<5	22	41	51	618

Table 6a - Children and young people referred by source and age

	0	1	2	3	4	5	6	7	8	9	10	11	12	13	14	15	16+	Total
Court	0	0	0	<5	0	0	0	0	0	0	0	0	0	0	0	0	0	<5
Education	0	0	0	0	0	<5	<5	<5	6	<5	<5	<5	5	11	8	15	0	54
Health	<5	0	0	<5	0	0	0	0	0	0	0	0	0	0	0	0	0	<5
Other	0	0	0	0	0	<5	<5	0	<5	0	0	0	<5	0	0	0	0	<5
PF	0	0	0	0	0	0	0	0	0	0	0	0	0	0	<5	<5	0	<5
Police	20	22	20	11	13	15	13	25	18	15	22	13	16	16	27	38	13	300
Relative	0	0	<5	0	<5	<5	0	0	<5	0	0	0	0	0	0	0	0	<5
Reporter	0	0	0	0	0	0	0	0	0	<5	<5	0	<5	0	<5	<5	0	7
Social Work	17	<5	<5	<5	<5	<5	<5	<5	<5	<5	<5	<5	<5	<5	7	<5	<5	61
Total	35	23	22	13	17	20	17	29	29	23	27	17	25	27	37	49	13	398

Table 6b – Referrals received by age and source of referral

	0	1	2	3	4	5	6	7	8	9	10	11	12	13	14	15	16+	Total
Court	0	0	0	<5	0	0	0	0	0	0	0	0	0	0	0	0	0	<5
Education	0	0	0	0	0	<5	<5	<5	6	<5	<5	<5	6	11	9	15	0	57
Health	<5	0	0	<5	0	0	0	0	0	0	0	0	0	0	0	0	0	<5
Other	0	0	0	0	0	<5	<5	0	<5	0	0	0	<5	0	0	0	0	<10
PF	0	0	0	0	0	0	0	0	0	0	0	0	0	0	<5	<5	0	<5
Police	28	<30	31	16	34	18	14	29	22	17	33	15	21	22	41	82	<30	476
Relative	0	0	<5	0	<5	<5	0	0	<5	0	0	0	0	0	0	0	0	<10
Reporter	0	0	0	0	0	0	0	0	0	<5	<5	0	<5	0	<5	<5	0	7
Social Work	20	<5	<5	<5	<5	<5	<5	<5	<5	<5	<5	<5	<5	<5	7	<5	<5	64
Total	50	27	34	19	38	25	18	34	34	25	38	19	33	35	60	101	28	618

Table 7a - Children and young people referred by age and grounds of referral

	0	1	2	3	4	5	6	7	8	9	10	11	12	13	14	15	16+	Total
а	20	7	8	<5	12	8	<5	6	11	8	13	7	5	<5	<5	<5	0	119
b	<5	<5	<5	<5	0	0	0	<5	0	<5	<5	<5	<5	<5	6	<5	0	19
С	<5	0	0	0	<5	0	<5	0	0	<5	<5	<5	0	0	0	0	0	8
d	<5	0	<5	0	0	<5	<5	0	0	0	0	0	0	0	0	<5	0	5
е	<5	<5	<5	<5	<5	<5	0	6	<5	7	<5	<5	<5	<5	<5	<5	0	45
f	19	15	15	10	8	10	10	19	11	8	17	6	8	<5	8	7	<5	171
g	<5	0	0	<5	0	0	0	0	<5	0	0	<5	0	0	0	0	0	<5
j	0	0	0	0	0	0	0	0	0	0	0	<5	<5	<5	9	20	10	40
k	0	0	0	0	0	0	0	0	0	0	0	0	0	<5	0	<5	0	<5
1	0	0	0	0	0	0	0	0	0	0	0	0	0	0	<5	<5	0	<5
m	0	0	0	0	0	0	0	0	0	0	0	0	0	<5	<5	10	<5	16
n	0	0	0	0	0	0	0	0	0	0	0	0	<5	5	7	12	<5	31
o	0	0	0	0	0	<5	<5	<5	6	<5	0	<5	5	9	8	15	0	49
Total	35	23	22	13	17	20	17	29	29	23	27	17	25	27	37	49	13	398

Table 7b - Referrals received by age and grounds of referral

	0	1	2	3	4	5	6	7	8	9	10	11	12	13	14	15	16+	Total
а	21	7	9	<5	13	10	<5	6	12	8	13	7	5	<5	<5	<5	0	129
b	<5	<5	<5	<5	0	0	0	<5	0	<5	<5	<5	<5	<5	6	<5	0	19
С	<5	0	0	0	<5	0	<5	0	0	<5	<5	<5	0	0	0	0	0	8
d	<5	0	<5	0	0	<5	<5	0	0	0	0	0	0	0	0	<5	0	5
е	<5	<5	<5	<5	<5	<5	0	6	<5	7	<5	<5	<5	<5	<5	5	0	46
f	25	18	23	14	22	13	11	21	13	9	26	8	12	<5	10	8	<5	239
g	<5	0	0	<5	0	0	0	0	<5	0	0	<5	0	0	0	0	0	<10
j	0	0	0	0	0	0	0	0	0	0	0	<5	<5	7	19	35	18	84
k	0	0	0	0	0	0	0	0	0	0	0	0	0	<5	0	<5	0	<5
1	0	0	0	0	0	0	0	0	0	0	0	0	0	0	<5	<5	0	<5
m	0	0	0	0	0	0	0	0	0	0	0	0	0	<5	<5	15	<5	22
n	0	0	0	0	0	0	0	0	0	0	0	0	<5	5	9	19	<5	41
0	0	0	0	0	0	<5	<5	<5	6	<5	0	<5	6	9	8	15	0	51
Total	50	27	34	19	38	25	18	34	34	25	38	19	33	35	60	101	28	618

Table 8 – Children and young people referred and referrals received by referral type

	Non-Offence	Offence	Total
Children	376	39	398
Referrals	535	83	618

Table 9a - Children and young people referred by gender and grounds of referral

	а	b	С	d	е	f	g	j	k	I	m	n	o	Total
Female	62	7	<5	<5	16	87	<5	<5	<5	<5	5	11	28	185
Male	57	12	<10	<5	29	84	<5	36	<5	<5	11	20	21	213
Total	119	19	8	5	45	171	<5	40	<5	<5	16	31	49	398

Table 9b - Referrals received by gender and grounds of referral

	а	b	С	d	е	f	g	j	k	1	m	n	o	Total
Female	66	7	<5	<5	16	128	<5	<5	<5	<5	5	12	28	255
Male	63	12	<10	<5	30	111	<5	80	<5	<5	17	29	23	363
Total	129	19	8	5	46	239	<5	84	<5	<5	22	41	51	618

Table 10a - Children and young people referred by gender and age

	0	1	2	3	4	5	6	7	8	9	10	11	12	13	14	15	16+	Total
Female	15	8	11	<5	11	11	8	14	14	13	15	10	14	11	9	22	<5	185
Male	20	15	11	9	6	9	9	15	15	10	12	7	11	16	28	27	11	213
Total	35	23	22	13	17	20	17	29	29	23	27	17	25	27	37	49	13	398

Table 10b - Referrals received by gender and age

	0	1	2	3	4	5	6	7	8	9	10	11	12	13	14	15	16+	Total
Female	19	11	16	5	26	14	8	18	17	14	26	12	16	12	11	27	<5	255
Male	31	16	18	14	12	11	10	16	17	11	12	7	17	23	49	74	25	363
Total	50	27	34	19	38	25	18	34	34	25	38	19	33	35	60	101	28	618

Table 11 - Joint reports received (not in custody)

Referrals	Children
60	27

Total

412 742

Table 12 - Children and young people and referrals with reporter's decisions by decision

	Arrange a Children's Hearing (on new grounds)	No Hearing - family have taken action	No Hearing - insufficient evidence to proceed	No Hearing - measures already in place	No Hearing - refer to local authority	No indication of a need for compulsory measures
Children	52	6	19	64	111	202
Referrals	89	7	21	211	150	270

Table 13 -	Children's	hearings and	pre hearing	panels held
			p	P

Hearing	PHP
561	40

Table 14 - Children and young people with Children's Hearings' decisions

Accepted/ Established - Discharged	Compulsory Supervision Order Made	Considered in Review Disposal	Denied - Discharged	Total
<5	47	<5	<5	55

Table 15 - Compulsory Supervision Orders

Children with CSOs made	Children with CSOs terminated	Children with CSOs at year end
47	69	170

Table 16 - Children and young people with Child Protection Orders



Table 17 - Interim Orders made

Interim Orders	Children
106	32

Table 18a - Proof applications determined




Table 18b - Children and young people with appeals



Table 19 - Children and young people subject to non-disclosure orders at year end

ND CSO Children	ND interim order children	Total children
13	0	13

Table 1 - Children and young people referred and referrals received by gender

	Female	Male	Total
Children	110	150	2
Referrals	198	369	5

Table 2 - Children and young people referred and referrals received by source of referral

260567

	Court	Education	Health	Police	Relative	Reporter	Social Work	Total
Children	<5	18	<5	198	5	<5	56	260
Referrals	<5	19	<5	474	5	<5	64	567

Table 3 - Children and young people referred and referrals received by ground of referral

	а	b	С	d	е	f	g	j	k	1	m	n	o	Total
Children	142	14	10	<5	34	56	<5	47	<5	6	47	33	17	260
Referrals	189	15	10	<5	37	65	<5	136	<5	7	81	50	18	567

Table 4 - Children and young people referred and referrals received by age

	0	1	2	3	4	5	6	7	8	9	10	11	12	13	14	15	16+
Children	12	12	13	12	15	14	12	7	14	19	11	14	15	35	38	41	9
Referrals	19	23	21	15	21	20	18	9	21	29	21	29	40	76	81	112	12

Total
260
567

Table 5a - Children and young people referred by source and grounds of referral

	а	b	С	d	е	f	g	j	k	1	m	n	o	Total
Court	<5	0	0	0	0	0	0	0	0	0	0	0	0	<5
Education	<5	0	0	0	0	<5	0	0	0	0	<5	0	13	18
Health	<5	0	0	0	0	0	0	0	0	0	0	0	0	<5
Police	97	14	10	<5	33	28	<5	47	<5	6	44	31	0	198
Relative	<5	0	0	0	0	0	0	0	0	0	0	<5	0	5
Reporter	0	0	0	0	0	<5	0	0	0	0	0	0	0	<5
Social Work	39	0	0	0	<5	26	<5	0	0	0	<5	<5	<5	56
Total	142	14	10	<5	34	56	<5	47	<5	6	47	33	17	260

Table 5b - Referrals received by source and grounds of referral

	а	b	С	d	е	f	g	j	k	1	m	n	o	Total
Court	<5	0	0	0	0	0	0	0	0	0	0	0	0	<5
Education	<5	0	0	0	0	<5	0	0	0	0	<5	0	14	19
Health	<5	0	0	0	0	0	0	0	0	0	0	0	0	<5
Police	134	15	10	<5	35	32	<5	136	<5	7	76	48	0	474
Relative	<5	0	0	0	0	0	0	0	0	0	0	<5	0	5
Reporter	0	0	0	0	0	<5	0	0	0	0	0	0	0	<5
Social Work	43	0	0	0	<5	28	<5	0	0	0	<5	<5	<5	64
Total	189	15	10	<5	37	65	<5	136	<5	7	81	50	18	567

Table 6a - Children and young people referred by source and age

	0	1	2	3	4	5	6	7	8	9	10	11	12	13	14	15	16+	Total
Court	<5	0	0	0	0	0	0	0	0	0	0	0	0	0	0	0	0	<5
Education	0	0	0	0	0	0	0	0	<5	<5	<5	0	<5	6	<5	<5	0	18
Health	0	0	0	0	0	0	0	0	0	0	0	0	0	<5	0	0	0	<5
Police	<5	7	8	7	10	11	10	6	9	15	9	13	13	27	30	36	9	198
Relative	0	0	<5	0	<5	0	0	0	0	0	0	0	0	0	0	<5	0	5
Reporter	<5	0	0	0	0	0	0	0	0	0	0	0	0	0	0	0	0	<5
Social Work	9	7	<5	6	<5	<5	<5	<5	5	<5	<5	<5	<5	5	<5	<5	0	56
Total	12	12	13	12	15	14	12	7	14	19	11	14	15	35	38	41	9	260

Table 6b – Referrals received by age and source of referral

	0	1	2	3	4	5	6	7	8	9	10	11	12	13	14	15	16+	Total
Court	<5	0	0	0	0	0	0	0	0	0	0	0	0	0	0	0	0	<5
Education	0	0	0	0	0	0	0	0	<5	<5	<5	0	<5	6	<5	<5	0	19
Health	0	0	0	0	0	0	0	0	0	0	0	0	0	<5	0	0	0	<5
Police	<10	16	13	9	14	16	15	<10	15	25	18	27	37	64	73	107	12	474
Relative	0	0	<5	0	<5	0	0	0	0	0	0	0	0	0	0	<5	0	5
Reporter	<5	0	0	0	0	0	0	0	0	0	0	0	0	0	0	0	0	<5
Social Work	10	7	6	6	5	<5	<5	<5	<10	<5	<5	<5	<5	<10	<5	<5	0	64
Total	19	23	21	15	21	20	18	9	21	29	21	29	40	76	81	112	12	567

Table 7a - Children and young people referred by age and grounds of referral

	0	1	2	3	4	5	6	7	8	9	10	11	12	13	14	15	16+	Total
а	11	11	11	9	13	12	9	6	9	14	7	7	5	14	7	5	<5	142
b	0	0	0	0	0	0	<5	0	<5	<5	0	0	0	<5	<5	0	0	14
C	0	0	<5	0	<5	<5	<5	0	0	<5	<5	0	<5	0	<5	0	0	10
d	0	0	0	0	0	0	0	0	0	0	0	0	<5	0	0	0	0	<5
е	<5	<5	<5	<5	<5	<5	<5	0	<5	<5	<5	<5	<5	<5	5	5	0	34
f	<5	5	<5	5	<5	<5	5	<5	7	5	<5	<5	<5	5	<5	<5	0	56
g	0	<5	<5	0	<5	0	0	0	0	0	0	0	0	0	0	0	0	<5
j	0	0	0	0	0	0	0	0	0	0	<5	5	<5	7	14	20	5	47
k	0	0	0	0	0	0	0	0	0	0	0	0	<5	0	0	<5	<5	<5
1	0	0	0	0	0	0	0	0	0	0	0	0	<5	<5	<5	<5	0	6
m	0	0	0	0	<5	<5	<5	0	0	5	<5	<5	<5	9	9	10	<5	47
n	0	0	0	0	0	0	0	0	0	<5	<5	<5	<5	<5	11	9	<5	33
0	0	0	0	0	0	0	0	0	<5	0	0	0	<5	7	5	<5	0	17
Total	12	12	13	12	15	14	12	7	14	19	11	14	15	35	38	41	9	260

Table 7b - Referrals received by age and grounds of referral

	0	1	2	3	4	5	6	7	8	9	10	11	12	13	14	15	16+	Total
а	16	17	14	9	15	13	11	<10	11	18	11	9	6	17	9	6	<5	189
b	0	0	0	0	0	0	<5	0	<5	<5	0	0	0	<5	<5	0	0	15
С	0	0	<5	0	<5	<5	<5	0	0	<5	<5	0	<5	0	<5	0	0	10
d	0	0	0	0	0	0	0	0	0	0	0	0	<5	0	0	0	0	<5
е	<5	<5	<5	<5	<5	<5	<5	0	<5	<5	<5	<5	<5	<5	5	5	0	37
f	<5	6	6	6	<5	<5	5	<5	7	5	<5	<5	<5	5	<5	<5	0	65
g	0	<5	<5	0	<5	0	0	0	0	0	0	0	0	0	0	0	0	<5
j	0	0	0	0	0	0	0	0	0	0	<5	12	14	19	33	50	<10	136
k	0	0	0	0	0	0	0	0	0	0	0	0	<5	0	0	<5	<5	<5
1	0	0	0	0	0	0	0	0	0	0	0	0	<5	<5	<5	<5	0	7
m	0	0	0	0	<5	<5	<5	0	0	5	<5	5	8	17	14	22	<5	81
n	0	0	0	0	0	0	0	0	0	<5	<5	<5	6	7	13	18	<5	50
0	0	0	0	0	0	0	0	0	<5	0	0	0	<5	7	5	<5	0	18
Total	19	23	21	15	21	20	18	9	21	29	21	29	40	76	81	112	12	567

Table 8 – Children and young people referred and referrals received by referral type

	Non-Offence	Offence	Total
Children	242	47	260
Referrals	430	137	567

Table 9a - Children and young people referred by gender and grounds of referral

	а	b	С	d	е	f	g	j	k	1	m	n	o	Total
Female	67	<5	<5	0	13	25	<5	11	<5	<5	11	14	10	110
Male	75	10	8	<5	21	31	<5	36	<5	<5	36	19	7	150
Total	142	14	10	<5	34	56	<5	47	<5	6	47	33	17	260

Table 9b - Referrals received by gender and grounds of referral

	а	b	С	d	е	f	g	j	k	1	m	n	o	Total
Female	96	<5	<5	0	14	30	<5	17	<5	<5	20	19	11	198
Male	93	11	8	<5	23	35	<5	119	<5	<5	61	31	7	369
Total	189	15	10	<5	37	65	<5	136	<5	7	81	50	18	567

Table 10a - Children and young people referred by gender and age

	0	1	2	3	4	5	6	7	8	9	10	11	12	13	14	15	16+	Total
Female	9	6	8	<5	8	<5	<5	<5	5	8	5	5	6	17	14	16	<5	110
Male	<5	6	5	8	7	11	9	<5	9	11	6	9	9	18	24	25	<10	150
Total	12	12	13	12	15	14	12	7	14	19	11	14	15	35	38	41	9	260

Table 10b - Referrals received by gender and age

	0	1	2	3	4	5	6	7	8	9	10	11	12	13	14	15	16+	Total
Female	16	13	13	5	8	<5	6	6	7	12	12	5	9	28	19	34	<5	198
Male	<5	10	8	10	13	16	12	<5	14	17	9	24	31	48	62	78	<15	369
Total	19	23	21	15	21	20	18	9	21	29	21	29	40	76	81	112	12	567

Table 11 - Joint reports received (not in custody)

Referrals	Children
34	19

Table 12 - Children and young people and referrals with reporter's decisions by decision

	Arrange a Children's Hearing (on new grounds)	No Hearing - insufficient evidence to proceed	No Hearing - measures already in place	No Hearing - refer to local authority	No indication of a need for compulsory measures
Children	57	7	90	67	119
Referrals	72	9	326	116	147

To	tal
10	263
	648

Table 13 - Children's hearings and pre hearing panels held

Hearing	PHP
503	65

Table 14 - Children and young people with Children's Hearings' decisions

Accepted/ Established - Discharged	Compulsory Supervision Order Made	Considered in Review Disposal	Denied - Discharged	Total
<5	43	7	<5	54

Table 15 - Compulsory Supervision Orders

Children with CSOs made	Children with CSOs terminated	Children with CSOs at year end
43	64	136

Table 16 - Children and young people with Child Protection Orders




Table 17 - Interim Orders made

Interim Orders	Children
158	42

Table 18a - Proof applications determined

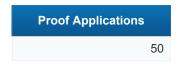


Table 18b - Children and young people with appeals



Table 19 - Children and young people subject to non-disclosure orders at year end

ND CSO Children	ND interim order children	Total children
17	<5	21

Table 1 - Children and young people referred and referrals received by gender

	Female	Male	
Children	59	82	
Referrals	69	113	

Total
141
182

Table 2 - Children and young people referred and referrals received by source of referral

	Court	Education	Health	Other	Police	Social Work	Total
Children	8	30	<5	<5	30	81	141
Referrals	8	30	<5	<5	54	86	182

Table 3 - Children and young people referred and referrals received by ground of referral

	а	С	е	f	g	h	j	m	o	Total
Children	64	6	<5	7	<5	<5	28	12	36	141
Referrals	73	6	<5	7	<5	<5	51	12	36	182

Table 4 - Children and young people referred and referrals received by age

	0	1	2	3	4	5	6	7	8	9	10	11	12	13	14	15	16+
Children	13	11	5	5	6	5	11	5	6	<5	<5	5	11	12	22	21	<5
Referrals	16	14	6	6	6	5	11	5	7	<5	<5	7	17	15	27	31	<5

Total
141
182

Table 5a - Children and young people referred by source and grounds of referral

	а	С	е	f	g	h	j	m	o	Total
Court	8	0	0	<5	0	0	0	0	0	8
Education	<5	0	0	0	0	0	0	<5	28	30
Health	<5	0	0	0	0	0	0	0	<5	<5
Other	0	0	0	<5	0	0	0	0	0	<5
Police	<5	0	0	0	0	<5	28	<5	0	30
Social Work	57	6	<5	5	<5	<5	0	6	6	81
Total	64	6	<5	7	<5	<5	28	12	36	141

Table 5b - Referrals received by source and grounds of referral

	а	С	е	f	g	h	j	m	o	Total
Court	8	0	0	<5	0	0	0	0	0	8
Education	<5	0	0	0	0	0	0	<5	28	30
Health	<5	0	0	0	0	0	0	0	<5	<5
Other	0	0	0	<5	0	0	0	0	0	<5
Police	<5	0	0	0	0	<5	51	<5	0	54
Social Work	62	6	<5	5	<5	<5	0	6	6	86
Total	73	6	<5	7	<5	<5	51	12	36	182

Table 6a - Children and young people referred by source and age

	0	1	2	3	4	5	6	7	8	9	10	11	12	13	14	15	16+	Total
Court	<5	<5	<5	<5	<5	0	0	0	0	0	0	0	0	0	0	0	0	8
Education	0	0	0	0	0	<5	0	0	<5	0	0	0	<5	6	13	7	0	30
Health	0	0	0	0	0	0	<5	0	0	0	0	<5	0	0	<5	0	0	<5
Other	0	0	0	0	0	0	<5	0	0	0	0	0	0	0	0	0	0	<5
Police	0	0	0	0	0	0	0	0	<5	<5	0	<5	<5	<5	7	12	<5	30
Social Work	11	11	5	<5	5	<5	9	5	<5	<5	<5	<5	6	<5	<5	5	0	81
Total	13	11	5	5	6	5	11	5	6	<5	<5	5	11	12	22	21	<5	141

Table 6b – Referrals received by age and source of referral

	0	1	2	3	4	5	6	7	8	9	10	11	12	13	14	15	16+	Total
Court	<5	<5	<5	<5	<5	0	0	0	0	0	0	0	0	0	0	0	0	8
Education	0	0	0	0	0	<5	0	0	<5	0	0	0	<5	6	13	7	0	30
Health	0	0	0	0	0	0	<5	0	0	0	0	<5	0	0	<5	0	0	<5
Other	0	0	0	0	0	0	<5	0	0	0	0	0	0	0	0	0	0	<5
Police	0	0	0	0	0	0	0	0	<5	<5	0	<5	9	5	10	19	<5	54
Social Work	14	12	<10	<5	<10	<5	9	5	<5	<5	<5	<5	6	<5	<5	5	0	86
Total	16	14	6	6	6	5	11	5	7	<5	<5	7	17	15	27	31	<5	182

Table 7a - Children and young people referred by age and grounds of referral

	0	1	2	3	4	5	6	7	8	9	10	11	12	13	14	15	16+	Total
а	11	8	5	5	5	5	8	<5	<5	<5	<5	<5	<5	<5	<5	0	0	64
С	<5	0	0	0	<5	0	0	<5	0	0	0	0	<5	0	0	0	0	6
е	0	0	<5	0	0	0	0	0	0	0	0	0	0	0	0	0	0	<5
f	<5	<5	<5	0	0	0	<5	0	0	0	0	0	0	0	0	0	0	7
g	0	<5	0	0	0	0	0	0	0	0	0	0	0	0	0	0	0	<5
h	0	0	0	0	0	0	0	0	0	<5	0	0	<5	<5	0	0	0	<5
j	0	0	0	0	0	0	0	0	<5	<5	0	<5	<5	<5	5	12	<5	28
m	0	0	0	0	0	0	0	0	<5	0	0	0	<5	<5	<5	5	0	12
0	0	0	0	0	0	<5	<5	0	<5	<5	0	<5	<5	5	16	8	0	36
Total	13	11	5	5	6	5	11	5	6	<5	<5	5	11	12	22	21	<5	141

Total

Table 7b - Referrals received by age and grounds of referral

	0	1	2	3	4	5	6	7	8	9	10	11	12	13	14	15	16+
а	14	11	6	6	5	5	8	<5	<5	<5	<5	<5	<5	<5	<5	0	0
С	<5	0	0	0	<5	0	0	<5	0	0	0	0	<5	0	0	0	0
е	0	0	<5	0	0	0	0	0	0	0	0	0	0	0	0	0	0
f	<5	<5	<5	0	0	0	<5	0	0	0	0	0	0	0	0	0	0
g	0	<5	0	0	0	0	0	0	0	0	0	0	0	0	0	0	0
h	0	0	0	0	0	0	0	0	0	<5	0	0	<5	<5	0	0	0
j	0	0	0	0	0	0	0	0	<5	<5	0	<5	8	5	8	19	<5
m	0	0	0	0	0	0	0	0	<5	0	0	0	<5	<5	<5	5	0
0	0	0	0	0	0	<5	<5	0	<5	<5	0	<5	<5	5	16	8	0
Total	16	14	6	6	6	5	11	5	7	<5	<5	7	17	15	27	31	<5

Table 8 – Children and young people referred and referrals received by referral type

	Non-Offence	Offence	Total
Children	121	28	141
Referrals	131	51	182

Table 9a - Children and young people referred by gender and grounds of referral

	а	С	е	f	g	h	j	m	o	Total
Female	28	<5	<5	5	<5	<5	<5	6	17	59
Male	36	<5	0	<5	0	<5	24	6	19	82
Total	64	6	<5	7	<5	<5	28	12	36	141

Table 9b - Referrals received by gender and grounds of referral

	а	С	е	f	g	h	j	m	o	Total
Female	32	<5	<5	5	<5	<5	6	6	17	69
Male	41	<5	0	<5	0	<5	45	6	19	113
Total	73	6	<5	7	<5	<5	51	12	36	182

Table 10a - Children and young people referred by gender and age

	0	1	2	3	4	5	6	7	8	9	10	11	12	13	14	15	16+	Total
Female	7	6	<5	<5	<5	<5	<5	<5	<5	0	0	<5	<5	7	5	10	0	59
Male	6	5	<5	<5	<5	<5	8	<5	<5	<5	<5	<5	9	5	17	11	<5	82
Total	13	11	5	5	6	5	11	5	6	<5	<5	5	11	12	22	21	<5	141

Table 10b - Referrals received by gender and age

	0	1	2	3	4	5	6	7	8	9	10	11	12	13	14	15	16+	Total
Female	7	8	<5	<10	<5	<5	<5	<5	<5	0	0	<5	<5	8	6	13	0	69
Male	9	6	<5	<5	<5	<5	8	<5	<5	<5	<5	<5	15	7	21	18	<5	113
Total	16	14	6	6	6	5	11	5	7	<5	<5	7	17	15	27	31	<5	182

Table 11 - Joint reports received (not in custody)

Referrals	Chil	dren
15		14

Total

137 207

Table 12 - Children and young people and referrals with reporter's decisions by decision

	Arrange a Children's Hearing (on new grounds)	No Hearing - family have taken action	No Hearing - insufficient evidence to proceed	No Hearing - measures already in place	No Hearing - refer to local authority	No indication of a need for compulsory measures
Children	65	<5	10	13	39	34
Referrals	75	<5	12	42	41	39

Table 13 - Children's hearings and pre hearing panels held

Hearing	PHP
442	74

Table 14 - Children and young people with Children's Hearings' decisions

Accepted/ Established - Discharged	Compulsory Supervision Order Made	Considered in Review Disposal	Total
<5	51	<5	58

Table 15 - Compulsory Supervision Orders

Children with CSOs made	Children with CSOs terminated	Children with CSOs at year end
51	66	114

Table 16 - Children and young people with Child Protection Orders



Table 17 - Interim Orders made

Interim Orders	Children
122	38

Table 18a - Proof applications determined

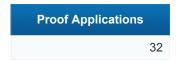


Table 18b - Children and young people with appeals



Table 19 - Children and young people subject to non-disclosure orders at year end

ND CSO Children	ND interim order children	Total children
12	<5	15

Total

1,326 2,163

Table 1 - Children and young people referred and referrals received by gender

	Female	Male	
Children	624	702	
Referrals	1,025	1,139	

Total
1,326
2,163

Table 2 - Children and young people referred and referrals received by source of referral

	Court	Education	Health	Other	PF	Police	Relative	Reporter	Social Work	Total	
Children	13	73	<5	16	<5	1,156	<5	6	178	1,326	
Referrals	13	74	<5	16	<5	1,854	<5	6	194	2,163	

Table 3 - Children and young people referred and referrals received by ground of referral

	а	b	С	d	е	f	g	h	j	k	1	m	n	o	
Children	302	189	94	49	303	205	36	<5	119	32	8	131	153	71	
Referrals	362	221	98	53	323	307	36	6	220	37	12	224	259	74	

Total

1,326 2,163

Table 4 - Children and young people referred and referrals received by age

	0	1	2	3	4	5	6	7	8	9	10	11	12	13	14	15	16+
Children	95	62	64	63	72	58	65	84	72	55	78	86	101	121	169	145	30
Referrals	135	87	81	96	94	84	86	115	91	70	114	108	157	238	281	255	72

Table 5a - Children and young people referred by source and grounds of referral

	а	b	С	d	е	f	g	h	j	k	1	m	n	o	Total
Court	7	<5	<5	<5	0	0	0	0	0	0	0	0	0	0	13
Education	<5	0	<5	0	0	0	0	0	0	0	0	5	8	59	73
Health	0	0	0	0	0	0	0	0	0	0	0	0	<5	0	<5
Other	<5	<5	0	0	<5	8	0	0	0	0	0	0	0	0	16
PF	0	0	0	0	0	<5	0	0	0	0	0	0	0	0	<5
Police	237	170	87	45	294	140	34	<5	119	32	8	124	141	9	1,156
Relative	<5	0	0	0	0	<5	0	0	0	0	0	0	0	<5	<5
Reporter	<5	<5	<5	0	0	<5	0	0	0	0	0	<5	<5	0	6
Social Work	67	14	5	<5	10	82	<5	0	0	0	0	<5	5	<5	178
Total	302	189	94	49	303	205	36	<5	119	32	8	131	153	71	1,326

Table 5b - Referrals received by source and grounds of referral

	а	b	С	d	е	f	g	h	j	k	1	m	n	o	Total
Court	7	<5	<5	<5	0	0	0	0	0	0	0	0	0	0	13
Education	<5	0	<5	0	0	0	0	0	0	0	0	5	8	60	74
Health	0	0	0	0	0	0	0	0	0	0	0	0	<5	0	<5
Other	<5	<5	0	0	<5	8	0	0	0	0	0	0	0	0	16
PF	0	0	0	0	0	<5	0	0	0	0	0	0	0	0	<5
Police	271	197	88	48	312	208	34	6	220	37	12	215	244	9	1,854
Relative	<5	0	0	0	0	<5	0	0	0	0	0	0	0	<5	<5
Reporter	<5	<5	<5	0	0	<5	0	0	0	0	0	<5	<5	0	6
Social Work	73	15	5	<5	<15	88	<5	0	0	0	0	<5	<5	<5	194
Total	362	221	98	53	323	307	36	6	220	37	12	224	259	74	2,163

Table 6a - Children and young people referred by source and age

	0	1	2	3	4	5	6	7	8	9	10	11	12	13	14	15	16+	Total
Court	5	<5	0	<5	<5	<5	<5	<5	0	0	<5	0	0	0	0	0	0	13
Education	0	0	0	0	0	0	0	<5	<5	<5	<5	<5	6	17	23	19	0	73
Health	0	0	0	0	0	0	0	0	0	0	0	0	0	<5	0	0	0	<5
Other	<5	<5	<5	<5	0	<5	<5	<5	0	0	<5	<5	<5	<5	<5	<5	0	16
PF	0	0	0	0	0	0	<5	0	0	0	0	0	0	0	0	0	0	<5
Police	62	48	59	55	66	50	53	80	65	47	71	80	90	104	144	126	30	1,156
Relative	0	<5	<5	0	<5	0	0	0	0	0	0	<5	0	0	0	0	0	<5
Reporter	0	0	0	0	<5	<5	0	0	<5	0	0	0	<5	<5	0	0	0	6
Social Work	38	16	7	10	10	11	15	7	12	9	8	8	6	5	10	6	0	178
Total	95	62	64	63	72	58	65	84	72	55	78	86	101	121	169	145	30	1,326

Table 6b – Referrals received by age and source of referral

	0	1	2	3	4	5	6	7	8	9	10	11	12	13	14	15	16+	Total
Court	<10	<5	0	<5	<5	<5	<5	<5	0	0	<5	0	0	0	0	0	0	13
Education	0	0	0	0	0	0	0	<5	<5	<5	<5	<5	6	17	23	20	0	74
Health	0	0	0	0	0	0	0	0	0	0	0	0	0	<5	0	0	0	<5
Other	<5	<5	<5	<5	0	<5	<5	<5	0	0	<5	<5	<5	<5	<5	<5	0	16
PF	0	0	0	0	0	0	<5	0	0	0	0	0	0	0	0	0	0	<5
Police	86	68	71	80	81	68	67	104	73	57	102	96	143	212	246	228	72	1,854
Relative	0	<5	<5	0	<5	0	0	0	0	0	0	<5	0	0	0	0	0	<10
Reporter	0	0	0	0	<5	<5	0	0	<5	0	0	0	<5	<5	0	0	0	6
Social Work	43	16	7	13	10	13	15	7	15	11	8	9	6	5	<15	<10	0	194
Total	135	87	81	96	94	84	86	115	91	70	114	108	157	238	281	255	72	2,163

Table 7a - Children and young people referred by age and grounds of referral

	0	1	2	3	4	5	6	7	8	9	10	11	12	13	14	15	16+	Total
а	45	23	25	26	23	24	23	21	21	8	14	16	11	10	13	5	<5	302
b	8	9	10	15	10	9	10	22	11	8	11	15	13	5	18	16	<5	189
С	10	<5	<5	5	10	7	<5	11	6	9	5	5	<5	8	<5	<5	<5	94
d	<5	<5	<5	<5	7	<5	<5	6	<5	<5	<5	<5	<5	<5	5	<5	<5	49
е	21	16	12	12	18	13	18	21	14	20	22	23	27	16	26	22	<5	303
f	26	16	20	17	16	14	13	9	12	12	9	13	11	7	8	5	<5	205
g	<5	<5	<5	0	<5	0	<5	6	<5	<5	<5	<5	<5	0	<5	<5	0	36
h	0	0	0	0	0	0	0	0	0	0	0	<5	0	<5	<5	0	0	<5
j	0	0	0	0	0	0	0	0	0	<5	<5	<5	13	24	39	41	9	119
k	0	0	0	0	0	0	0	0	0	0	0	0	<5	12	8	9	<5	32
1	0	0	0	0	0	0	0	0	0	0	0	0	<5	<5	<5	<5	<5	8
m	0	0	0	0	<5	0	0	<5	5	<5	9	5	14	31	33	25	11	131
n	<5	0	0	0	0	<5	<5	<5	5	<5	8	16	16	27	38	38	10	153
0	0	0	0	0	0	0	0	0	<5	<5	<5	<5	6	17	25	16	0	71
Total	95	62	64	63	72	58	65	84	72	55	78	86	101	121	169	145	30	1,326

Table 7b - Referrals received by age and grounds of referral

	0	1	2	3	4	5	6	7	8	9	10	11	12	13	14	15	16+	Total
а	56	34	30	30	27	27	23	24	24	9	16	16	14	10	15	<10	<5	362
b	9	11	13	17	11	10	12	25	12	8	14	16	15	<10	22	17	<5	221
С	11	<5	<5	5	11	7	<5	12	6	9	5	5	<5	8	<5	<5	<5	98
d	<5	<5	<5	5	7	<5	<5	7	<5	<5	<5	<5	<5	<5	5	<5	<5	53
е	21	19	13	12	18	<15	18	24	15	21	22	24	32	16	29	23	<5	323
f	37	16	22	31	22	24	24	15	17	19	21	19	12	7	10	<10	<5	307
g	<5	<5	<5	0	<5	0	<5	6	<5	<5	<5	<5	<5	0	<5	<5	0	36
h	0	0	0	0	0	0	0	0	0	0	0	<5	0	<5	<5	0	0	6
j	0	0	0	0	0	0	0	0	0	<5	<5	<5	26	48	62	57	17	220
k	0	0	0	0	0	0	0	0	0	0	0	0	<5	16	8	10	<5	37
1	0	0	0	0	0	0	0	0	0	0	0	0	<5	6	<5	<5	<5	12
m	0	0	0	0	<5	0	0	<5	6	<5	18	5	19	57	58	32	23	224
n	<5	0	0	0	0	<5	<5	<5	5	<5	9	17	26	43	54	78	19	259
0	0	0	0	0	0	0	0	0	<5	<5	<5	<5	6	17	25	18	0	74
Total	135	87	81	96	94	84	86	115	91	70	114	108	157	238	281	255	72	2,163

North Ayrshire

Table 8 – Children and young people referred and referrals received by referral type

	Non-Offence	Offence	Total
Children	1,261	117	1,326
Referrals	1,945	218	2,163

Table 9a - Children and young people referred by gender and grounds of referral

	а	b	С	d	е	f	g	h	j	k	1	m	n	o	Total
Female	139	95	48	28	160	109	22	<5	22	16	<5	65	66	31	624
Male	163	94	46	21	143	96	14	<5	97	16	<5	66	87	40	702
Total	302	189	94	49	303	205	36	<5	119	32	8	131	153	71	1,326

Table 9b - Referrals received by gender and grounds of referral

	а	b	С	d	е	f	g	h	j	k	1	m	n	o	Total
Female	154	114	49	30	172	164	22	<5	42	17	<5	124	131	32	1,025
Male	208	107	49	23	151	144	14	<10	178	20	8	100	128	42	1,139
Total	362	221	98	53	323	307	36	6	220	37	12	224	259	74	2,163

North Ayrshire

Table 10a - Children and young people referred by gender and age

	0	1	2	3	4	5	6	7	8	9	10	11	12	13	14	15	16+	Total
Female	49	24	31	30	42	25	27	40	42	22	30	37	53	54	79	69	17	624
Male	46	38	33	33	30	33	38	44	30	33	48	49	48	67	90	76	13	702
Total	95	62	64	63	72	58	65	84	72	55	78	86	101	121	169	145	30	1,326

Table 10b - Referrals received by gender and age

	0	1	2	3	4	5	6	7	8	9	10	11	12	13	14	15	16+	Total
Female	73	29	35	51	54	34	38	60	49	28	39	48	81	80	143	140	43	1,025
Male	62	58	46	45	40	50	48	55	42	42	75	60	76	159	138	115	29	1,139
Total	135	87	81	96	94	84	86	115	91	70	114	108	157	238	281	255	72	2,163

Table 11 - Joint reports received (not in custody)

Referrals	Children
106	56

Total

1,357 2,422

North Ayrshire

Table 12 - Children and young people and referrals with reporter's decisions by decision

	Arrange a Children's Hearing (on new grounds)	No Hearing - diversion to other measures	No Hearing - family have taken action	No Hearing - insufficient evidence to proceed	No Hearing - measures already in place	No Hearing - refer to local authority	No indication of a need for compulsory measures
Children	164	<5	62	239	208	154	729
Referrals	294	<5	69	288	512	280	985

Table 13 - Children's hearings and pre hearing panels held

Hearing	PHP
1,575	121

Table 14 - Children and young people with Children's Hearings' decisions

Accepted/ Established - Discharged	Compulsory Supervision Order Made	Considered in Review Disposal	Denied - Discharged	Total
18	151	<5	<5	173

Table 15 - Compulsory Supervision Orders

Children with CSOs made	Children with CSOs terminated	Children with CSOs at year end
151	167	497

North Ayrshire

Table 16 - Children and young people with Child Protection Orders



Table 17 - Interim Orders made

Interim Orders	Children
337	104

Table 18a - Proof applications determined




Table 18b - Children and young people with appeals



Table 19 - Children and young people subject to non-disclosure orders at year end

ND CSO Children	ND interim order children	Total children
58	6	63

Table 1 - Children and young people referred and referrals received by gender

	Female	Male	
Children	421	528	
Referrals	736	1,275	

Total	
949	
2,011	

Table 2 - Children and young people referred and referrals received by source of referral

	Court	Education	Health	Other	PF	Police	Relative	Reporter	Social Work	Total
Children	21	111	5	13	<5	684	7	13	179	949
Referrals	21	116	5	13	<5	1,647	7	14	186	2,011

Table 3 - Children and young people referred and referrals received by ground of referral

	а	b	С	d	е	f	g	j	k	1	m	n	o	Total
Children	299	120	16	27	123	67	7	213	63	21	140	138	98	949
Referrals	323	132	16	31	127	80	7	630	74	23	289	301	103	2,011

Total

949

2,011

Table 4 - Children and young people referred and referrals received by age

	0	1	2	3	4	5	6	7	8	9	10	11	12	13	14	15	16+
Children	57	32	31	22	30	42	37	28	40	41	38	51	71	111	184	200	23
Referrals	67	35	34	24	34	46	44	33	58	48	45	72	142	283	502	482	62

Table 5a - Children and young people referred by source and grounds of referral

	а	b	С	d	е	f	g	j	k	1	m	n	o	Total
Court	10	6	<5	7	5	<5	0	0	0	0	0	0	0	21
Education	17	0	0	0	0	0	0	0	0	<5	10	12	85	111
Health	<5	<5	0	0	0	0	0	0	0	0	0	<5	0	5
Other	10	<5	<5	0	0	0	0	0	0	0	<5	<5	<5	13
PF	0	0	0	0	0	0	0	<5	0	0	0	0	0	<5
Police	142	95	<5	12	104	22	<5	213	62	19	130	120	<5	684
Relative	<5	0	0	0	<5	0	0	0	0	0	0	<5	0	7
Reporter	<5	<5	0	0	<5	0	0	0	0	<5	<5	7	0	13
Social Work	128	14	10	12	14	46	<5	0	<5	<5	<5	<5	8	179
Total	299	120	16	27	123	67	7	213	63	21	140	138	98	949

Table 5b - Referrals received by source and grounds of referral

	а	b	С	d	е	f	g	j	k	1	m	n	o	Total
Court	10	6	<5	7	5	<5	0	0	0	0	0	0	0	21
Education	17	0	0	0	0	0	0	0	0	<5	10	12	90	116
Health	<5	<5	0	0	0	0	0	0	0	0	0	<5	0	5
Other	10	<5	<5	0	0	0	0	0	0	0	<5	<5	<5	13
PF	0	0	0	0	0	0	0	<5	0	0	0	0	0	<5
Police	148	106	<5	12	106	27	<5	628	<75	20	273	274	<5	1,647
Relative	<5	0	0	0	<5	0	0	0	0	0	0	<5	0	7
Reporter	<5	<5	0	0	<5	0	0	0	0	<5	<5	7	0	14
Social Work	130	15	10	12	14	51	<5	0	<5	<5	<5	<5	8	186
Total	323	132	16	31	127	80	7	630	74	23	289	301	103	2,011

Table 6a - Children and young people referred by source and age

	0	1	2	3	4	5	6	7	8	9	10	11	12	13	14	15	16+	Total
Court	<5	<5	<5	0	<5	0	<5	0	<5	0	<5	0	<5	<5	<5	0	0	21
Education	0	0	0	0	0	<5	<5	<5	5	<5	<5	<5	17	21	38	20	<5	111
Health	0	<5	<5	0	<5	<5	0	0	0	0	0	0	0	<5	0	0	0	5
Other	<5	<5	<5	0	0	<5	<5	0	0	<5	<5	<5	<5	<5	<5	0	0	13
PF	0	0	0	0	0	0	0	0	0	0	0	0	0	0	0	<5	0	<5
Police	25	16	16	12	18	25	25	20	29	25	25	42	48	79	144	181	22	684
Relative	0	0	0	0	0	<5	<5	<5	0	0	<5	<5	0	0	<5	<5	0	7
Reporter	0	0	0	0	<5	0	0	0	0	0	0	<5	<5	<5	<5	<5	0	13
Social Work	33	14	14	11	8	13	13	8	6	14	9	<5	9	11	9	<5	<5	179
Total	57	32	31	22	30	42	37	28	40	41	38	51	71	111	184	200	23	949

Table 6b – Referrals received by age and source of referral

	0	1	2	3	4	5	6	7	8	9	10	11	12	13	14	15	16+	Total
Court	<5	<5	<5	0	<5	0	<5	0	<5	0	<5	0	<5	<5	<5	0	0	21
Education	0	0	0	0	0	<5	<5	<5	5	<5	<5	<5	17	22	39	20	<5	116
Health	0	<5	<5	0	<5	<5	0	0	0	0	0	0	0	<5	0	0	0	5
Other	<5	<5	<5	0	0	<5	<5	0	0	<5	<5	<5	<5	<5	<5	0	0	13
PF	0	0	0	0	0	0	0	0	0	0	0	0	0	0	0	<5	0	<5
Police	29	17	17	13	19	27	26	22	43	30	29	61	112	245	446	451	60	1,647
Relative	0	0	0	0	0	<5	<5	<5	0	0	<5	<5	0	0	<5	<5	0	7
Reporter	0	0	0	0	<5	0	0	0	0	0	0	<5	<5	<5	<5	5	0	14
Social Work	33	15	14	11	8	13	14	9	6	14	10	<5	10	11	10	<5	<5	186
Total	67	35	34	24	34	46	44	33	58	48	45	72	142	283	502	482	62	2,011

Table 7a - Children and young people referred by age and grounds of referral

	0	1	2	3	4	5	6	7	8	9	10	11	12	13	14	15	16+	Total
а	43	14	25	12	15	24	23	17	23	26	16	12	16	8	18	11	<5	299
b	6	6	<5	<5	6	9	7	8	10	<5	8	10	6	15	10	11	0	120
С	<5	<5	<5	0	0	<5	<5	0	<5	0	<5	<5	0	0	0	0	0	16
d	<5	<5	<5	<5	<5	0	<5	0	5	<5	<5	0	<5	0	<5	<5	0	27
е	9	6	<5	6	11	8	6	5	7	7	12	10	6	12	9	7	<5	123
f	11	7	5	<5	<5	5	<5	<5	6	6	<5	<5	<5	<5	<5	<5	0	67
g	<5	<5	0	<5	0	<5	0	0	0	<5	0	<5	0	0	0	<5	0	7
j	0	0	0	0	0	0	0	0	<5	<5	<5	7	14	28	80	97	19	213
k	0	0	0	0	0	0	0	0	0	0	0	0	<5	15	20	27	<5	63
1	0	0	0	0	0	0	0	0	0	0	0	<5	<5	<5	6	9	<5	21
m	0	0	0	0	0	<5	<5	<5	<5	<5	<5	5	13	29	45	42	8	140
n	0	0	0	0	0	0	0	<5	<5	<5	<5	6	19	23	49	45	<5	138
0	0	0	0	0	0	<5	0	0	<5	<5	0	<5	13	21	37	21	0	98
Total	57	32	31	22	30	42	37	28	40	41	38	51	71	111	184	200	23	949

Table 7b - Referrals received by age and grounds of referral

	0	1	2	3	4	5	6	7	8	9	10	11	12	13	14	15	16+	Total
а	45	14	26	12	15	26	27	19	25	27	18	12	17	<10	20	11	<5	323
b	6	7	<5	<5	6	9	8	8	11	<5	9	11	7	16	12	12	0	132
С	<5	<5	<5	0	0	<5	<5	0	<5	0	<5	<5	0	0	0	0	0	16
d	<5	5	<5	<5	<5	0	<5	0	6	<5	<5	0	<5	0	<5	<5	0	31
е	9	6	<5	6	12	8	6	5	7	8	12	10	7	12	9	7	<5	127
f	14	8	7	<5	<5	5	5	<5	6	7	<5	<5	<5	<5	5	<5	0	80
g	<5	<5	0	<5	0	<5	0	0	0	<5	0	<5	0	0	0	<5	0	7
j	0	0	0	0	0	0	0	0	<5	<5	<5	21	39	79	229	218	37	630
k	0	0	0	0	0	0	0	0	0	0	0	0	<5	18	22	30	<5	74
1	0	0	0	0	0	0	0	0	0	0	0	<5	<5	<5	6	10	<5	23
m	0	0	0	0	0	<5	<5	<5	8	<5	<5	5	28	63	64	92	18	289
n	0	0	0	0	0	0	0	<5	<5	<5	<5	6	27	63	111	88	<5	301
0	0	0	0	0	0	<5	0	0	<5	<5	0	<5	13	22	38	21	0	103
Total	67	35	34	24	34	46	44	33	58	48	45	72	142	283	502	482	62	2,011

Table 8 – Children and young people referred and referrals received by referral type

	Non-Offence	Offence	1
Children	848	213	
Referrals	1,380	631	

Total	
949	
2,011	

Table 9a - Children and young people referred by gender and grounds of referral

	а	b	С	d	е	f	g	j	k		m	n	o	Total
Female	141	72	9	12	68	34	<5	46	35	<5	66	53	36	421
Male	158	48	7	15	55	33	<5	167	28	17	74	85	62	528
Total	299	120	16	27	123	67	7	213	63	21	140	138	98	949

Table 9b - Referrals received by gender and grounds of referral

	а	b	С	d	е	f	g	j	k	1	m	n	o	Total
Female	153	78	9	14	69	41	<5	88	44	5	112	146	37	736
Male	170	54	7	17	58	39	<5	542	30	18	177	155	66	1,275
Total	323	132	16	31	127	80	7	630	74	23	289	301	103	2,011

Table 10a - Children and young people referred by gender and age

	0	1	2	3	4	5	6	7	8	9	10	11	12	13	14	15	16+	Total
Female	27	17	14	15	16	20	15	10	21	20	18	25	30	51	68	80	5	421
Male	30	15	17	7	14	22	22	18	19	21	20	26	41	60	116	120	18	528
Total	57	32	31	22	30	42	37	28	40	41	38	51	71	111	184	200	23	949

Table 10b - Referrals received by gender and age

	0	1	2	3	4	5	6	7	8	9	10	11	12	13	14	15	16+	Total
Female	31	17	17	15	18	20	16	11	24	20	22	28	41	138	169	134	15	736
Male	36	18	17	9	16	26	28	22	34	28	23	44	101	145	333	348	47	1,275
Total	67	35	34	24	34	46	44	33	58	48	45	72	142	283	502	482	62	2,011

Table 11 - Joint reports received (not in custody)

Referrals	Children
119	87

Total

971 2,074

Table 12 - Children and young people and referrals with reporter's decisions by decision

	Arrange a Children's Hearing (on new grounds)	No Hearing - diversion to other measures	No Hearing - family have taken action	No Hearing - insufficient evidence to proceed	No Hearing - measures already in place	No Hearing - refer to local authority	No indication of a need for compulsory measures
Children	231	<5	76	79	187	278	315
Referrals	345	<5	83	87	773	427	389

Table 13 - Children's	hearings and	pre hearing	panels held

Hearing	PHP
1,509	188

Table 14 - Children and young people with Children's Hearings' decisions

Accepted/ Established - Discharged	Compulsory Supervision Order Made	Considered in Review Disposal	Denied - Discharged	Total
25	169	14	14	210

Table 15 - Compulsory Supervision Orders

Ch	nildren with CSOs made	Children with CSOs terminated	Children with CSOs at year end
	169	153	480

Table 16 - Children and young people with Child Protection Orders




Table 17 - Interim Orders made

Interim Orders	Children
264	79

Table 18a - Proof applications determined

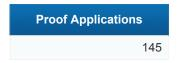


Table 18b - Children and young people with appeals



Table 19 - Children and young people subject to non-disclosure orders at year end

ND CSO Children	ND interim order children	Total children
38	7	44

Table 1 - Children and young people referred and referrals received by gender

	Female	Male	То
Children	25	24	
Referrals	40	35	

Table 2 - Children and young people referred and referrals received by source of referral

75

	Education	Health	Other	Police	Relative	Reporter	Social Work	Total
Children	5	<5	<5	37	<5	<5	12	49
Referrals	5	<5	5	48	<5	<5	14	75

Table 3 - Children and young people referred and referrals received by ground of referral

	а	b	d	е	f	g	j	m	n	o	Total
Children	23	6	<5	6	8	<5	5	6	<5	6	49
Referrals	23	6	<5	6	14	<5	5	15	<5	6	75

Table 4 - Children and young people referred and referrals received by age

	0	1	2	3	4	5	6	7	8	9	10	11	12	13	14	15	16+
Children	<5	<5	<5	5	<5	<5	<5	<5	5	<5	<5	<5	<5	9	<5	6	<5
Referrals	<5	<5	<5	7	<5	<5	<5	<5	5	5	<5	7	<5	11	<5	7	8

Total
49
75

Table 5a - Children and young people referred by source and grounds of referral

	а	b	d	е	f	g	j	m	n	o	Total
Education	<5	0	0	0	0	0	0	0	0	<5	5
Health	<5	0	0	0	0	0	0	<5	0	0	<5
Other	<5	0	0	0	<5	0	0	0	0	0	<5
Police	9	5	<5	5	7	<5	5	<5	<5	0	37
Relative	0	0	0	0	<5	0	0	0	0	0	<5
Reporter	0	0	0	<5	0	0	0	0	0	0	<5
Social Work	10	<5	<5	0	0	0	0	<5	0	<5	12
Total	23	6	<5	6	8	<5	5	6	<5	6	49

Table 5b - Referrals received by source and grounds of referral

	а	b	d	е	f	g	j	m	n	o	Total
Education	<5	0	0	0	0	0	0	0	0	<5	
Health	<5	0	0	0	0	0	0	<5	0	0	<
Other	<5	0	0	0	<10	0	0	0	0	0	
Police	9	<10	<5	<10	8	<5	5	13	<5	0	4
Relative	0	0	0	0	<5	0	0	0	0	0	<
Reporter	0	0	0	<5	0	0	0	0	0	0	<
Social Work	10	<5	<5	0	0	0	0	<5	0	<5	1
Total	23	6	<5	6	14	<5	5	15	<5	6	7

Table 6a - Children and young people referred by source and age

	0	1	2	3	4	5	6	7	8	9	10	11	12	13	14	15	16+	Total
Education	0	0	0	0	0	0	0	0	0	0	0	0	0	<5	<5	<5	0	5
Health	0	0	0	0	0	0	0	0	0	0	0	0	0	0	0	<5	0	<5
Other	0	0	0	0	0	0	0	0	0	<5	0	0	<5	<5	0	0	0	<5
Police	<5	<5	0	<5	<5	<5	<5	<5	5	<5	<5	<5	<5	<5	<5	<5	<5	37
Relative	0	0	0	<5	0	0	0	0	0	0	0	0	0	0	0	0	0	<5
Reporter	0	0	0	0	0	0	0	0	0	0	0	0	0	<5	0	0	0	<5
Social Work	<5	<5	<5	<5	<5	0	<5	<5	0	0	0	<5	0	<5	0	<5	0	12
Total	<5	<5	<5	5	<5	<5	<5	<5	5	<5	<5	<5	<5	9	<5	6	<5	49

Table 6b – Referrals received by age and source of referral

	0	1	2	3	4	5	6	7	8	9	10	11	12	13	14	15	16+	Total
Education	0	0	0	0	0	0	0	0	0	0	0	0	0	<5	<5	<5	0	5
Health	0	0	0	0	0	0	0	0	0	0	0	0	0	0	0	<5	0	<5
Other	0	0	0	0	0	0	0	0	0	<5	0	0	<5	<5	0	0	0	5
Police	<5	<5	0	<5	<5	<5	<5	<5	5	<5	<5	<10	<5	5	<5	<5	8	48
Relative	0	0	0	<5	0	0	0	0	0	0	0	0	0	0	0	0	0	<5
Reporter	0	0	0	0	0	0	0	0	0	0	0	0	0	<5	0	0	0	<5
Social Work	<5	<5	<5	<5	<5	0	<5	<5	0	0	0	<5	0	<5	0	<5	0	14
Total	<5	<5	<5	7	<5	<5	<5	<5	5	5	<5	7	<5	11	<5	7	8	75

Table 7a - Children and young people referred by age and grounds of referral

	0	1	2	3	4	5	6	7	8	9	10	11	12	13	14	15	16+	То
а	<5	<5	0	<5	<5	<5	<5	<5	<5	<5	<5	<5	0	<5	<5	<5	0	
b	0	0	<5	0	0	<5	0	0	<5	0	0	0	<5	<5	0	<5	0	
d	0	0	0	<5	0	0	0	0	0	0	<5	0	0	0	0	0	0	
е	0	0	0	<5	<5	0	<5	0	0	<5	0	0	0	<5	0	0	0	
f	<5	0	0	<5	0	0	<5	0	<5	<5	0	0	<5	<5	0	0	0	
g	0	<5	0	0	0	0	0	0	0	0	0	0	0	0	0	0	0	
j	0	0	0	0	0	0	0	0	0	0	0	0	0	<5	0	<5	<5	
m	0	0	0	0	0	0	0	0	<5	0	0	<5	0	0	0	<5	<5	
n	0	0	0	0	0	0	0	0	<5	0	0	0	0	0	0	0	0	
0	0	0	0	0	0	0	0	<5	0	0	0	0	0	<5	<5	<5	0	
Total	<5	<5	<5	5	<5	<5	<5	<5	5	<5	<5	<5	<5	9	<5	6	<5	

Total
23
6
<5
6
8
<5
5
6
<5
6
49

Table 7b - Referrals received by age and grounds of referral

	0	1	2	3	4	5	6	7	8	9	10	11	12	13	14	15	16+	
а	<5	<5	0	<5	<5	<5	<5	<5	<5	<5	<5	<5	0	<5	<5	<5	0	
b	0	0	<5	0	0	<5	0	0	<5	0	0	0	<5	<5	0	<5	0	
d	0	0	0	<5	0	0	0	0	0	0	<5	0	0	0	0	0	0	
е	0	0	0	<5	<5	0	<5	0	0	<5	0	0	0	<5	0	0	0	
f	<5	0	0	<5	0	0	<5	0	<5	<5	0	0	<5	<5	0	0	0	
g	0	<5	0	0	0	0	0	0	0	0	0	0	0	0	0	0	0	
j	0	0	0	0	0	0	0	0	0	0	0	0	0	<5	0	<5	<5	
m	0	0	0	0	0	0	0	0	<5	0	0	5	0	0	0	<5	7	
n	0	0	0	0	0	0	0	0	<5	0	0	0	0	0	0	0	0	
0	0	0	0	0	0	0	0	<5	0	0	0	0	0	<5	<5	<5	0	
Total	<5	<5	<5	7	<5	<5	<5	<5	5	5	<5	7	<5	11	<5	7	8	

Total	
	23
	6
	<5
	6
	14
	<5
	5
	15
	<5
	6
	75

Table 8 – Children and young people referred and referrals received by referral type

	Non-Offence	Offence	Total
Children	45	5	49
Referrals	70	5	75

Table 9a - Children and young people referred by gender and grounds of referral

	а	b	d	е	f	g	j	m	n	o	Total
Female	12	<5	<5	<5	5	<5	<5	<5	<5	<5	25
Male	11	<5	<5	<5	<5	0	<5	<5	0	<5	24
Total	23	6	<5	6	8	<5	5	6	<5	6	49

Table 9b - Referrals received by gender and grounds of referral

	а	b	d	е	f	g	j	m	n	o	Total
Female	12	<5	<5	<5	8	<5	<5	7	<5	<5	40
Male	11	<5	<5	<5	6	0	<5	8	0	<5	35
Total	23	6	<5	6	14	<5	5	15	<5	6	75

Table 10a - Children and young people referred by gender and age

	0	1	2	3	4	5	6	7	8	9	10	11	12	13	14	15	16+	Total
Female	0	<5	0	<5	<5	<5	<5	<5	<5	<5	0	<5	<5	6	0	<5	<5	25
Male	<5	<5	<5	<5	<5	0	0	<5	<5	<5	<5	<5	0	<5	<5	<5	<5	24
Total	<5	<5	<5	5	<5	<5	<5	<5	5	<5	<5	<5	<5	9	<5	6	<5	49

Table 10b - Referrals received by gender and age

	0	1	2	3	4	5	6	7	8	9	10	11	12	13	14	15	16+	Total
Female	0	<5	0	<10	<5	<5	<5	<5	<5	<5	0	<10	<5	8	0	<5	<5	40
Male	<5	<5	<5	<5	<5	0	0	<5	<5	<5	<5	<5	0	<5	<5	<5	<10	35
Total	<5	<5	<5	7	<5	<5	<5	<5	5	5	<5	7	<5	11	<5	7	8	75

Table 11 - Joint reports received (not in custody)

Referrals	Children
<5	<5

Table 12 - Children and young people and referrals with reporter's decisions by decision

	Arrange a Children's Hearing (on new grounds)	No Hearing - family have taken action	No Hearing - insufficient evidence to proceed	No Hearing - measures already in place	No Hearing - refer to local authority	No indication of a need for compulsory measures
Children	13	5	10	21	8	7
Referrals	20	5	10	36	8	7

To	otal	
		55
		82

Table 13 - Children's hearings and pre hearing panels held

Hearing	PHP
73	5

Table 14 - Children and young people with Children's Hearings' decisions

Compulsory Supervision Order Made	Denied - Discharged	Total
13	<5	14

Table 15 - Compulsory Supervision Orders

Children with CSOs made	Children with CSOs terminated	Children with CSOs at year end				
13	14	21				

Table 16 - Children and young people with Child Protection Orders




Table 17 - Interim Orders made

Interim Orders	Children
15	7

Table 18a - Proof applications determined




Table 18b - Children and young people with appeals



Table 19 - Children and young people subject to non-disclosure orders at year end

ND CSO Children	ND interim order children	Total children
0	0	0

Table 1 - Children and young people referred and referrals received by gender

	Female	Male	
Children	74	95	
Referrals	86	114	

Total
169
200

Table 2 - Children and young people referred and referrals received by source of referral

	Court	Education	Health	Other	Police	Relative	Social Work	Total
Children	9	36	<5	<5	44	5	80	169
Referrals	9	37	<5	<5	60	5	83	200

Table 3 - Children and young people referred and referrals received by ground of referral

	а	b	С	d	е	f	h	j	m	n	o	N/A	Total
Children	87	5	<5	5	9	19	<5	22	13	14	16	<5	169
Referrals	93	5	<5	5	9	19	<5	35	13	14	16	<5	200

Table 4 - Children and young people referred and referrals received by age

	0	1	2	3	4	5	6	7	8	9	10	11	12	13	14	15
Children	15	6	9	10	9	7	9	10	<5	12	6	8	12	12	30	18
Referrals	15	6	10	10	10	7	9	10	<5	13	9	10	15	15	39	20

Tot	al
•	169
2	200

Table 5a - Children and young people referred by source and grounds of referral

	а	b	С	d	е	f	h	j	m	n	o	N/A	Total
Court	<5	<5	0	<5	<5	0	0	0	0	0	0	0	9
Education	9	0	0	0	0	0	0	0	5	8	15	0	30
Health	<5	0	0	0	0	0	0	0	<5	0	0	0	</td
Other	<5	0	0	0	0	0	0	0	0	0	0	0	</td
Police	8	<5	<5	<5	<5	6	0	21	6	<5	0	0	4
Relative	<5	0	0	0	<5	0	0	0	0	<5	0	0	
Social Work	62	<5	<5	<5	6	13	<5	<5	<5	0	<5	<5	80
Total	87	5	<5	5	9	19	<5	22	13	14	16	<5	169

Table 5b - Referrals received by source and grounds of referral

	а	b	С	d	е	f	h	j	m	n	o	N/A	Total
Court	<5	<5	0	<5	<5	0	0	0	0	0	0	0	9
Education	10	0	0	0	0	0	0	0	5	8	<20	0	3
Health	<5	0	0	0	0	0	0	0	<5	0	0	0	</td
Other	<5	0	0	0	0	0	0	0	0	0	0	0	</td
Police	8	<5	<5	<5	<5	6	0	<35	6	<5	0	0	60
Relative	<5	0	0	0	<5	0	0	0	0	<5	0	0	;
Social Work	65	<5	<5	<5	6	13	<5	<5	<5	0	<5	<5	8
Total	93	5	<5	<10	9	19	<5	35	13	14	16	<5	200

Table 6a - Children and young people referred by source and age

	0	1	2	3	4	5	6	7	8	9	10	11	12	13	14	15	Total
Court	<5	0	0	<5	<5	0	0	0	0	0	<5	<5	0	0	<5	<5	9
Education	0	0	0	0	0	<5	<5	<5	0	<5	<5	<5	0	5	18	<5	36
Health	<5	<5	0	<5	0	0	0	0	0	0	0	0	0	0	<5	0	<5
Other	0	0	0	0	<5	0	0	0	0	0	<5	0	0	0	0	0	<5
Police	<5	0	0	<5	0	<5	<5	<5	0	<5	<5	<5	6	<5	9	12	44
Relative	0	0	0	0	<5	<5	0	0	0	<5	0	0	0	0	<5	0	5
Social Work	10	5	9	6	7	<5	6	6	<5	5	<5	<5	7	<5	<5	<5	80
Total	15	6	9	10	9	7	9	10	<5	12	6	8	12	12	30	18	169

Table 6b – Referrals received by age and source of referral

	0	1	2	3	4	5	6	7	8	9	10	11	12	13	14	15	Total
Court	<5	0	0	<5	<5	0	0	0	0	0	<5	<5	0	0	<5	<5	9
Education	0	0	0	0	0	<5	<5	<5	0	<5	<5	<5	0	5	18	<5	37
Health	<5	<5	0	<5	0	0	0	0	0	0	0	0	0	0	<5	0	<10
Other	0	0	0	0	<5	0	0	0	0	0	<5	0	0	0	0	0	<5
Police	<5	0	0	<5	0	<5	<5	<5	0	<5	<5	<5	8	7	14	13	60
Relative	0	0	0	0	<5	<5	0	0	0	<5	0	0	0	0	<5	0	5
Social Work	10	5	10	6	7	<5	6	6	<5	6	<5	<5	7	<5	<5	<5	83
Total	15	<10	10	10	10	7	9	10	<5	13	9	10	15	15	39	20	200

Table 7a - Children and young people referred by age and grounds of referral

	0	1	2	3	4	5	6	7	8	9	10	11	12	13	14	15	Total
а	12	6	9	7	5	7	6	9	<5	7	<5	<5	<5	5	<5	<5	87
b	0	0	0	0	0	0	0	0	0	<5	<5	<5	0	<5	0	<5	5
С	<5	0	0	0	0	0	<5	0	0	0	0	0	0	0	0	<5	<5
d	<5	0	0	<5	0	0	0	0	0	0	0	0	0	0	<5	<5	5
е	0	0	0	0	<5	0	0	0	0	0	0	0	<5	0	<5	<5	9
f	<5	0	<5	<5	<5	<5	<5	<5	0	<5	<5	<5	<5	0	0	<5	19
h	0	0	0	0	0	0	0	0	0	0	0	0	<5	0	0	0	<5
j	0	0	0	0	0	0	0	0	0	0	0	<5	<5	<5	7	9	22
m	0	0	0	0	0	0	0	0	0	<5	<5	0	<5	<5	7	0	13
n	0	0	0	0	0	0	0	0	0	<5	0	0	<5	<5	8	<5	14
o	0	0	0	0	0	0	<5	0	0	<5	0	<5	0	<5	9	<5	16
N/A	0	0	0	0	<5	0	0	0	0	0	0	0	0	0	0	0	<5
Total	15	6	9	10	9	7	9	10	<5	12	6	8	12	12	30	18	169

Table 7b - Referrals received by age and grounds of referral

	0	1	2	3	4	5	6	7	8	9	10	11	12	13	14	15	Total
а	12	6	10	7	5	7	6	9	<5	8	5	<5	<5	5	<5	<5	93
b	0	0	0	0	0	0	0	0	0	<5	<5	<5	0	<5	0	<5	5
С	<5	0	0	0	0	0	<5	0	0	0	0	0	0	0	0	<5	<5
d	<5	0	0	<5	0	0	0	0	0	0	0	0	0	0	<5	<5	5
е	0	0	0	0	<5	0	0	0	0	0	0	0	<5	0	<5	<5	9
f	<5	0	<5	<5	<5	<5	<5	<5	0	<5	<5	<5	<5	0	0	<5	19
h	0	0	0	0	0	0	0	0	0	0	0	0	<5	0	0	0	<5
j	0	0	0	0	0	0	0	0	0	0	0	<5	<10	6	11	10	35
m	0	0	0	0	0	0	0	0	0	<5	<5	0	<5	<5	7	0	13
n	0	0	0	0	0	0	0	0	0	<5	0	0	<5	<5	8	<5	14
0	0	0	0	0	0	0	<5	0	0	<5	0	<5	0	<5	9	<5	16
N/A	0	0	0	0	<5	0	0	0	0	0	0	0	0	0	0	0	<5
Total	15	6	10	10	10	<10	9	10	<5	13	9	10	15	15	39	20	200

Perth & Kinross

Table 8 – Children and young people referred and referrals received by referral type

	Non-Offence	Offence	Total
Children	151	22	169
Referrals	164	36	200

Table 9a - Children and young people referred by gender and grounds of referral

	а	b	С	d	е	f	h	j	m	n	o	N/A	Total
Female	43	<5	<5	<5	7	10	<5	<5	7	7	<5	0	74
Male	44	<5	<5	<5	<5	9	0	20	6	7	12	<5	95
Total	87	5	<5	5	9	19	<5	22	13	14	16	<5	169

Table 9b - Referrals received by gender and grounds of referral

	а	b	С	d	е	f	h	j	m	n	0	N/A	Total
Female	47	<5	<5	<5	7	10	<5	5	7	7	<5	0	86
Male	46	<5	<5	<5	<5	9	0	30	6	7	12	<5	114
Total	93	5	<5	5	9	19	<5	35	13	14	16	<5	200

Perth & Kinross

Table 10a - Children and young people referred by gender and age

	0	1	2	3	4	5	6	7	8	9	10	11	12	13	14	15	Total
Female	9	<5	<5	<5	5	<5	<10	<5	<5	<5	<5	<5	<5	7	13	5	74
Male	6	<5	6	8	<5	<5	<5	7	0	8	<10	<5	9	5	17	13	95
Total	15	6	9	10	9	7	9	10	<5	12	6	8	12	12	30	18	169

Table 10b - Referrals received by gender and age

	0	1	2	3	4	5	6	7	8	9	10	11	12	13	14	15	Total
Female	9	<5	<5	<5	6	<5	<10	<5	<5	<5	<5	<5	<5	7	18	6	86
Male	6	<5	7	8	<5	<5	<5	7	0	9	6	6	12	8	21	14	114
Total	15	6	10	10	10	7	9	10	<5	13	9	10	15	15	39	20	200

Table 11 - Joint reports received (not in custody)

Referrals	Children
10	9

Total

202240

Perth & Kinross

Table 12 - Children and young people and referrals with reporter's decisions by decision

	Arrange a Children's Hearing (on new grounds)	No Hearing - family have taken action	No Hearing - insufficient evidence to proceed	No Hearing - measures already in place	No Hearing - refer to local authority	No indication of a need for compulsory measures
Children	84	8	8	33	62	39
Referrals	92	8	8	39	63	41

Table 13 - Children's hearings and pre hearing panels held

Hearing	PHP
557	93

Table 14 - Children and young people with Children's Hearings' decisions

Accepted/ Established - Discharged	Compulsory Supervision Order Made	Considered in Review Disposal	Denied - Discharged	Total
<5	65	<5	<5	72

Table 15 - Compulsory Supervision Orders

Children with CSOs made	Children with CSOs terminated	Children with CSOs at year end
65	54	177

Perth & Kinross

Table 16 - Children and young people with Child Protection Orders



Table 17 - Interim Orders made

Interim Orders	Children
203	56

Table 18a - Proof applications determined




Table 18b - Children and young people with appeals



Table 19 - Children and young people subject to non-disclosure orders at year end

ND CSO Children	ND interim order children	Total children
20	<5	20

Table 1 - Children and young people referred and referrals received by gender

	Female	Male	Total
Children	341	361	702
Referrals	646	690	1,336

Table 2 - Children and young people referred and referrals received by source of referral

	Court	Education	Health	Other	Police	Relative	Reporter	Social Work	Total
Children	<5	45	6	<5	540	<5	16	145	702
Referrals	<5	48	6	<5	1,099	<5	17	156	1,336

Table 3 - Children and young people referred and referrals received by ground of referral

	а	b	С	d	е	f	g	j	k	I	m	n	o	N/A	Total
Children	233	56	17	16	66	253	<5	97	11	9	78	47	40	<5	702
Referrals	256	57	18	16	67	369	<5	286	14	10	189	82	45	<5	1,336

Table 4 - Children and young people referred and referrals received by age

	0	1	2	3	4	5	6	7	8	9	10	11	12	13	14	15	16+
Children	61	46	38	49	44	40	27	43	41	33	37	31	33	50	72	79	39
Referrals	88	60	55	59	57	54	35	48	54	42	44	36	41	82	116	273	192

Total
702
1,336

Table 5a - Children and young people referred by source and grounds of referral

	а	b	С	d	е	f	g	j	k	1	m	n	o	N/A	Total
Court	<5	0	<5	0	0	<5	0	0	0	0	0	0	0	0	<5
Education	6	0	0	0	0	0	0	0	0	<5	5	6	31	0	45
Health	6	0	0	0	0	0	0	0	0	0	<5	0	<5	0	6
Other	<5	<5	0	0	0	0	0	0	0	0	0	0	0	0	<5
Police	116	40	10	9	60	234	<5	97	11	7	68	36	<5	<5	540
Relative	<5	0	0	0	0	<5	0	0	0	0	<5	<5	0	0	<5
Reporter	<5	<5	0	0	<5	7	0	0	0	0	0	<5	0	0	16
Social Work	108	12	6	7	<5	26	0	0	<5	<5	6	6	7	0	145
Total	233	56	17	16	66	253	<5	97	11	9	78	47	40	<5	702

Table 5b - Referrals received by source and grounds of referral

	а	b	С	d	е	f	g	j	k	1	m	n	o	N/A	Total
Court	<5	0	<5	0	0	<5	0	0	0	0	0	0	0	0	<5
Education	7	0	0	0	0	0	0	0	0	<5	5	6	33	0	48
Health	6	0	0	0	0	0	0	0	0	0	<5	0	<5	0	6
Other	<5	<5	0	0	0	0	0	0	0	0	0	0	0	0	<5
Police	121	41	10	9	61	333	<5	286	<15	7	175	67	<5	<5	1,099
Relative	<5	0	0	0	0	<5	0	0	0	0	<5	<5	0	0	<5
Reporter	<5	<5	0	0	<5	7	0	0	0	0	0	<5	0	0	17
Social Work	116	12	<10	7	<5	26	0	0	<5	<5	7	6	7	0	156
Total	256	57	18	16	67	369	<5	286	14	10	189	82	45	<5	1,336

Table 6a - Children and young people referred by source and age

	0	1	2	3	4	5	6	7	8	9	10	11	12	13	14	15	16+	Total
Court	<5	0	0	0	0	0	0	0	0	0	0	0	0	0	0	0	0	<5
Education	0	0	0	0	<5	0	<5	<5	6	<5	<5	0	<5	9	15	6	0	45
Health	<5	0	<5	0	<5	0	0	0	0	0	<5	<5	0	<5	0	0	0	6
Other	0	0	0	0	0	0	0	0	0	0	0	0	0	0	<5	<5	0	<5
Police	37	35	32	39	35	31	23	28	24	27	28	26	23	39	53	67	39	540
Relative	0	0	0	0	<5	<5	0	0	0	0	0	0	<5	0	<5	0	0	<5
Reporter	0	0	0	<5	<5	<5	0	0	<5	<5	0	<5	0	<5	0	<5	<5	16
Social Work	29	12	7	10	5	10	<5	16	14	5	5	<5	8	<5	<5	11	<5	145
Total	61	46	38	49	44	40	27	43	41	33	37	31	33	50	72	79	39	702

Table 6b – Referrals received by age and source of referral

	0	1	2	3	4	5	6	7	8	9	10	11	12	13	14	15	16+	Total
Court	<5	0	0	0	0	0	0	0	0	0	0	0	0	0	0	0	0	<5
Education	0	0	0	0	<5	0	<5	<5	7	<5	<5	0	<5	11	15	6	0	48
Health	<5	0	<5	0	<5	0	0	0	0	0	<5	<5	0	<5	0	0	0	6
Other	0	0	0	0	0	0	0	0	0	0	0	0	0	0	<5	<5	0	<5
Police	50	48	46	47	46	41	30	31	31	35	35	29	30	64	96	250	190	1,099
Relative	0	0	0	0	<5	<5	0	0	0	0	0	0	<5	0	<5	0	0	<10
Reporter	0	0	0	<5	<5	<5	0	0	<5	<5	0	<5	0	<5	0	<5	<5	17
Social Work	33	12	<10	10	6	10	<5	<20	14	5	5	<5	8	5	<5	13	<5	156
Total	88	60	55	59	57	54	35	48	54	42	44	36	41	82	116	273	192	1,336

Table 7a - Children and young people referred by age and grounds of referral

	0	1	2	3	4	5	6	7	8	9	10	11	12	13	14	15	16+	Total
а	34	22	18	21	16	13	12	20	17	10	11	16	8	5	9	6	<5	233
b	5	<5	<5	7	<5	8	<5	6	<5	<5	5	<5	0	<5	<5	<5	0	56
С	5	0	0	0	0	<5	0	<5	<5	<5	<5	0	<5	0	0	0	0	17
d	0	0	0	<5	<5	<5	<5	5	<5	0	<5	<5	0	<5	<5	0	0	16
е	<5	<5	<5	9	<5	6	<5	6	5	<5	<5	<5	<5	7	<5	9	<5	66
f	33	27	23	20	26	20	12	14	17	18	11	10	11	12	11	<5	<5	253
g	0	0	0	<5	0	0	0	0	0	0	0	<5	0	<5	0	0	0	<5
j	0	0	0	0	0	0	0	0	<5	<5	<5	<5	<5	9	17	40	25	97
k	0	0	0	0	0	0	0	0	0	0	0	0	0	0	0	7	<5	11
1	0	0	0	0	0	0	0	0	0	0	0	0	0	0	<5	5	<5	9
m	0	0	0	0	0	0	0	0	<5	<5	<5	<5	<5	11	18	26	22	78
n	0	0	0	0	0	0	<5	<5	0	0	<5	0	<5	7	11	20	6	47
0	0	0	0	0	0	<5	<5	0	<5	<5	<5	<5	<5	8	13	8	0	40
N/A	0	0	0	0	0	0	0	0	0	0	0	0	0	<5	0	<5	0	<5
Total	61	46	38	49	44	40	27	43	41	33	37	31	33	50	72	79	39	702

Table 7b - Referrals received by age and grounds of referral

	0	1	2	3	4	5	6	7	8	9	10	11	12	13	14	15	16+	Total
а	40	23	19	22	17	16	12	21	19	10	11	16	8	<10	9	6	<5	256
b	5	<5	<5	7	<5	8	<5	6	<5	<5	5	<5	0	5	<5	<5	0	57
С	6	0	0	0	0	<5	0	<5	<5	<5	<5	0	<5	0	0	0	0	18
d	0	0	0	<5	<5	<5	<5	5	<5	0	<5	<5	0	<5	<5	0	0	16
е	<5	<5	<5	9	<5	6	<5	6	5	<5	<5	<5	<5	7	<5	9	<5	67
f	47	38	35	25	37	26	17	16	22	23	16	13	14	17	16	<5	<5	369
g	0	0	0	<5	0	0	0	0	0	0	0	<5	0	<5	0	0	0	<5
j	0	0	0	0	0	0	0	0	<5	<5	<5	<5	7	16	36	120	96	286
k	0	0	0	0	0	0	0	0	0	0	0	0	0	0	0	10	<5	14
1	0	0	0	0	0	0	0	0	0	0	0	0	0	0	<5	6	<5	10
m	0	0	0	0	0	0	0	0	<5	<5	<5	<5	<5	14	27	73	65	189
n	0	0	0	0	0	0	<5	<5	0	0	<5	0	<5	8	12	42	13	82
0	0	0	0	0	0	<5	<5	0	<5	<5	<5	<5	<5	10	13	9	0	45
N/A	0	0	0	0	0	0	0	0	0	0	0	0	0	<5	0	<5	0	<5
Total	88	60	55	59	57	54	35	48	54	42	44	36	41	82	116	273	192	1,336

Table 8 – Children and young people referred and referrals received by referral type

	Non-Offence	Offence	Total
Children	644	99	702
Referrals	1,038	298	1,336

Table 9a - Children and young people referred by gender and grounds of referral

	а	b	С	d	е	f	g	j	k	1	m	n	o	N/A	Total
Female	116	23	11	8	36	134	0	25	9	6	35	18	25	<5	341
Male	117	33	6	8	30	119	<5	72	<5	<5	43	29	15	0	361
Total	233	56	17	16	66	253	<5	97	11	9	78	47	40	<5	702

Table 9b - Referrals received by gender and grounds of referral

	а	b	С	d	е	f	g	j	k	1	m	n	o	N/A	Total
Female	126	24	12	8	37	199	0	78	12	7	109	40	30	<5	646
Male	130	33	6	8	30	170	<5	208	<5	<5	80	42	15	0	690
Total	256	57	18	16	67	369	<5	286	14	10	189	82	45	<5	1,336

Table 10a - Children and young people referred by gender and age

	0	1	2	3	4	5	6	7	8	9	10	11	12	13	14	15	16+	Total
Female	26	21	21	26	27	25	19	21	18	16	15	15	13	20	34	32	19	341
Male	35	25	17	23	17	15	8	22	23	17	22	16	20	30	38	47	20	361
Total	61	46	38	49	44	40	27	43	41	33	37	31	33	50	72	79	39	702

Table 10b - Referrals received by gender and age

	0	1	2	3	4	5	6	7	8	9	10	11	12	13	14	15	16+	Total
Female	35	30	31	31	34	35	24	23	24	23	20	18	13	34	51	132	88	646
Male	53	30	24	28	23	19	11	25	30	19	24	18	28	48	65	141	104	690
Total	88	60	55	59	57	54	35	48	54	42	44	36	41	82	116	273	192	1,336

Table 11 - Joint reports received (not in custody)

Referrals	Children
192	55

Total

726 1,519

Table 12 - Children and young people and referrals with reporter's decisions by decision

	Arrange a Children's Hearing (on new grounds)	No Hearing - family have taken action	No Hearing - insufficient evidence to proceed	No Hearing - measures already in place	No Hearing - refer to local authority	No indication of a need for compulsory measures
Children	225	68	28	163	180	195
Referrals	332	91	28	619	250	250

Table 13 - Children's hearings and pre hearing panels held

Hearing	PHP
1,535	197

Table 14 - Children and young people with Children's Hearings' decisions

Accepted/ Established Discharged		Compulsory Supervision Order Made	Considered in Review Disposal	Denied - Discharged	Total
	14	155	13	6	184

Table 15 - Compulsory Supervision Orders

Children with CSOs made	Children with CSOs terminated	Children with CSOs at year end
155	142	577

Table 16 - Children and young people with Child Protection Orders




Table 17 - Interim Orders made

Interim Orders	Children
473	123

Table 18a - Proof applications determined




Table 18b - Children and young people with appeals



Table 19 - Children and young people subject to non-disclosure orders at year end

ND CSO Children	ND interim order children	Total children
65	7	72

Table 1 - Children and young people referred and referrals received by gender

	Female	Male	Total
Children	98	150	248
Referrals	210	352	562

Table 2 - Children and young people referred and referrals received by source of referral

	Court	Education	Health	Other	Police	Relative	Social Work	Total
Children	9	18	<5	12	158	<5	105	248
Referrals	9	21	<5	12	397	<5	118	562

Table 3 - Children and young people referred and referrals received by ground of referral

	а	b	С	d	е	f	g	h	i	j	k	I	m	n	o	Total
Children	127	25	20	<5	7	38	<5	<5	<5	30	<5	<5	55	24	17	248
Referrals	208	26	20	<5	8	55	<5	<5	<5	78	<5	<5	123	31	21	562

Table 4 - Children and young people referred and referrals received by age

	0	1	2	3	4	5	6	7	8	9	10	11	12	13	14	15	16+	To
Children	20	14	12	11	14	14	21	17	18	19	10	10	13	23	33	30	13	
Referrals	44	25	15	17	21	20	27	24	27	34	12	23	21	44	62	103	43	

Total
248
562

Table 5a - Children and young people referred by source and grounds of referral

	а	b	С	d	е	f	g	h	i	j	k	1	m	n	o	Total
Court	8	<5	0	0	0	6	0	0	0	0	0	0	0	0	0	9
Education	<5	0	0	0	0	0	0	0	0	0	0	0	<5	0	11	18
Health	<5	<5	0	<5	0	0	0	0	0	0	0	0	<5	0	0	<5
Other	9	0	0	0	0	<5	0	0	0	0	0	0	0	<5	<5	12
Police	74	15	15	<5	5	15	0	0	<5	30	<5	<5	49	20	<5	158
Relative	<5	0	0	0	0	0	0	0	0	0	0	0	0	0	0	<5
Social Work	65	9	5	0	<5	23	<5	<5	0	0	0	0	5	5	6	105
Total	127	25	20	<5	7	38	<5	<5	<5	30	<5	<5	55	24	17	248

Table 5b - Referrals received by source and grounds of referral

	а	b	С	d	е	f	g	h	i	j	k	1	m	n	o	Total
Court	8	<5	0	0	0	<10	0	0	0	0	0	0	0	0	0	9
Education	<5	0	0	0	0	0	0	0	0	0	0	0	<5	0	13	21
Health	<5	<5	0	<5	0	0	0	0	0	0	0	0	<5	0	0	<5
Other	9	0	0	0	0	<5	0	0	0	0	0	0	0	<5	<5	12
Police	115	15	15	<5	6	25	0	0	<5	78	<5	<5	113	25	<5	397
Relative	<5	0	0	0	0	0	0	0	0	0	0	0	0	0	0	<5
Social Work	70	9	5	0	<5	23	<5	<5	0	0	0	0	5	<10	6	118
Total	208	26	20	<5	8	55	<5	<5	<5	78	<5	<5	123	31	21	562

Table 6a - Children and young people referred by source and age

	0	1	2	3	4	5	6	7	8	9	10	11	12	13	14	15	16+	Total
Court	<5	<5	0	0	<5	<5	0	<5	0	0	0	0	<5	<5	0	0	0	9
Education	0	0	0	0	<5	0	0	<5	<5	<5	<5	0	<5	5	6	<5	0	18
Health	<5	0	0	0	<5	0	0	<5	0	0	0	0	0	0	0	<5	0	<5
Other	0	<5	<5	0	0	0	<5	<5	<5	0	<5	<5	0	<5	<5	<5	0	12
Police	12	11	7	7	8	8	11	10	10	12	<5	5	8	15	22	26	13	158
Relative	0	0	0	0	0	0	0	0	<5	0	0	0	0	0	0	0	0	<5
Social Work	15	<5	5	6	8	7	10	7	6	8	<5	6	6	<5	9	6	0	105
Total	20	14	12	11	14	14	21	17	18	19	10	10	13	23	33	30	13	248

Table 6b – Referrals received by age and source of referral

	0	1	2	3	4	5	6	7	8	9	10	11	12	13	14	15	16+	Total
Court	<5	<5	0	0	<5	<5	0	<5	0	0	0	0	<5	<5	0	0	0	9
Education	0	0	0	0	<5	0	0	<5	<5	<5	<5	0	<5	5	9	<5	0	21
Health	<5	0	0	0	<5	0	0	<5	0	0	0	0	0	0	0	<5	0	<10
Other	0	<5	<5	0	0	0	<5	<5	<5	0	<5	<5	0	<5	<5	<5	0	12
Police	24	19	<10	10	9	<15	15	13	17	25	5	14	13	33	43	94	43	397
Relative	0	0	0	0	0	0	0	0	<5	0	0	0	0	0	0	0	0	<5
Social Work	16	<5	5	7	9	8	<15	7	7	<10	<5	<10	6	<5	9	6	0	118
Total	44	25	15	17	21	20	27	24	27	34	12	23	21	44	62	103	43	562

Table 7a - Children and young people referred by age and grounds of referral

	0	1	2	3	4	5	6	7	8	9	10	11	12	13	14	15	16+	Total
a	17	11	<5	8	10	10	16	13	12	10	6	8	<5	5	<5	<5	0	127
b	<5	0	<5	<5	<5	<5	<5	<5	<5	<5	<5	0	0	0	<5	<5	<5	25
С	<5	0	<5	0	<5	0	<5	<5	0	<5	<5	0	<5	0	<5	<5	0	20
d	<5	0	0	0	0	0	0	<5	0	0	0	0	0	0	0	<5	0	<5
е	0	0	0	0	0	0	0	0	<5	<5	0	0	0	0	0	<5	<5	7
f	7	6	<5	<5	<5	<5	<5	<5	<5	<5	<5	<5	<5	<5	0	<5	0	38
g	0	0	0	0	0	0	<5	0	<5	0	0	0	0	0	0	0	0	<5
h	0	0	0	0	0	0	0	0	0	0	0	0	0	0	<5	<5	0	<5
i e	0	0	0	0	0	0	0	0	0	0	0	0	0	0	<5	<5	0	<5
j	0	0	0	0	0	0	0	0	0	<5	0	0	<5	6	9	15	8	30
k	0	0	0	0	0	0	0	0	0	0	0	0	0	<5	0	<5	<5	<5
1	0	0	0	0	0	0	0	0	0	0	0	0	0	0	0	<5	0	<5
m	0	0	0	0	<5	<5	<5	<5	<5	<5	<5	<5	<5	8	11	17	9	55
n	0	0	0	0	0	0	0	0	<5	<5	<5	<5	<5	<5	6	<5	<5	24
0	0	0	0	0	0	0	0	0	0	0	0	<5	<5	5	7	<5	0	17
Total	20	14	12	11	14	14	21	17	18	19	10	10	13	23	33	30	13	248

Table 7b - Referrals received by age and grounds of referral

	0	1	2	3	4	5	6	7	8	9	10	11	12	13	14	15	16+	Total
а	34	15	7	14	13	15	19	15	18	15	7	13	7	8	<5	<5	0	208
b	<5	0	<5	<5	<5	<5	<5	<5	<5	<5	<5	0	0	0	<5	<5	<5	26
C	<5	0	<5	0	<5	0	<5	<5	0	<5	<5	0	<5	0	<5	<5	0	20
d	<5	0	0	0	0	0	0	<5	0	0	0	0	0	0	0	<5	0	<5
е	0	0	0	0	0	0	0	0	<5	<5	0	0	0	0	0	<5	<5	8
f	8	10	<5	<5	5	5	<5	<5	<5	5	<5	<5	<5	<5	0	<5	0	55
g	0	0	0	0	0	0	<5	0	<5	0	0	0	0	0	0	0	0	<5
h	0	0	0	0	0	0	0	0	0	0	0	0	0	0	<5	<5	0	<5
i	0	0	0	0	0	0	0	0	0	0	0	0	0	0	<5	<5	0	<5
j	0	0	0	0	0	0	0	0	0	<5	0	0	<5	11	11	35	17	78
k	0	0	0	0	0	0	0	0	0	0	0	0	0	<5	0	<5	<5	<5
I	0	0	0	0	0	0	0	0	0	0	0	0	0	0	0	<5	0	<5
m	0	0	0	0	<5	<5	<5	<5	<5	5	<5	5	<5	13	21	46	19	123
n	0	0	0	0	0	0	0	0	<5	<5	<5	<5	<5	<5	10	5	<5	31
0	0	0	0	0	0	0	0	0	0	0	0	<5	<5	5	10	<5	0	21
Total	44	25	15	17	21	20	27	24	27	34	12	23	21	44	62	103	43	562

Table 8 – Children and young people referred and referrals received by referral type

	Non-Offence	Offence	Total
Children	242	30	248
Referrals	484	78	562

Table 9a - Children and young people referred by gender and grounds of referral

	а	b	С	d	е	f	g	h	i	j	k	-1	m	n	o	Total
Female	48	12	12	<5	<5	16	<5	<5	<5	<5	<5	0	18	9	8	98
Male	79	13	8	<5	<5	22	0	<5	0	26	<5	<5	37	15	9	150
Total	127	25	20	<5	7	38	<5	<5	<5	30	<5	<5	55	24	17	248

Table 9b - Referrals received by gender and grounds of referral

	а	b	С	d	е	f	g	h	i	j	k	1	m	n	o	Total
Female	84	12	12	<5	5	22	<5	<5	<5	6	<5	0	50	12	9	210
Male	124	14	8	<5	<5	33	0	<5	0	72	<5	<5	73	19	12	352
Total	208	26	20	<5	8	55	<5	<5	<5	78	<5	<5	123	31	21	562

Table 10a - Children and young people referred by gender and age

	0	1	2	3	4	5	6	7	8	9	10	11	12	13	14	15	16+	Total
Female	8	6	6	5	7	6	10	<5	9	7	<5	5	<5	7	15	12	<5	98
Male	12	8	6	6	7	8	11	14	9	12	<10	5	10	16	18	18	10	150
Total	20	14	12	11	14	14	21	17	18	19	10	10	13	23	33	30	13	248

Table 10b - Referrals received by gender and age

	0	1	2	3	4	5	6	7	8	9	10	11	12	13	14	15	16+	Total
Female	15	8	9	8	12	8	12	5	15	15	<5	15	<5	11	26	42	<5	210
Male	29	17	6	9	9	12	15	19	12	19	<15	8	17	33	36	61	39	352
Total	44	25	15	17	21	20	27	24	27	34	12	23	21	44	62	103	43	562

Table 11 - Joint reports received (not in custody)

Referrals	Ch	ildren
33	1	16

Table 12 - Children and young people and referrals with reporter's decisions by decision

	Arrange a Children's Hearing (on new grounds)	No Hearing - diversion to other measures	No Hearing - family have taken action	No Hearing - insufficient evidence to proceed	No Hearing - measures already in place	No Hearing - refer to local authority	No indication of a need for compulsory measures
Children	73	<5	<5	15	78	77	67
Referrals	108	<5	9	27	257	99	136

Total
238
627

Table 13 - Children's hearings and pre hearing panels held

Hearing	PHP
446	49

Table 14 - Children and young people with Children's Hearings' decisions

Accepted/ Established - Discharged	Compulsory Supervision Order Made	Considered in Review Disposal	Total
<5	55	<5	60

Table 15 - Compulsory Supervision Orders

Children with CSOs made	Children with CSOs terminated	Children with CSOs at year end
55	36	113

Table 16 - Children and young people with Child Protection Orders



Table 17 - Interim Orders made

Interim Orders	Children
228	60

Table 18a - Proof applications determined

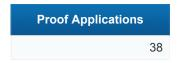


Table 18b - Children and young people with appeals



Table 19 - Children and young people subject to non-disclosure orders at year end

ND CSO Children	ND interim order children	Total children
6	<5	9

Table 1 - Children and young people referred and referrals received by gender

	Female	Male
Children	31	26
Referrals	42	33

Total	
	57
	75

Table 2 - Children and young people referred and referrals received by source of referral

	Education	Police	Relative	Social Work	Total
Children	6	45	<5	6	57
Referrals	<10	59	<5	9	75

Table 3 - Children and young people referred and referrals received by ground of referral

	а	b	d	е	f	j	k	1	m	n	o	Total
Children	8	7	<5	5	19	14	<5	<5	6	<5	5	57
Referrals	9	8	<5	<10	21	17	<5	<5	10	<5	5	75

Table 4 - Children and young people referred and referrals received by age

	0	1	2	4	6	7	8	9	10	11	12	13	14	15	16+
Children	<5	<5	6	<5	<5	<5	<5	<5	<5	<5	<5	8	8	13	<5
Referrals	<5	<5	6	<5	5	<5	<5	<5	<5	<5	5	10	<15	15	<5

Total
57
75

Table 5a - Children and young people referred by source and grounds of referral

	а	b	d	е	f	j	k	ı	m	n	o	Total
Education	0	0	0	0	0	0	0	0	<5	0	5	6
Police	<5	6	0	5	16	14	<5	<5	5	<5	0	45
Relative	0	<5	0	0	0	0	0	0	0	0	0	<5
Social Work	5	0	<5	0	<5	0	0	0	0	0	0	6
Total	8	7	<5	5	19	14	<5	<5	6	<5	5	57

Table 5b - Referrals received by source and grounds of referral

	а	b	d	е	f	j	k	1	m	n	0	Total
Education	0	0	0	0	0	0	0	0	<5	0	5	<10
Police	<5	<10	0	5	16	17	<5	<5	<10	<5	0	59
Relative	0	<5	0	0	0	0	0	0	0	0	0	<5
Social Work	6	0	<5	0	5	0	0	0	0	0	0	9
Total	9	8	<5	5	21	17	<5	<5	10	<5	5	75

Table 6a - Children and young people referred by source and age

	0	1	2	4	6	7	8	9	10	11	12	13	14	15	16+	Total
Education	0	0	0	0	<5	0	0	<5	0	0	0	0	<5	<5	0	6
Police	<5	<5	5	<5	<5	<5	<5	<5	<5	<5	<5	8	7	10	<5	45
Relative	0	0	0	<5	0	0	0	0	0	0	0	0	0	0	0	<5
Social Work	<5	0	<5	0	<5	<5	0	0	0	0	0	0	0	0	0	6
Total	<5	<5	6	<5	<5	<5	<5	<5	<5	<5	<5	8	8	13	<5	57

Table 6b – Referrals received by age and source of referral

	0	1	2	4	6	7	8	9	10	11	12	13	14	15	16+	Total
Education	0	0	0	0	<5	0	0	<5	0	0	0	0	<5	<5	0	6
Police	<5	<5	<10	<5	<5	<5	<5	<5	<5	<5	5	10	<15	12	<5	59
Relative	0	0	0	<5	0	0	0	0	0	0	0	0	0	0	0	<5
Social Work	<5	0	<5	0	<5	<5	0	0	0	0	0	0	0	0	0	9
Total	<5	<5	6	<5	5	<5	<5	<5	<5	<5	5	10	14	15	<5	75

Table 7a - Children and young people referred by age and grounds of referral

	0	1	2	4	6	7	8	9	10	11	12	13	14	15	16+	Total
a	<5	0	<5	0	<5	<5	0	0	0	0	0	0	<5	0	0	
b	0	0	0	<5	<5	0	0	0	<5	0	<5	<5	0	<5	0	
d	0	0	0	0	0	<5	0	0	0	0	0	0	0	0	0	
е	0	0	0	0	0	0	0	<5	0	0	<5	<5	<5	<5	0	
f	<5	<5	<5	<5	<5	<5	<5	<5	0	<5	0	<5	0	<5	0	
j	0	0	0	0	0	0	0	0	0	0	0	5	5	5	0	
k	0	0	0	0	0	0	0	0	0	0	0	0	0	<5	0	
	0	0	0	0	0	0	0	0	0	0	0	0	<5	0	0	
m	0	0	0	0	0	0	0	0	0	0	<5	<5	<5	<5	<5	
n	0	0	0	0	0	0	0	0	0	0	0	<5	0	0	0	
0	0	0	0	0	<5	0	0	<5	0	0	0	0	<5	<5	0	
Total	<5	<5	6	<5	<5	<5	<5	<5	<5	<5	<5	8	8	13	<5	

Table 7b - Referrals received by age and grounds of referral

	0	1	2	4	6	7	8	9	10	11	12	13	14	15	16+	Tota
а	<5	0	<5	0	<5	<5	0	0	0	0	0	0	<5	0	0	
b	0	0	0	<5	<5	0	0	0	<5	0	<5	<5	0	<5	0	
d	0	0	0	0	0	<5	0	0	0	0	0	0	0	0	0	
е	0	0	0	0	0	0	0	<5	0	0	<5	<5	<5	<5	0	
f	<5	<5	<5	<5	<5	<5	<5	<5	0	<5	0	<5	0	<5	0	
	0	0	0	0	0	0	0	0	0	0	0	5	6	6	0	
k	0	0	0	0	0	0	0	0	0	0	0	0	0	<5	0	
	0	0	0	0	0	0	0	0	0	0	0	0	<5	0	0	
m	0	0	0	0	0	0	0	0	0	0	<5	<5	<5	<5	<5	
n	0	0	0	0	0	0	0	0	0	0	0	<5	0	0	0	
o	0	0	0	0	<5	0	0	<5	0	0	0	0	<5	<5	0	
Total	<5	<5	6	<5	5	<5	<5	<5	<5	<5	5	10	14	15	<5	

Table 8 – Children and young people referred and referrals received by referral type

	Non-Offence	Offence	Total
Children	47	14	57
Referrals	58	17	75

Table 9a - Children and young people referred by gender and grounds of referral

	а	b	d	е	f	j	k	ı	m	n	o	Total
Female	5	<10	0	<5	12	<5	<5	0	<5	0	<5	31
Male	<5	<5	<5	<5	7	10	0	<5	<5	<5	<5	26
Total	8	7	<5	5	19	14	<5	<5	6	<5	5	57

Table 9b - Referrals received by gender and grounds of referral

	а	b	d	е	f	j	k	1	m	n	o	Total
Female	6	<10	0	<5	13	6	<5	0	7	0	<5	42
Male	<5	<5	<5	<5	8	11	0	<5	<5	<5	<5	33
Total	9	8	<5	5	21	17	<5	<5	10	<5	5	75

Table 10a - Children and young people referred by gender and age

	0	1	2	4	6	7	8	9	10	11	12	13	14	15	16+	Total
Female	<5	<5	<5	<5	<5	<5	0	<5	<5	<5	<5	<5	<5	8	0	31
Male	<5	0	<5	<5	<5	<5	<5	<5	0	0	0	5	5	5	<5	26
Total	<5	<5	6	<5	<5	<5	<5	<5	<5	<5	<5	8	8	13	<5	57

Table 10b - Referrals received by gender and age

	0	1	2	4	6	7	8	9	10	11	12	13	14	15	16+	Total
Female	<5	<5	<5	<5	<5	<5	0	<5	<5	<5	5	<5	5	10	0	42
Male	<5	0	<5	<5	<5	<5	<5	<5	0	0	0	6	9	5	<5	33
Total	<5	<5	6	<5	5	<5	<5	<5	<5	<5	5	10	14	15	<5	75

Table 11 - Joint reports received (not in custody)

Referrals	Children
<5	<5

Total

53 81

Table 12 - Children and young people and referrals with reporter's decisions by decision

	Arrange a Children's Hearing (on new grounds)	No Hearing - family have taken action	No Hearing - insufficient evidence to proceed	No Hearing - measures already in place	No Hearing - refer to local authority	No indication of a need for compulsory measures
Children	7	<5	<5	6	12	31
Referrals	8	<5	<5	<10	28	36

Table 13 - Children's hearings and pre hearing panels held

Hearing	PHP
80	11

Table 14 - Children and young people with Children's Hearings' decisions

Accepted/ Established - Discharged	Compulsory Supervision Order Made	Total
<5	7	10

Table 15 - Compulsory Supervision Orders

Children with CSOs made	Children with CSOs terminated	Children with CSOs at year end
7	9	14

Table 16 - Children and young people with Child Protection Orders



Table 17 - Interim Orders made

Interim Orders	Children
48	10

Table 18a - Proof applications determined




Table 18b - Children and young people with appeals



Table 19 - Children and young people subject to non-disclosure orders at year end

ND CSO Children	ND interim order children	Total children
0	0	0

Table 1 - Children and young people referred and referrals received by gender

	Female	Male
Children	319	374
Referrals	484	788

Total
693
1,272

Table 2 - Children and young people referred and referrals received by source of referral

	Court	Education	Other	PF	Police	Relative	Reporter	Social Work	То	tal
Children	<5	15	18	<5	596	<5	8	124		693
Referrals	<5	16	20	<5	1,068	<5	8	151	1,	,272

Table 3 - Children and young people referred and referrals received by ground of referral

	а	b	С	d	е	f	g	h	j	k	1	m	n	o
Children	202	91	29	27	172	115	6	<5	73	8	<5	64	100	23
Referrals	253	99	31	27	178	158	6	<5	205	8	<5	120	176	24

Γotal
693
1,272

Table 4 - Children and young people referred and referrals received by age

	0	1	2	3	4	5	6	7	8	9	10	11	12	13	14	15	16+
Children	46	49	41	37	24	38	34	35	35	41	39	50	41	59	72	85	20
Referrals	62	66	57	44	34	49	39	45	50	70	50	65	74	95	175	179	118

Total
693
1,272

Table 5a - Children and young people referred by source and grounds of referral

	а	b	С	d	е	f	g	h	j	k	ı	m	n	o	Total
Court	<5	<5	0	0	<5	0	0	0	0	0	0	0	0	0	<5
Education	<5	0	0	0	0	0	0	0	0	0	<5	<5	<5	8	15
Other	6	0	0	0	<5	8	0	0	0	0	0	0	<5	0	18
PF	0	0	0	0	0	<5	0	0	0	0	0	0	0	0	<5
Police	134	82	29	22	163	82	6	0	73	8	<5	59	92	11	596
Relative	<5	0	0	0	0	<5	0	0	0	0	0	0	0	0	<5
Reporter	<5	<5	0	0	<5	<5	0	0	0	0	0	<5	0	0	8
Social Work	66	9	0	5	<5	34	0	<5	0	0	0	<5	8	5	124
Total	202	91	29	27	172	115	6	<5	73	8	<5	64	100	23	693

Table 5b - Referrals received by source and grounds of referral

	а	b	С	d	е	f	g	h	j	k	1	m	n	o	Total
Court	<5	<5	0	0	<5	0	0	0	0	0	0	0	0	0	<5
Education	<5	0	0	0	0	0	0	0	0	0	<5	<5	<5	8	16
Other	8	0	0	0	<5	8	0	0	0	0	0	0	<5	0	20
PF	0	0	0	0	0	<5	0	0	0	0	0	0	0	0	<5
Police	160	88	31	22	168	99	6	0	205	8	<5	114	165	11	1,068
Relative	<5	0	0	0	0	<5	0	0	0	0	0	0	0	0	<5
Reporter	<5	<5	0	0	<5	<5	0	0	0	0	0	<5	0	0	8
Social Work	76	9	0	5	<5	46	0	<5	0	0	0	<5	8	5	151
Total	253	99	31	27	178	158	6	<5	205	8	<5	120	176	24	1,272

Table 6a - Children and young people referred by source and age

	0	1	2	3	4	5	6	7	8	9	10	11	12	13	14	15	16+	Total
Court	<5	0	0	0	0	0	0	0	0	0	0	0	<5	<5	0	0	0	<5
Education	0	0	<5	<5	<5	0	0	0	0	0	0	<5	0	<5	5	<5	0	15
Other	<5	<5	<5	<5	<5	0	0	<5	0	<5	<5	<5	<5	<5	<5	0	0	18
PF	0	0	0	0	0	0	0	<5	0	0	0	<5	0	0	0	<5	0	<5
Police	32	35	33	26	20	34	27	30	30	39	35	41	35	53	64	82	20	596
Relative	0	0	0	0	<5	0	0	0	<5	0	0	0	0	0	0	0	0	<5
Reporter	<5	<5	0	0	0	0	<5	0	0	<5	0	<5	0	<5	0	<5	0	8
Social Work	17	17	9	9	<5	8	6	5	7	5	5	8	7	7	7	5	<5	124
Total	46	49	41	37	24	38	34	35	35	41	39	50	41	59	72	85	20	693

Table 6b – Referrals received by age and source of referral

	0	1	2	3	4	5	6	7	8	9	10	11	12	13	14	15	16+	Total
Court	<5	0	0	0	0	0	0	0	0	0	0	0	<5	<5	0	0	0	<5
Education	0	0	<5	<5	<5	0	0	0	0	0	0	<5	0	<5	5	<5	0	16
Other	<5	<5	<5	<5	<5	0	0	<5	0	<5	<5	<5	<5	<5	<5	0	0	20
PF	0	0	0	0	0	0	0	<5	0	0	0	<5	0	0	0	<5	0	<5
Police	<40	42	44	30	24	41	30	36	41	62	43	49	61	81	160	168	<120	1,068
Relative	0	0	0	0	<5	0	0	0	<5	0	0	0	0	0	0	0	0	<5
Reporter	<5	<5	0	0	0	0	<5	0	0	<5	0	<5	0	<5	0	<5	0	8
Social Work	19	22	10	11	<5	8	7	7	<10	6	<10	11	9	9	7	6	<5	151
Total	62	66	57	44	34	49	39	45	50	70	50	65	74	95	175	179	118	1,272

Table 7a - Children and young people referred by age and grounds of referral

	0	1	2	3	4	5	6	7	8	9	10	11	12	13	14	15	16+	Total
а	23	20	19	13	10	15	11	13	12	15	5	14	12	8	9	8	<5	202
b	<5	<5	<5	<5	<5	7	5	7	<5	9	7	8	7	6	8	11	0	91
С	<5	<5	<5	<5	0	<5	<5	<5	<5	<5	<5	0	<5	<5	<5	<5	0	29
d	<5	<5	<5	<5	<5	<5	<5	<5	<5	<5	<5	<5	<5	<5	<5	0	0	27
е	14	11	11	10	6	13	11	7	9	8	15	16	<5	11	13	13	<5	172
f	9	14	8	8	8	7	7	6	6	9	6	7	<5	7	<5	<5	<5	115
g	<5	0	<5	<5	0	<5	0	0	0	0	0	0	0	0	0	<5	0	6
h	0	0	0	0	0	0	0	0	0	0	0	0	0	0	0	<5	0	<5
j	0	0	0	0	0	0	0	0	<5	<5	<5	5	5	13	18	28	11	73
k	0	0	0	0	0	0	0	0	0	0	0	0	<5	<5	<5	<5	0	8
1	0	0	0	0	0	0	0	0	0	0	0	0	0	0	<5	<5	<5	<5
m	0	0	0	0	0	<5	<5	0	0	<5	<5	<5	7	10	18	14	9	64
n	0	0	0	<5	0	0	0	<5	5	6	<5	6	13	12	22	29	9	100
0	0	0	0	0	<5	0	<5	<5	0	0	0	<5	<5	8	<5	<5	0	23
Total	46	49	41	37	24	38	34	35	35	41	39	50	41	59	72	85	20	693

Table 7b - Referrals received by age and grounds of referral

	0	1	2	3	4	5	6	7	8	9	10	11	12	13	14	15	16+	Total
а	29	24	25	14	12	15	11	14	16	18	<10	17	19	11	11	10	<5	253
b	<5	<5	6	<5	<5	9	5	9	<5	10	7	8	8	6	8	11	0	99
С	<5	<5	<5	<5	0	<5	<5	<5	<5	<5	<5	0	<5	<5	<5	<5	0	31
d	<5	<5	<5	<5	<5	<5	<5	<5	<5	<5	<5	<5	<5	<5	<5	0	0	27
е	14	13	11	10	6	13	12	7	10	8	16	16	<5	11	13	13	<5	178
f	11	19	10	11	12	9	7	10	11	13	8	8	8	8	<5	5	<5	158
g	<5	0	<5	<5	0	<5	0	0	0	0	0	0	0	0	0	<5	0	6
h	0	0	0	0	0	0	0	0	0	0	0	0	0	0	0	<5	0	<5
j	0	0	0	0	0	0	0	0	<5	<5	<5	5	5	18	49	59	65	205
k	0	0	0	0	0	0	0	0	0	0	0	0	<5	<5	<5	<5	0	8
1	0	0	0	0	0	0	0	0	0	0	0	0	0	0	<5	<5	<5	<5
m	0	0	0	0	0	<5	<5	0	0	<5	<5	5	8	12	42	24	23	120
n	0	0	0	<5	0	0	0	<5	5	16	<5	6	17	16	40	48	21	176
0	0	0	0	0	<5	0	<5	<5	0	0	0	<5	<5	8	<5	5	0	24
Total	62	66	57	44	34	49	39	45	50	70	50	65	74	95	175	179	118	1,272

Table 8 – Children and young people referred and referrals received by referral type

	Non-Offence	Offence	Total
Children	661	76	693
Referrals	1,063	209	1,272

Table 9a - Children and young people referred by gender and grounds of referral

	а	b	С	d	е	f	g	h	j	k	1	m	n	o	Total
Female	97	42	11	13	101	49	<5	0	16	<5	<5	24	42	9	319
Male	105	49	18	14	71	66	<10	<5	57	6	<5	40	58	14	374
Total	202	91	29	27	172	115	6	<5	73	8	<5	64	100	23	693

Table 9b - Referrals received by gender and grounds of referral

	а	b	С	d	е	f	g	h	j	k	1	m	n	o	Total
Female	120	44	13	13	105	71	<5	0	28	<5	<5	32	55	10	484
Male	133	55	18	14	73	87	<10	<5	177	6	<5	88	121	14	788
Total	253	99	31	27	178	158	6	<5	205	8	<5	120	176	24	1,272

Table 10a - Children and young people referred by gender and age

	0	1	2	3	4	5	6	7	8	9	10	11	12	13	14	15	16+	Total
Female	19	20	21	15	11	23	13	19	18	24	16	18	17	32	27	39	6	319
Male	27	29	20	22	13	15	21	16	17	17	23	32	24	27	45	46	14	374
Total	46	49	41	37	24	38	34	35	35	41	39	50	41	59	72	85	20	693

Table 10b - Referrals received by gender and age

	0	1	2	3	4	5	6	7	8	9	10	11	12	13	14	15	16+	Total
Female	28	25	31	21	15	30	15	24	26	30	20	20	26	49	39	62	23	484
Male	34	41	26	23	19	19	24	21	24	40	30	45	48	46	136	117	95	788
Total	62	66	57	44	34	49	39	45	50	70	50	65	74	95	175	179	118	1,272

Table 11 - Joint reports received (not in custody)

Referrals	Children
135	35

Table 12 - Children and young people and referrals with reporter's decisions by decision

	Arrange a Children's Hearing (on new grounds)	No Hearing - diversion to other measures	No Hearing - family have taken action	No Hearing - insufficient evidence to proceed	No Hearing - measures already in place	No Hearing - refer to local authority	No indication of a need for compulsory measures
Children	143	<5	65	126	131	71	358
Referrals	226	<5	83	148	408	88	449

Total
728
1,394

Table 13 - Children's hearings and pre hearing panels held

Hearing	PHP
1,113	60

Table 14 - Children and young people with Children's Hearings' decisions

Accepted/ Established - Discharged	Compulsory Supervision Order Made	Considered in Review Disposal	Denied - Discharged	Total
12	92	<5	<5	106

Table 15 - Compulsory Supervision Orders

Children with CSOs made	Children with CSOs terminated	Children with CSOs at year end
92	64	331

Table 16 - Children and young people with Child Protection Orders



Table 17 - Interim Orders made

Interim Orders	Children
411	93

Table 18a - Proof applications determined



Table 18b - Children and young people with appeals



Table 19 - Children and young people subject to non-disclosure orders at year end

ND CSO Children	ND interim order children	Total children
46	<5	47

Table 1 - Children and young people referred and referrals received by gender

	Female	Male	Total
Children	318	406	724
Referrals	572	688	1,260

Table 2 - Children and young people referred and referrals received by source of referral

		Court	Education	Health	Other	PF	Police	Relative	Reporter	Social Work	Total
C	hildren	<5	122	<5	9	<5	452	14	25	171	724
R	eferrals	<5	131	<5	9	5	888	14	29	178	1,260

Table 3 - Children and young people referred and referrals received by ground of referral

	а	b	С	d	е	f	g	h	j	k	1	m	n	o	N/A	Total
Children	189	127	31	32	81	102	10	<5	131	11	<5	116	30	109	<5	724
Referrals	196	138	34	32	88	112	10	<5	335	13	<5	239	43	118	<5	1,260

Table 4 - Children and young people referred and referrals received by age

	0	1	2	3	4	5	6	7	8	9	10	11	12	13	14	15	16+
Children	46	31	27	31	31	26	38	37	26	36	31	30	46	84	115	113	30
Referrals	52	35	31	39	34	29	47	40	31	44	40	36	67	160	212	250	113

Total
724
1,260

Table 5a - Children and young people referred by source and grounds of referral

	а	b	С	d	е	f	g	h	j	k	1	m	n	o	N/A	Total
Court	<5	0	0	0	<5	0	0	0	0	0	0	0	0	0	0	<5
Education	11	<5	0	0	0	<5	0	0	0	<5	0	10	5	97	0	122
Health	<5	0	0	0	0	0	0	0	0	0	0	<5	0	0	0	<5
Other	<5	<5	0	0	0	<5	<5	0	0	0	0	0	0	0	0	9
PF	0	0	0	0	0	0	0	0	<5	0	0	0	<5	0	0	<5
Police	75	86	17	21	58	48	6	<5	131	9	<5	101	20	5	<5	452
Relative	6	<5	<5	0	5	<5	0	0	0	0	0	<5	<5	0	0	14
Reporter	0	5	<5	0	<5	11	0	0	0	<5	0	<5	<5	<5	0	25
Social Work	95	39	14	11	18	40	<5	<5	0	0	0	7	<5	5	<5	171
Total	189	127	31	32	81	102	10	<5	131	11	<5	116	30	109	<5	724

Table 5b - Referrals received by source and grounds of referral

	а	b	С	d	е	f	g	h	j	k	1	m	n	o	N/A	Total
Court	<5	0	0	0	<5	0	0	0	0	0	0	0	0	0	0	<5
Education	11	<5	0	0	0	<5	0	0	0	<5	0	10	5	105	0	131
Health	<5	0	0	0	0	0	0	0	0	0	0	<5	0	0	0	<5
Other	<5	<5	0	0	0	<5	<5	0	0	0	0	0	0	0	0	9
PF	0	0	0	0	0	0	0	0	5	0	0	0	<5	0	0	5
Police	75	90	18	21	61	51	6	<5	330	11	<5	213	31	5	<5	888
Relative	6	<5	<5	0	5	<5	0	0	0	0	0	<5	<5	0	0	14
Reporter	0	5	<5	0	<5	11	0	0	0	<5	0	5	<5	<5	0	29
Social Work	96	39	14	11	18	44	<5	<5	0	0	0	7	<5	6	<5	178
Total	196	138	34	32	88	112	10	<5	335	13	<5	239	43	118	<5	1,260

Table 6a - Children and young people referred by source and age

	0	1	2	3	4	5	6	7	8	9	10	11	12	13	14	15	16+	Total
Court	<5	0	0	0	0	0	0	0	0	0	0	0	0	0	0	0	0	<5
Education	0	0	0	<5	0	<5	<5	<5	0	<5	<5	<5	13	26	50	16	<5	122
Health	0	0	0	0	0	0	<5	0	0	0	<5	0	<5	0	0	0	0	<5
Other	<5	<5	<5	<5	0	0	0	<5	0	0	0	<5	<5	<5	0	0	0	9
PF	0	0	0	0	0	0	0	0	0	0	0	0	0	0	<5	<5	<5	<5
Police	18	15	19	16	22	14	25	21	19	24	21	18	22	49	63	91	29	452
Relative	0	0	<5	<5	<5	<5	0	<5	0	<5	0	<5	0	<5	<5	<5	0	14
Reporter	0	<5	<5	<5	<5	<5	<5	<5	0	<5	0	<5	0	<5	<5	<5	<5	25
Social Work	30	16	8	13	9	7	11	12	9	10	6	6	10	10	6	9	<5	171
Total	46	31	27	31	31	26	38	37	26	36	31	30	46	84	115	113	30	724

Table 6b – Referrals received by age and source of referral

	0	1	2	3	4	5	6	7	8	9	10	11	12	13	14	15	16+	Total
Court	<5	0	0	0	0	0	0	0	0	0	0	0	0	0	0	0	0	<5
Education	0	0	0	<5	0	<5	<5	<5	0	<5	<5	<5	15	27	52	17	<5	131
Health	0	0	0	0	0	0	<5	0	0	0	<5	0	<5	0	0	0	0	<5
Other	<5	<5	<5	<5	0	0	0	<5	0	0	0	<5	<5	<5	0	0	0	9
PF	0	0	0	0	0	0	0	0	0	0	0	0	0	0	<5	<5	<5	5
Police	19	16	20	18	23	15	29	22	22	28	27	22	39	118	146	217	107	888
Relative	0	0	<5	<5	<5	<5	0	<5	0	<5	0	<5	0	<5	<5	<5	0	14
Reporter	0	<5	<5	5	<5	<5	5	<5	0	<5	0	<5	0	<5	<5	<5	<5	29
Social Work	30	16	8	13	9	9	11	12	9	10	8	6	10	10	<10	9	<5	178
Total	52	35	31	39	34	29	47	40	31	44	40	36	67	160	212	250	113	1,260

Table 7a - Children and young people referred by age and grounds of referral

	0	1	2	3	4	5	6	7	8	9	10	11	12	13	14	15	16+	Total
а	29	17	16	15	10	8	15	14	7	13	8	9	10	10	<5	5	0	189
b	12	6	5	8	7	6	18	9	8	6	5	5	7	11	10	<5	<5	127
С	<5	<5	<5	0	<5	<5	<5	<5	<5	<5	<5	<5	<5	0	<5	<5	<5	3′
d	<5	<5	<5	<5	<5	<5	<5	<5	<5	5	<5	<5	<5	<5	0	<5	0	32
е	5	8	5	7	5	5	5	7	6	<5	5	<5	5	5	7	<5	<5	81
f	12	6	7	9	11	5	<5	8	5	5	<5	5	5	5	6	6	0	102
g	<5	<5	0	<5	<5	0	<5	<5	0	<5	0	0	0	<5	0	<5	0	10
h	0	0	0	0	0	0	0	0	0	0	0	0	0	0	0	<5	<5	</td
j	0	0	0	0	0	0	0	0	<5	<5	<5	<5	9	19	33	56	24	13′
k	0	0	0	0	0	0	0	0	0	0	0	0	0	<5	<5	5	<5	11
T.	0	0	0	0	0	0	0	0	0	0	0	0	0	<5	<5	<5	<5	</td
m	0	0	0	0	<5	0	<5	0	<5	<5	<5	6	9	23	30	38	14	116
n	0	0	0	0	0	0	0	0	0	0	<5	<5	0	<5	13	10	<5	30
0	0	0	0	0	0	<5	<5	<5	0	<5	<5	<5	12	28	48	14	0	109
N/A	0	0	0	0	0	0	0	0	0	0	0	0	0	0	<5	0	<5	<{
Total	46	31	27	31	31	26	38	37	26	36	31	30	46	84	115	113	30	724

Table 7b - Referrals received by age and grounds of referral

	0	1	2	3	4	5	6	7	8	9	10	11	12	13	14	15	16+	Total
а	31	17	17	15	10	8	16	14	8	14	8	9	10	10	<5	<10	0	196
b	13	7	6	8	7	7	20	9	9	6	6	6	7	12	10	<5	<5	138
С	5	5	<5	0	<5	<5	<5	<5	<5	<5	<5	<5	<5	0	<5	<5	<5	34
d	<5	<5	<5	<5	<5	<5	<5	<5	<5	5	<5	<5	<5	<5	0	<5	0	32
е	6	9	6	7	5	5	5	7	6	<5	5	<5	5	5	8	<5	<5	88
f	12	7	7	9	12	7	5	9	5	5	5	5	6	6	6	6	0	112
g	<5	<5	0	<5	<5	0	<5	<5	0	<5	0	0	0	<5	0	<5	0	10
h	0	0	0	0	0	0	0	0	0	0	0	0	0	0	0	<5	<5	<5
j	0	0	0	0	0	0	0	0	<5	<5	<5	6	18	47	77	112	70	335
k	0	0	0	0	0	0	0	0	0	0	0	0	0	<5	<5	5	<5	13
1	0	0	0	0	0	0	0	0	0	0	0	0	0	<5	<5	<5	<5	<10
m	0	0	0	0	<5	0	<5	0	<5	6	<5	6	11	51	41	84	33	239
n	0	0	0	0	0	0	0	0	0	0	6	<5	0	5	16	13	<5	43
0	0	0	0	0	0	<5	<5	<5	0	<5	<5	<5	14	29	50	15	0	118
N/A	0	0	0	0	0	0	0	0	0	0	0	0	0	0	<5	0	<5	<5
Total	52	35	31	39	34	29	47	40	31	44	40	36	67	160	212	250	113	1,260

Table 8 – Children and young people referred and referrals received by referral type

	Non-Offence	Offence	Total
Children	651	131	72
Referrals	921	339	1,26

Table 9a - Children and young people referred by gender and grounds of referral

	а	b	С	d	е	f	g	h	j	k	1	m	n	o	N/A	Total
Female	95	63	19	18	47	49	<5	0	31	5	<5	45	13	53	0	318
Male	94	64	12	14	34	53	7	<5	100	6	<5	71	17	56	<5	406
Total	189	127	31	32	81	102	10	<5	131	11	<5	116	30	109	<5	724

724

1,260

Table 9b - Referrals received by gender and grounds of referral

	а	b	С	d	е	f	g	h	j	k	1	m	n	o	N/A	Total
Female	101	68	22	18	51	54	<5	0	93	7	<5	130	17	59	0	572
Male	95	70	12	14	37	58	7	<5	242	6	<5	109	26	59	<5	688
Total	196	138	34	32	88	112	10	<5	335	13	<5	239	43	118	<5	1,260

Table 10a - Children and young people referred by gender and age

	0	1	2	3	4	5	6	7	8	9	10	11	12	13	14	15	16+	Total
Female	24	18	16	16	11	13	20	11	12	17	13	13	18	34	54	39	11	318
Male	22	13	11	15	20	13	18	26	14	19	18	17	28	50	61	74	19	406
Total	46	31	27	31	31	26	38	37	26	36	31	30	46	84	115	113	30	724

Table 10b - Referrals received by gender and age

	0	1	2	3	4	5	6	7	8	9	10	11	12	13	14	15	16+	Total
Female	30	19	18	21	12	15	26	12	17	20	14	14	30	84	87	91	62	572
Male	22	16	13	18	22	14	21	28	14	24	26	22	37	76	125	159	51	688
Total	52	35	31	39	34	29	47	40	31	44	40	36	67	160	212	250	113	1,260

Table 11 - Joint reports received (not in custody)

Referrals	Children
121	56

Table 12 - Children and young people and referrals with reporter's decisions by decision

Online Statistics (LA)

	Arrange a Children's Hearing (on new grounds)	No Hearing - diversion to other measures	No Hearing - family have taken action	No Hearing - insufficient evidence to proceed	No Hearing - measures already in place	No Hearing - refer to local authority	No indication of a need for compulsory measures
Children	194	<5	48	69	143	217	143
Referrals	288	<5	50	75	465	260	167

Total
692
1,273

Table 13 - Children's hearings and pre hearing panels held

Hearing	PHP
1,661	203

Table 14 - Children and young people with Children's Hearings' decisions

Accepted/ Established - Discharged	Compulsory Supervision Order Made	Considered in Review Disposal	Denied - Discharged	,	Total
25	139	14	<5		174

Table 15 - Compulsory Supervision Orders

Children with CSOs made	Children with CSOs terminated	Children with CSOs at year end
139	159	457

Table 16 - Children and young people with Child Protection Orders



Table 17 - Interim Orders made

Interim Orders	Children
605	136

Table 18a - Proof applications determined

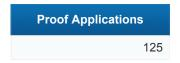


Table 18b - Children and young people with appeals



Table 19 - Children and young people subject to non-disclosure orders at year end

ND CSO Children	ND interim order children	Total children
51	11	60

256 549

Table 1 - Children and young people referred and referrals received by gender

	Female	Male	
Children	103	153	
Referrals	205	344	

Tot	tal
	256
	549

Table 2 - Children and young people referred and referrals received by source of referral

	Court	Education	Health	Other	Police	Relative	Reporter	Social Work	Total
Children	<5	43	10	<5	156	<5	<5	71	256
Referrals	<5	47	11	<5	404	<5	<5	77	549

Table 3 - Children and young people referred and referrals received by ground of referral

		а	b	С	d	е	f	g	j	k	I	m	n	o	Total
C	Children	89	30	9	<5	15	21	<5	80	7	7	35	31	36	256
F	Referrals	97	33	9	<5	15	24	<5	209	8	8	57	49	41	549

Table 4 - Children and young people referred and referrals received by age

	0	1	2	3	4	5	6	7	8	9	10	11	12	13	14	15	16+
Children	14	7	10	11	8	9	8	9	9	12	20	11	17	33	43	51	16
Referrals	20	8	18	15	8	10	10	9	9	19	27	17	25	85	101	115	53

Total
256
549

Table 5a - Children and young people referred by source and grounds of referral

	а	b	С	d	е	f	g	j	k	1	m	n	o	Total
Court	<5	0	0	0	0	0	0	0	0	0	0	0	0	<5
Education	<5	<5	0	0	0	0	0	0	0	0	<5	<5	36	43
Health	<5	0	0	0	0	0	0	0	<5	<5	<5	0	0	10
Other	<5	0	0	0	0	0	0	0	0	0	0	0	0	<5
Police	30	25	<5	<5	13	15	<5	80	<5	5	27	27	0	156
Relative	<5	0	0	0	0	0	0	0	0	0	0	0	0	<5
Reporter	<5	0	0	0	0	0	0	0	<5	0	0	<5	0	<5
Social Work	50	<5	6	<5	<5	8	<5	0	0	0	<5	<5	<5	71
Total	89	30	9	<5	15	21	<5	80	7	7	35	31	36	256

Table 5b - Referrals received by source and grounds of referral

	а	b	С	d	е	f	g	j	k	1	m	n	o	Total
Court	<5	0	0	0	0	0	0	0	0	0	0	0	0	<5
Education	<5	<5	0	0	0	0	0	0	0	0	<5	<5	<45	47
Health	<5	0	0	0	0	0	0	0	<5	<5	<5	0	0	11
Other	<5	0	0	0	0	0	0	0	0	0	0	0	0	<5
Police	33	28	<5	<5	13	15	<5	209	<5	6	46	44	0	404
Relative	<5	0	0	0	0	0	0	0	0	0	0	0	0	<5
Reporter	<5	0	0	0	0	0	0	0	<5	0	0	<5	0	<5
Social Work	51	<5	6	<5	<5	9	<5	0	0	0	<5	<5	<5	77
Total	97	33	9	<5	15	24	<5	209	8	8	57	49	41	549

Table 6a - Children and young people referred by source and age

	0	1	2	3	4	5	6	7	8	9	10	11	12	13	14	15	16+	Total
Court	<5	0	<5	<5	0	0	0	0	0	0	0	0	0	0	0	0	0	<5
Education	0	0	0	0	0	<5	<5	<5	<5	0	<5	<5	<5	10	7	13	0	43
Health	<5	0	<5	0	0	0	0	0	0	0	0	0	<5	0	<5	<5	0	10
Other	0	0	0	0	<5	0	0	0	0	0	0	0	0	0	0	0	0	<5
Police	<5	<5	6	5	<5	<5	<5	<5	5	9	9	6	12	23	32	38	16	156
Relative	0	<5	0	<5	0	0	0	0	0	0	0	0	0	0	0	0	0	<5
Reporter	0	0	0	0	0	0	0	0	0	0	<5	0	0	0	<5	<5	0	<5
Social Work	12	<5	5	7	<5	5	5	<5	<5	<5	8	<5	0	5	<5	<5	0	71
Total	14	7	10	11	8	9	8	9	9	12	20	11	17	33	43	51	16	256

Table 6b – Referrals received by age and source of referral

	0	1	2	3	4	5	6	7	8	9	10	11	12	13	14	15	16+	Total
Court	<5	0	<5	<5	0	0	0	0	0	0	0	0	0	0	0	0	0	<5
Education	0	0	0	0	0	<5	<5	<5	<5	0	<5	<5	<10	11	8	13	0	47
Health	<5	0	<5	0	0	0	0	0	0	0	0	0	<5	0	<5	5	0	11
Other	0	0	0	0	<5	0	0	0	0	0	0	0	0	0	0	0	0	<5
Police	5	<5	10	6	<5	<5	<5	<5	5	15	15	10	19	68	85	95	53	404
Relative	0	<5	0	<5	0	0	0	0	0	0	0	0	0	0	0	0	0	<5
Reporter	0	0	0	0	0	0	0	0	0	0	<5	0	0	0	<5	<5	0	<5
Social Work	13	<5	5	7	<5	6	5	<5	<5	<5	8	<5	0	6	<5	<5	0	77
Total	20	8	18	15	8	10	10	9	9	19	27	17	25	85	101	115	53	549

Table 7a - Children and young people referred by age and grounds of referral

	0	1	2	3	4	5	6	7	8	9	10	11	12	13	14	15	16+	Total
а	12	<5	9	7	6	8	<5	<5	<5	<5	11	<5	<5	6	5	<5	<5	89
b	<5	<5	<5	<5	0	0	0	<5	<5	<5	5	<5	<5	<5	<5	<5	0	30
C	0	0	0	<5	0	<5	<5	<5	0	0	<5	<5	0	0	0	<5	0	9
d	0	0	<5	0	<5	0	<5	0	0	<5	0	0	0	0	0	0	0	<5
е	<5	0	0	<5	<5	0	0	0	0	0	<5	<5	<5	<5	<5	<5	0	15
f	<5	<5	<5	<5	<5	0	<5	<5	<5	<5	0	0	0	0	0	0	0	21
g	0	0	0	0	0	0	0	0	<5	<5	0	0	0	0	0	0	0	<5
j	0	0	0	0	0	0	0	0	0	<5	<5	<5	8	19	21	30	11	80
k	0	0	0	0	0	0	0	0	0	0	0	0	0	<5	<5	<5	<5	7
1	0	0	0	0	0	0	0	0	0	0	0	0	0	0	<5	<5	<5	7
m	0	0	0	0	0	0	0	0	0	<5	<5	<5	<5	6	9	11	6	35
n	0	0	0	0	0	0	0	0	0	<5	<5	<5	<5	8	7	7	6	31
0	0	0	0	0	0	0	<5	<5	<5	0	<5	<5	<5	11	5	11	0	36
Total	14	7	10	11	8	9	8	9	9	12	20	11	17	33	43	51	16	256

Table 7b - Referrals received by age and grounds of referral

	0	1	2	3	4	5	6	7	8	9	10	11	12	13	14	15	16+	Total
а	15	<5	11	9	6	8	<5	<5	<5	<5	11	<5	<5	6	5	<5	<5	97
b	<5	<5	<5	<5	0	0	0	<5	<5	<5	5	<5	<5	<5	<5	<5	0	33
С	0	0	0	<5	0	<5	<5	<5	0	0	<5	<5	0	0	0	<5	0	9
d	0	0	<5	0	<5	0	<5	0	0	<5	0	0	0	0	0	0	0	<10
е	<5	0	0	<5	<5	0	0	0	0	0	<5	<5	<5	<5	<5	<5	0	15
f	<5	<5	<5	<5	<5	0	<5	<5	<5	<5	0	0	0	0	0	0	0	24
g	0	0	0	0	0	0	0	0	<5	<5	0	0	0	0	0	0	0	<5
j	0	0	0	0	0	0	0	0	0	5	<5	<5	12	39	49	72	26	209
k	0	0	0	0	0	0	0	0	0	0	0	0	0	<5	<5	<5	<5	8
1	0	0	0	0	0	0	0	0	0	0	0	0	0	0	<5	<5	5	8
m	0	0	0	0	0	0	0	0	0	<5	<5	<5	<5	7	20	14	10	57
n	0	0	0	0	0	0	0	0	0	<5	<5	<5	<5	15	11	7	10	49
0	0	0	0	0	0	0	<5	<5	<5	0	<5	<5	5	12	6	11	0	41
Total	20	8	18	15	8	10	10	9	9	19	27	17	25	85	101	115	53	549

Table 8 – Children and young people referred and referrals received by referral type

	Non-Offence	Offence	Total
Children	214	80	256
Referrals	340	209	549

Table 9a - Children and young people referred by gender and grounds of referral

	а	b	С	d	е	f	g	j	k	1	m	n	o	Total
Female	39	16	<5	<5	10	10	<5	23	<5	<5	14	10	17	103
Male	50	14	5	<5	5	11	0	57	5	5	21	21	19	153
Total	89	30	9	<5	15	21	<5	80	7	7	35	31	36	256

Table 9b - Referrals received by gender and grounds of referral

	а	b	С	d	е	f	g	j	k	1	m	n	o	Total
Female	43	17	<5	<5	10	11	<5	49	<5	<5	30	19	19	205
Male	54	16	5	<5	5	13	0	160	6	6	27	30	22	344
Total	97	33	9	<5	15	24	<5	209	8	8	57	49	41	549

Table 10a - Children and young people referred by gender and age

	0	1	2	3	4	5	6	7	8	9	10	11	12	13	14	15	16+	Total
Female	6	5	<5	<5	<5	<5	<5	7	5	<5	<5	<5	<5	8	22	25	5	103
Male	8	<5	6	7	5	7	5	<5	<5	8	17	9	13	25	21	26	11	153
Total	14	7	10	11	8	9	8	9	9	12	20	11	17	33	43	51	16	256

Table 10b - Referrals received by gender and age

	0	1	2	3	4	5	6	7	8	9	10	11	12	13	14	15	16+	Total
Female	10	5	6	8	<5	<5	<5	7	5	<5	<5	<5	8	27	47	48	14	205
Male	10	<5	12	7	5	8	6	<5	<5	15	24	13	17	58	54	67	39	344
Total	20	8	18	15	8	10	10	9	9	19	27	17	25	85	101	115	53	549

Table 11 - Joint reports received (not in custody)

Referrals	Children	
73	26	6

Total

291 654

Table 12 - Children and young people and referrals with reporter's decisions by decision

	Arrange a Children's Hearing (on new grounds)	No Hearing - diversion to other measures	No Hearing - family have taken action	No Hearing - insufficient evidence to proceed	No Hearing - measures already in place	No Hearing - refer to local authority	No indication of a need for compulsory measures
Children	71	<5	14	37	66	89	99
Referrals	117	<5	15	41	223	133	132

Table 13 - Children's hearings and pre hearing panels held

Hearing	PHP
483	45

Table 14 - Children and young people with Children's Hearings' decisions

Accepted/ Established - Discharged		Compulsory Supervision Order Made	Considered in Review Disposal	Denied - Discharged	Total
	6	42	<5	7	52

Table 15 - Compulsory Supervision Orders

Children with CSOs made	Children with CSOs terminated	Children with CSOs at year end
42	53	162

Table 16 - Children and young people with Child Protection Orders




Table 17 - Interim Orders made

Interim Orders	Children
162	41

Table 18a - Proof applications determined




Table 18b - Children and young people with appeals



Table 19 - Children and young people subject to non-disclosure orders at year end

ND CSO Children	ND interim order children	Total children
13	0	13

Table 1 - Children and young people referred and referrals received by gender

	Female	Male	Total
Children	146	177	323
Referrals	179	253	432

Table 2 - Children and young people referred and referrals received by source of referral

	Court	Education	Other	PF	Police	Relative	Reporter	Social Work	Total
Children	<5	11	<5	<5	194	13	<5	105	323
Referrals	<5	11	<5	<5	289	13	<5	108	432

Table 3 - Children and young people referred and referrals received by ground of referral

	а	b	С	d	е	f	g	h	j	k	1	m	n	0	N/A	Total
Children	134	88	7	20	46	29	<5	<5	44	<5	<5	23	17	15	<5	323
Referrals	136	90	7	20	50	29	<5	<5	101	<5	<5	31	25	16	<5	432

Table 4 - Children and young people referred and referrals received by age

	0	1	2	3	4	5	6	7	8	9	10	11	12	13	14	15	16+	Total
Children	21	17	12	16	16	23	16	11	21	15	18	16	23	35	33	32	6	323
Referrals	23	18	12	16	16	23	16	12	22	15	19	17	33	46	62	67	15	432

Table 5a - Children and young people referred by source and grounds of referral

	а	b	С	d	е	f	g	h	j	k	1	m	n	o	N/A	Total
Court	<5	0	0	0	0	0	<5	0	0	0	0	0	0	0	0	<5
Education	<5	0	0	0	0	0	0	0	0	0	0	<5	0	8	0	11
Other	<5	0	0	0	0	<5	0	0	0	0	0	0	0	0	0	<5
PF	0	<5	0	0	0	0	0	0	0	0	0	0	0	0	0	<5
Police	37	64	5	11	40	<5	<5	0	44	<5	<5	20	13	<5	0	194
Relative	6	<5	0	0	0	5	0	0	0	0	0	0	<5	0	<5	13
Reporter	<5	<5	0	<5	0	<5	<5	0	0	0	0	0	0	0	0	<5
Social Work	86	18	<5	8	6	19	0	<5	0	0	0	<5	<5	7	0	105
Total	134	88	7	20	46	29	<5	<5	44	<5	<5	23	17	15	<5	323

Table 5b - Referrals received by source and grounds of referral

	а	b	С	d	е	f	g	h	j	k	1	m	n	o	N/A	Total
Court	<5	0	0	0	0	0	<5	0	0	0	0	0	0	0	0	<5
Education	<5	0	0	0	0	0	0	0	0	0	0	<5	0	8	0	11
Other	<5	0	0	0	0	<5	0	0	0	0	0	0	0	0	0	<5
PF	0	<5	0	0	0	0	0	0	0	0	0	0	0	0	0	<5
Police	37	64	5	11	44	<5	<5	0	101	<5	<5	26	19	<5	0	289
Relative	6	<5	0	0	0	5	0	0	0	0	0	0	<5	0	<5	13
Reporter	<5	<5	0	<5	0	<5	<5	0	0	0	0	0	0	0	0	<5
Social Work	88	18	<5	<10	6	19	0	<5	0	0	0	<5	<5	<10	0	108
Total	136	90	7	20	50	29	<5	<5	101	<5	<5	31	25	16	<5	432

Table 6a - Children and young people referred by source and age

	0	1	2	3	4	5	6	7	8	9	10	11	12	13	14	15	16+	Total
Court	0	0	0	0	0	<5	0	0	0	0	0	0	0	0	0	0	0	<5
Education	0	0	0	0	0	<5	0	0	0	0	0	0	<5	<5	<5	<5	0	11
Other	0	0	0	0	0	0	0	0	<5	0	0	0	0	0	0	0	0	<5
PF	0	<5	0	0	0	0	0	0	0	0	<5	<5	0	0	<5	0	0	<5
Police	<5	10	<5	13	7	10	13	8	10	7	<5	13	14	29	25	26	6	194
Relative	0	0	<5	<5	<5	<5	0	0	<5	<5	<5	<5	0	<5	<5	0	0	13
Reporter	0	0	<5	0	0	0	0	0	0	0	<5	<5	0	0	0	0	0	<5
Social Work	17	7	6	<5	8	9	<5	<5	8	7	11	<5	8	<5	5	7	0	105
Total	21	17	12	16	16	23	16	11	21	15	18	16	23	35	33	32	6	323

Table 6b – Referrals received by age and source of referral

	0	1	2	3	4	5	6	7	8	9	10	11	12	13	14	15	16+	Total
Court	0	0	0	0	0	<5	0	0	0	0	0	0	0	0	0	0	0	<5
Education	0	0	0	0	0	<5	0	0	0	0	0	0	<5	<5	<5	<5	0	11
Other	0	0	0	0	0	0	0	0	<5	0	0	0	0	0	0	0	0	<5
PF	0	<5	0	0	0	0	0	0	0	0	<5	<5	0	0	<5	0	0	<10
Police	<5	10	<5	13	<10	10	13	9	11	<10	<5	13	22	38	52	58	15	289
Relative	0	0	<5	<5	<5	<5	0	0	<5	<5	<5	<5	0	<5	<5	0	0	13
Reporter	0	0	<5	0	0	0	0	0	0	0	<5	<5	0	0	0	0	0	<5
Social Work	19	<10	6	<5	8	9	<5	<5	8	7	11	<5	8	<5	5	7	0	108
Total	23	18	12	16	16	23	16	12	22	15	19	17	33	46	62	67	15	432

Table 7a - Children and young people referred by age and grounds of referral

	0	1	2	3	4	5	6	7	8	9	10	11	12	13	14	15	16+	Total
а	17	13	7	8	9	15	8	5	10	8	11	<5	6	<5	5	5	0	134
b	<5	5	5	6	8	5	9	<5	7	<5	6	10	<5	6	5	5	0	88
С	<5	0	<5	<5	0	0	<5	0	0	0	0	0	<5	0	0	<5	0	7
d	0	0	<5	<5	<5	<5	<5	<5	<5	<5	<5	<5	<5	<5	<5	0	0	20
е	<5	<5	0	6	<5	<5	<5	<5	5	<5	<5	0	<5	8	<5	5	0	46
f	7	<5	<5	<5	<5	<5	<5	0	<5	<5	<5	0	<5	<5	<5	<5	0	29
g	0	<5	0	0	0	<5	0	0	0	<5	<5	0	0	0	0	0	0	<5
h	0	0	0	0	0	0	0	0	0	0	0	0	0	0	<5	<5	0	<5
j	0	0	0	0	0	0	0	0	0	0	<5	0	<5	11	11	16	<5	44
k	0	0	0	0	0	0	0	0	0	0	0	0	0	0	0	<5	0	<5
ı	0	0	0	0	0	0	0	0	0	0	0	0	0	<5	0	0	<5	<5
m	0	0	0	0	0	0	<5	0	0	<5	0	<5	<5	<5	7	5	<5	23
n	0	0	0	0	0	0	0	0	0	0	<5	<5	<5	<5	8	<5	<5	17
0	0	0	0	0	0	<5	0	0	0	<5	<5	0	<5	<5	<5	<5	0	15
N/A	0	0	0	0	0	0	0	0	0	<5	<5	0	0	0	0	0	0	<5
Total	21	17	12	16	16	23	16	11	21	15	18	16	23	35	33	32	6	323

Table 7b - Referrals received by age and grounds of referral

	0	1	2	3	4	5	6	7	8	9	10	11	12	13	14	15	16+	Total
a	19	13	7	8	9	15	8	5	10	8	11	<5	6	<5	5	5	0	136
b	<5	6	5	6	8	5	9	<5	7	<5	6	11	<5	6	5	5	0	90
С	<5	0	<5	<5	0	0	<5	0	0	0	0	0	<5	0	0	<5	0	7
d	0	0	<5	<5	<5	<5	<5	<5	<5	<5	<5	<5	<5	<5	<5	0	0	20
е	<5	<5	0	6	<5	<5	<5	<5	6	<5	<5	0	<5	9	5	5	0	50
f	7	<5	<5	<5	<5	<5	<5	0	<5	<5	<5	0	<5	<5	<5	<5	0	29
g	0	<5	0	0	0	<5	0	0	0	<5	<5	0	0	0	0	0	0	<10
h	0	0	0	0	0	0	0	0	0	0	0	0	0	0	<5	<5	0	<5
j	0	0	0	0	0	0	0	0	0	0	<5	0	11	14	24	40	<15	101
k	0	0	0	0	0	0	0	0	0	0	0	0	0	0	0	<5	0	<5
T	0	0	0	0	0	0	0	0	0	0	0	0	0	<5	0	0	<5	<5
m	0	0	0	0	0	0	<5	0	0	<5	0	<5	<5	5	10	7	<5	31
n	0	0	0	0	0	0	0	0	0	0	<5	<5	<5	5	11	<5	<5	25
0	0	0	0	0	0	<5	0	0	0	<5	<5	0	<5	<5	<5	<5	0	16
N/A	0	0	0	0	0	0	0	0	0	<5	<5	0	0	0	0	0	0	<5
Total	23	18	12	16	16	23	16	12	22	15	19	17	33	46	62	67	15	432

Table 8 – Children and young people referred and referrals received by referral type

	Non-Offence	Offence	Total
Children	293	41	323
Referrals	335	97	432

Table 9a - Children and young people referred by gender and grounds of referral

	а	b	С	d	е	f	g	h	j	k	1	m	n	0	N/A	Total
Female	63	38	<5	12	23	15	<5	<5	10	0	<5	11	10	8	<5	146
Male	71	50	<5	8	23	14	<5	<5	34	<5	<5	12	7	7	<5	177
Total	134	88	7	20	46	29	<5	<5	44	<5	<5	23	17	15	<5	323

Table 9b - Referrals received by gender and grounds of referral

	а	b	С	d	е	f	g	h	j	k	ı	m	n	o	N/A	Total
Female	64	38	<5	12	24	15	<5	<5	19	0	<5	12	15	9	<5	179
Male	72	52	<5	8	26	14	<5	<5	82	<5	<5	19	10	7	<5	253
Total	136	90	7	20	50	29	<5	<5	101	<5	<5	31	25	16	<5	432

Table 10a - Children and young people referred by gender and age

	0	1	2	3	4	5	6	7	8	9	10	11	12	13	14	15	16+	Total
Female	12	10	5	10	7	12	6	<5	8	6	5	6	8	24	14	14	<5	146
Male	9	7	7	6	9	11	10	9	13	9	13	10	15	11	19	18	<5	177
Total	21	17	12	16	16	23	16	11	21	15	18	16	23	35	33	32	6	323

Table 10b - Referrals received by gender and age

	0	1	2	3	4	5	6	7	8	9	10	11	12	13	14	15	16+	Total
Female	13	10	5	10	7	12	6	<5	8	6	5	6	10	32	25	20	<5	179
Male	10	8	7	6	9	11	10	10	14	9	14	11	23	14	37	47	13	253
Total	23	18	12	16	16	23	16	12	22	15	19	17	33	46	62	67	15	432

Table 11 - Joint reports received (not in custody)

Referrals	Children
70	28

Table 12 - Children and young people and referrals with reporter's decisions by decision

	Arrange a Children's Hearing (on new grounds)	No Hearing - diversion to other measures	No Hearing - family have taken action	No Hearing - insufficient evidence to proceed	No Hearing - measures already in place	No Hearing - refer to local authority	No indication of a need for compulsory measures
Children	66	5	15	54	35	96	94
Referrals	71	6	15	57	121	121	106

Total
335
495

Table 13 - Children's hearings and pre hearing panels held

Hearing	PHP
677	47

Table 14 - Children and young people with Children's Hearings' decisions

Accepted/ Established - Discharged	Compulsory Supervision Order Made	Denied - Discharged	Total
<5	58	<5	60

Table 15 - Compulsory Supervision Orders

Children with CSOs made	Children with CSOs terminated	Children with CSOs at year end
58	113	220

Table 16 - Children and young people with Child Protection Orders



Table 17 - Interim Orders made

Interim Orders	Children
124	45

Table 18a - Proof applications determined




Table 18b - Children and young people with appeals



Table 19 - Children and young people subject to non-disclosure orders at year end

ND CSO Children	ND interim order children	Total children
25	<5	28

Table 1 - Children and young people referred and referrals received by gender

	Female	Male	
Children	260	337	
Referrals	515	765	

Total	
	597
1,	280

Table 2 - Children and young people referred and referrals received by source of referral

	Court	Education	Health	Other	Police	Relative	Reporter	Social Work	Total
Children	22	49	19	6	417	13	<5	164	597
Referrals	24	59	19	<10	975	16	<5	180	1,280

Table 3 - Children and young people referred and referrals received by ground of referral

	а	b	С	d	е	f	g	h	j	k	I	m	n	o	Total
Children	227	40	19	7	104	117	<5	<5	105	<5	9	112	61	45	597
Referrals	289	41	19	7	124	146	<5	<5	216	5	9	319	110	59	1,280

Table 4 - Children and young people referred and referrals received by age

	0	1	2	3	4	5	6	7	8	9	10	11	12	13	14	15	16+
Children	50	33	24	24	29	35	28	25	28	23	29	44	45	63	84	82	16
Referrals	64	44	34	34	36	45	45	37	41	33	61	58	92	191	202	228	35

Total
597
1,280

Table 5a - Children and young people referred by source and grounds of referral

	а	b	С	d	е	f	g	h	j	k	1	m	n	o	Total
Court	15	<5	5	<5	0	<5	0	0	0	0	0	<5	0	0	22
Education	5	0	0	0	0	0	0	0	0	0	0	7	5	37	49
Health	12	<5	0	0	<5	<5	0	0	0	0	0	<5	<5	<5	19
Other	<5	0	0	0	0	<5	0	0	0	0	0	<5	0	<5	6
Police	90	30	8	<5	97	76	<5	<5	105	<5	9	103	49	<5	417
Relative	11	0	0	0	0	<5	0	0	0	0	0	0	<5	0	13
Reporter	0	0	0	0	0	0	0	0	0	0	0	<5	0	0	<5
Social Work	121	7	6	<5	5	43	0	0	<5	0	0	5	7	8	164
Total	227	40	19	7	104	117	<5	<5	105	<5	9	112	61	45	597

Table 5b - Referrals received by source and grounds of referral

	а	b	С	d	е	f	g	h	j	k	ı	m	n	o	Total
Court	16	<5	5	<5	0	<5	0	0	0	0	0	<5	0	0	24
Education	<10	0	0	0	0	0	0	0	0	0	0	7	5	47	59
Health	12	<5	0	0	<5	<5	0	0	0	0	0	<5	<5	<5	19
Other	<5	0	0	0	0	<5	0	0	0	0	0	<5	0	<5	<10
Police	119	31	8	<5	117	91	<5	<5	<220	5	9	301	92	<5	975
Relative	12	0	0	0	0	<5	0	0	0	0	0	0	<5	0	16
Reporter	0	0	0	0	0	0	0	0	0	0	0	<5	0	0	<5
Social Work	124	7	6	<5	5	46	0	0	<5	0	0	6	7	8	180
Total	289	41	19	7	124	146	<5	<5	216	5	9	319	110	59	1,280

Table 6a - Children and young people referred by source and age

	0	1	2	3	4	5	6	7	8	9	10	11	12	13	14	15	16+	Total
Court	13	0	<5	<5	<5	<5	0	<5	0	0	<5	0	<5	<5	<5	0	0	22
Education	0	<5	0	0	0	<5	<5	0	<5	<5	<5	<5	7	10	17	6	0	49
Health	<5	<5	<5	<5	0	<5	0	0	<5	0	0	<5	<5	<5	<5	<5	0	19
Other	0	<5	0	0	0	0	<5	0	0	0	0	0	0	<5	<5	0	0	6
Police	13	17	14	14	19	25	17	19	18	20	19	30	34	52	61	74	16	417
Relative	0	0	0	0	<5	0	0	<5	0	<5	<5	<5	<5	<5	<5	<5	0	13
Reporter	0	0	0	0	0	0	0	0	0	0	0	0	0	0	0	0	<5	<5
Social Work	30	17	11	9	10	10	15	5	8	<5	9	12	10	6	9	<5	0	164
Total	50	33	24	24	29	35	28	25	28	23	29	44	45	63	84	82	16	597

Table 6b – Referrals received by age and source of referral

	0	1	2	3	4	5	6	7	8	9	10	11	12	13	14	15	16+	Total
Court	15	0	<5	<5	<5	<5	0	<5	0	0	<5	0	<5	<5	<5	0	0	24
Education	0	<5	0	0	0	<5	<5	0	<5	<5	<5	<5	7	12	19	8	0	59
Health	<5	<5	<5	<5	0	<5	0	0	<5	0	0	<5	<5	<5	<5	<5	0	19
Other	0	<5	0	0	0	0	<5	0	0	0	0	0	0	<5	<5	0	0	6
Police	<20	23	17	18	23	32	28	29	29	25	45	41	68	163	170	212	<35	975
Relative	0	0	0	0	<5	0	0	<5	0	<5	<5	<5	<5	<5	<5	<5	0	16
Reporter	0	0	0	0	0	0	0	0	0	0	0	0	0	0	0	0	<5	<5
Social Work	30	17	14	12	10	10	15	5	9	<5	10	12	11	9	8	<5	0	180
Total	64	44	34	34	36	45	45	37	41	33	61	58	92	191	202	228	35	1,280

Table 7a - Children and young people referred by age and grounds of referral

	0	1	2	3	4	5	6	7	8	9	10	11	12	13	14	15	16+	Total
а	40	20	19	15	14	15	15	12	13	9	15	18	12	6	7	5	0	227
b	<5	<5	0	<5	<5	<5	5	<5	<5	<5	<5	<5	<5	<5	<5	<5	0	40
С	5	<5	<5	<5	<5	0	0	<5	0	0	<5	<5	<5	<5	0	<5	<5	19
d	0	<5	<5	0	<5	<5	0	0	<5	0	0	0	0	<5	0	0	0	7
е	<5	<5	8	5	5	13	<5	8	6	6	<5	8	6	9	5	9	<5	104
f	15	11	6	8	12	10	10	6	8	8	10	<5	6	<5	<5	<5	<5	117
g	0	0	0	0	0	0	0	0	0	0	0	0	0	0	0	<5	0	<5
h	0	0	0	0	0	0	0	0	0	0	0	0	0	0	0	<5	0	<5
j	0	0	0	0	0	0	0	0	<5	<5	<5	5	12	23	31	33	8	105
k	0	0	0	0	0	0	0	0	0	0	0	0	0	<5	<5	<5	0	<5
1	0	0	0	0	0	0	0	0	0	0	0	0	0	<5	<5	<5	0	9
m	0	0	0	0	0	0	0	<5	<5	<5	<5	8	15	27	33	35	8	112
n	0	0	0	0	0	0	0	0	<5	0	<5	<5	6	16	16	17	0	61
0	0	0	0	0	0	0	<5	0	<5	<5	<5	<5	6	11	18	7	0	45
Total	50	33	24	24	29	35	28	25	28	23	29	44	45	63	84	82	16	597

Table 7b - Referrals received by age and grounds of referral

	0	1	2	3	4	5	6	7	8	9	10	11	12	13	14	15	16+	Total
а	45	26	23	20	16	18	22	17	15	12	19	20	16	7	7	6	0	289
b	<5	<5	0	<5	<5	<5	5	<5	<5	<5	<5	<5	<5	<5	<5	<5	0	41
С	5	<5	<5	<5	<5	0	0	<5	0	0	<5	<5	<5	<5	0	<5	<5	19
d	0	<5	<5	0	<5	<5	0	0	<5	0	0	0	0	<5	0	0	0	7
е	5	<5	9	6	6	16	5	8	8	6	<5	10	8	11	8	9	<5	124
f	18	14	6	9	12	10	14	7	8	10	11	5	9	<5	<5	<5	<5	146
g	0	0	0	0	0	0	0	0	0	0	0	0	0	0	0	<5	0	<5
h	0	0	0	0	0	0	0	0	0	0	0	0	0	0	0	<5	0	<5
j	0	0	0	0	0	0	0	0	<5	<5	10	6	22	51	60	53	12	216
k	0	0	0	0	0	0	0	0	0	0	0	0	0	<5	<5	<5	0	5
1	0	0	0	0	0	0	0	0	0	0	0	0	0	<5	<5	<5	0	9
m	0	0	0	0	0	0	0	<5	<5	<5	9	8	24	68	74	109	20	319
n	0	0	0	0	0	0	0	0	6	0	<5	<10	7	33	26	29	0	110
0	0	0	0	0	0	0	<5	0	<5	<5	<5	<5	6	13	22	10	0	59
Total	64	44	34	34	36	45	45	37	41	33	61	58	92	191	202	228	35	1,280

Table 8 – Children and young people referred and referrals received by referral type

	Non-Offence	Offence	Total
Children	542	108	597
Referrals	1,061	219	1,280

Table 9a - Children and young people referred by gender and grounds of referral

	а	b	С	d	е	f	g	h	j	k	1	m	n	o	Total
Female	96	20	9	5	53	55	<5	<5	30	<5	<5	45	28	24	260
Male	131	20	10	<5	51	62	0	0	75	<5	<10	67	33	21	337
Total	227	40	19	7	104	117	<5	<5	105	<5	9	112	61	45	597

Table 9b - Referrals received by gender and grounds of referral

	а	b	С	d	е	f	g	h	j	k	1	m	n	o	Total
Female	119	21	9	5	66	72	<5	<5	45	<5	<5	121	54	29	515
Male	170	20	10	<5	58	74	0	0	171	<5	<10	198	56	30	765
Total	289	41	19	7	124	146	<5	<5	216	5	9	319	110	59	1,280

Table 10a - Children and young people referred by gender and age

	0	1	2	3	4	5	6	7	8	9	10	11	12	13	14	15	16+	Total
Female	15	15	14	9	11	15	11	12	10	7	16	22	18	30	36	38	5	260
Male	35	18	10	15	18	20	17	13	18	16	13	22	27	33	48	44	11	337
Total	50	33	24	24	29	35	28	25	28	23	29	44	45	63	84	82	16	597

Table 10b - Referrals received by gender and age

	0	1	2	3	4	5	6	7	8	9	10	11	12	13	14	15	16+	Total
Female	17	17	20	12	14	20	17	18	14	11	25	28	41	72	76	94	19	515
Male	47	27	14	22	22	25	28	19	27	22	36	30	51	119	126	134	16	765
Total	64	44	34	34	36	45	45	37	41	33	61	58	92	191	202	228	35	1,280

Table 11 - Joint reports received (not in custody)

Referrals	Children
39	31

Table 12 - Children and young people and referrals with reporter's decisions by decision

	Arrange a Children's Hearing (on new grounds)	No Hearing - diversion to other measures	No Hearing - family have taken action	No Hearing - insufficient evidence to proceed	No Hearing - measures already in place	No Hearing - refer to local authority	No indication of a need for compulsory measures
Children	143	7	20	60	121	163	254
Referrals	242	16	38	69	439	225	338

Total
606
1,342

Table 13 - Children's hearings and pre hearing panels held

Hearing	PHP
1,142	200

Table 14 - Children and young people with Children's Hearings' decisions

Accepted/ Established - Discharged	Compulsory Supervision Order Made	Considered in Review Disposal	Denied - Discharged	Total
6	113	<5	7	125

Table 15 - Compulsory Supervision Orders

Children with CSOs made	Children with CSOs terminated	Children with CSOs at year end
113	115	320

Table 16 - Children and young people with Child Protection Orders



Table 17 - Interim Orders made

Interim Orders	Children
454	105

Table 18a - Proof applications determined




Table 18b - Children and young people with appeals



Table 19 - Children and young people subject to non-disclosure orders at year end

ND CSO Children	ND interim order children	Total children
15	<5	17

Annex 1: Grounds for referral in the Children's Hearing System - 2011 Act

The grounds for referral are a series of conditions that may exist in relation to a child as detailed in section 67(2) of the Children (Scotland) Act 2011.

- (a) [he]/[she] is likely to suffer unnecessarily or [his]/[her] health or development is likely to be seriously impaired, due to a lack of parental care.
- (b) a schedule 1 offence has been committed in respect of [him]/[her]
- (c) [he]/[she] has, or is likely to have, a close connection with a person who has committed a schedule 1 offence
- (d) [he]/[she] is, or is likely to become, a member of the same household as a child in respect of whom a schedule 1 offence has been committed
- (e) [he]/[she] is being, or is likely to be, exposed to persons whose conduct is (or has been) such that it is likely that: (i) [he]/[she] will be abused or harmed, or (ii) [his]/[her] health, safety or development will be seriously adversely affected
- (f) [he]/[she] has, or is likely to have, a close connection with a person who has carried out domestic abuse
- (g) [he]/[she] has, or is likely to have, a close connection with a person who has committed an offence under Part 1, 4 or 5 of the Sexual Offences (Scotland) Act 2009
- (h) [he]/[she] is being provided with accommodation by a local authority under section 25 of the 1995 Act and special measures are needed to support the child
- (i) a permanence order is in force in respect of [him]/[her] and special measures are needed to support [him]/[her]
- (j) [he]/[she] has committed an offence
- (k) [he]/[she] has misused alcohol
- (I) [he]/[she] has misused a drug (whether or not a controlled drug)
- (m) [his]/[her] conduct has had, or is likely to have, a serious adverse effect on the health, safety or development of [him]/[her] or another person
- (n) [he]/[she] is beyond the control of a relevant person
- (o) [he]/[she] has failed without reasonable excuse to attend regularly at school
- (p) [he]/[she]:(i) is being, or is likely to be, subjected to physical, emotional or other pressure to enter into a civil partnership, or (ii) is, or is likely to become, a member of the same household as such a child
- (q) [he]/[she]:(i) has been, is being or is likely to be forced into a marriage (that expression being construed in accordance with section 1 of the Forced Marriage etc. (Protection and Jurisdiction) (Scotland) Act) or, (ii) is, or is likely to become, a member of the same household as such a child

Scottish Children's Reporter Administration Ochil House Springkerse Business Park Stirling FK7 TXE Tel: 0300 200 1555

communications@scra.gsi.gov.uk